



(Incorporated in the Cayman Islands with limited liability) Stock Code : 1381



2021 INTERIM REPORT



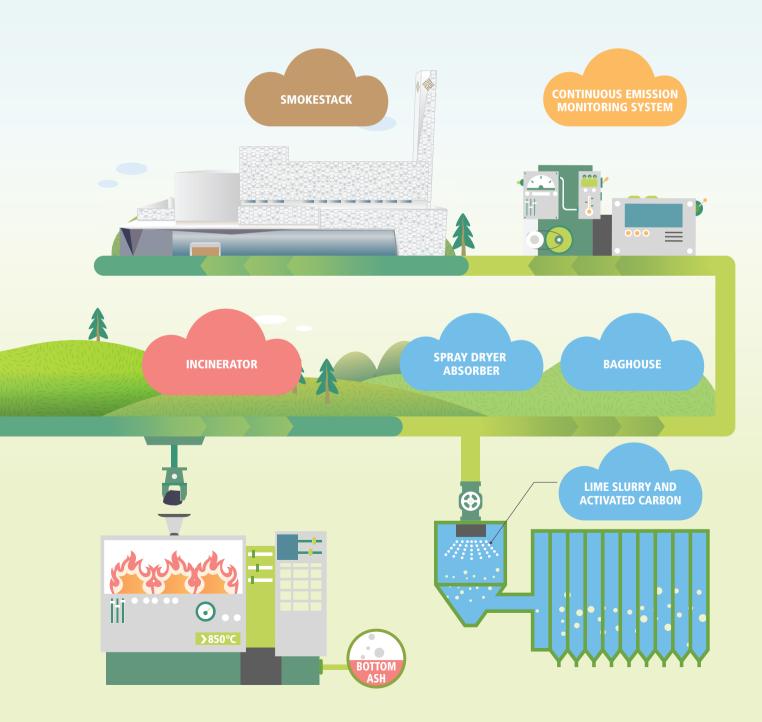




# **CONTENTS**

- 2 Financial Highlights
- 3 Projects Overview
- 6 Corporate Milestones
- 7 Chairlady's Statement
- 12 Management Discussion and Analysis
- 27 Corporate Governance
- 31 Report on Review of Interim Financial Information
- 32 Interim Condensed Consolidated Statement of Profit or Loss
- 33 Interim Condensed Consolidated Statement of Comprehensive Income


- 34 Interim Condensed Consolidated Balance Sheet
- 36 Interim Condensed Consolidated Statement of Changes in Equity
- 38 Interim Condensed Consolidated Statement of Cash Flows
- 40 Notes to the Condensed Consolidated Interim Financial Information
- 68 Other Information
- 74 Corporate Information
- 76 Glossary



# **FINANCIAL HIGHLIGHTS**


#### Revenue

(for the six months ended 30 June) HK\$'000



Profit attributable to equity holders of the Company (for the six months ended 30 June) HK\$'000

**7** 36.4%



Total assets HK\$'000 7 15.7% 22,009,661 19,021,835 19,021,835 20,009,661 19,021,835 20,009,661 19,021,835 20,009,661 19,021,835 20,009,661 19,021,835 20,009,661 19,021,835 20,009,661 19,021,835 20,009,661 19,021,835 20,009,661 20,000,661 20,0

## CONSOLIDATED STATEMENT OF PROFIT OR LOSS HIGHLIGHTS, DIVIDEND AND CASH GENERATED FROM OPERATING PROJECTS

	For the six months ended 30 June			
	2021	2020	Change	
Revenue (HK\$'000)	2,695,248	2,005,738	+34.4%	
Included: Revenue from				
power sales and waste				
treatment (HK\$'000)	1,357,999	941,174	+44.3%	
Gross profit (HK\$'000)	968,978	678,283	+42.9%	
EBITDA (HK\$'000)*	1,202,079	877,435	+37.0%	
Profit for the period				
(HK\$'000)	619,670	452,407	+37.0%	
Profit attributable to equity				
holders of the Company				
(HK\$'000)	616,091	451,688	+36.4%	
Basic earnings per share (HK				
cents)	25.4	18.6	+36.6%	
Interim dividend per share				
(HK cents)	5.0	3.7	+35.1%	
Cash generated from				
operating projects				
(HK\$'000)*	660,053	518,468	+27.3%	

\* Non-HKFRS measures

and a second construction of the Construction of the construction of the Construction of the Construction of the

## **CONSOLIDATED BALANCE SHEET HIGHLIGHTS**

	As at 30 June 2021	As at 31 December 2020	Change
Total assets (HK\$'000)	22,009,661	19,021,835	+15.7%
Total liabilities (HK\$'000)	13,951,674	11,602,414	+20.2%
Included: Total bank			
borrowings (HK\$'000)	11,276,311	9,180,284	+22.8%
Equity attributable to equity			
holders of the Company			
(HK\$'000)	7,726,171	7,134,606	+8.3%
Total liabilities / total assets	63.4%	61.0%	+2.4pts



PROJECTS OVERVIEW







		_	Location	Daily MSW processing capacity	Installed power generation capacity	Waste treatment fee	Status
		Eco-Tech I WTE plant	Dongguan	1,800 tonnes	36MW	RMB110/tonne	In operation
	2	Eco-Tech II WTE plant	Dongguan	1,500 tonnes	50MW	RMB110/tonne	In operation
	3	Kewei WTE plant	Dongguan	1,800 tonnes	30MW	RMB110/tonne	In operation
	4	China Scivest I WTE plant	Dongguan	1,800 tonnes	42MW	RMB110/tonne	In operation
	5	China Scivest II WTE plant	Dongguan	1,200 tonnes	36MW	RMB110/tonne	In operation
	6	Machong WTE plant	Dongguan	2,250 tonnes	80MW	RMB110/tonne	In operation
	7	Zhanjiang WTE plant	Zhanjiang	1,500 tonnes	30MW	RMB81.8/tonne	In operation
ß	8	Qingyuan WTE plant	Qingyuan	Phase 1: 1,500 tonnes Phase 2: 1,000 tonnes	50MW	RMB88/tonne	In operation
gdor	9	Zhongshan I WTE plant	Zhongshan	1,040 tonnes	24MW	RMB93.61/tonne	In operation
Guangdong	10	Zhongshan II WTE plant	Zhongshan	2,250 tonnes	70MW	RMB93.61/tonne	Under construction
Ū	11	Lufeng WTE plant	Lufeng	Phase 1: 1,200 tonnes Phase 2: 400 tonnes	Phase 1: 30MW Phase 2: 12MW	RMB91.5/tonne	Phase 1: In operation Phase 2: Planning
	12	Xinyi WTE plant	Xinyi	950 tonnes	24MW	RMB79/tonne	In operation
	13	Xuwen WTE plant	Xuwen	Phase 1: 500 tonnes Phase 2: 250 tonnes	Phase 1: 12MW Phase 2: 6MW	RMB80.5/tonne	In operation
	14	Dianbai WTE plant	Maoming	Phase 1: 1,500 tonnes Phase 2: 750 tonnes	Phase 1: 25MW Phase 2: 25MW	RMB89.5/tonne	Phase 1: In operation Phase 2: Planning
	15	Shaoguan WTE plant	Shaoguan	Phase 1: 700 tonnes Phase 2: 350 tonnes	24MW	RMB88.88/tonne	Phase 1: In operation Phase 2: Planning
	16	Huizhou WTE plant	Huizhou	1,000 tonnes	Planning	RMB110/tonne	Planning
xi	17	Laibin WTE plant	Laibin	Phase 1: 1,000 tonnes Phase 2: 500 tonnes	Phase 1: 24MW Phase 2: Planning	RMB95/tonne	Phase 1: In operation Phase 2: Planning
Guangxi	18	Beiliu WTE plant	Beiliu	Phase 1: 700 tonnes Phase 2: 350 tonnes	24MW	RMB83/tonne (Calculated on weighted average basis)	In operation
Guizhou	19	Xingyi WTE plant	Xingyi	Phase 1: 700 tonnes Phase 2: 500 tonnes	Phase 1: 12MW Phase 2: 12MW	RMB80/tonne	In operation
Guiz	20	Qiandongnan Prefecture South Area WTE plant	Liping	Phase 1: 700 tonnes Phase 2: 350 tonnes	15MW	RMB66.8/tonne	Under construction
Shandong	21	Zaozhuang WTE plant	Zaozhuang	Phase 1: 1,000 tonnes Phase 2: 800 tonnes	Phase 1: 15MW Phase 2: 15MW	RMB49/tonne (Under negotiation)	In operation
Shan	22	Shen County WTE plant	Shen County, Liaocheng	Phase 1: 700 tonnes Phase 2: 500 tonnes	15MW	RMB70/tonne	Planning
Shanghai	23	Baoshan WTE plant	Shanghai	3,800 tonnes	126MW	Under negotiation	Under construction
Jiangsu	24	Jingjiang WTE plant	Jingjiang	Phase 1: 800 tonnes Phase 2: 400 tonnes	Phase 1: 15MW Phase 2: 7.5MW	RMB67.8/tonne	Under construction
	25	Taizhou WTE plant	Taizhou	850 tonnes	18MW	RMB79.9/tonne	Planning
Sichuan	26	Jianyang WTE plant	Jianyang	Phase 1: 1,500 tonnes Phase 2: 1,500 tonnes	Phase 1: 18MW Phase 2: 18MW	RMB65.95/tonne	Phase 1: In operation Phase 2: Planning

#### **PROJECTS OVERVIEW**

σ

5

			Location	Daily MSW processing capacity	Installed power generation capacity	Waste treatment fee	Status
Yunnan	27	Ruili WTE plant	Ruili	Phase 1: 600 tonnes Phase 2: 400 tonnes	Phase 1: 15MW Phase 2: Planning	RMB75/tonne	Phase 1: In operation Phase 2: Planning
Yun	28	Xiangyun WTE plant	Xiangyun	1,000 tonnes	18MW	RMB56.8/tonne	Under construction
Hebei	29	Mancheng WTE plant	Mancheng	Phase 1: 500 tonnes Phase 2: 500 tonnes	24MW	RMB76.8/tonne	In operation
Не	30	Yi County WTE plant	Yi County	800 tonnes	18MW	RMB75.5/tonne	Planning
Shanxi	31	Linfen WTE plant	Linfen	Phase 1: 800 tonnes Phase 2: 400 tonnes	Phase 1: 15MW Phase 2: 15MW	RMB72.6/tonne	Under construction
Shi	32	Hunyuan WTE plant	Hunyuan	Phase 1: 500 tonnes Phase 2: 500 tonnes	Phase 1: 9MW Phase 2: 9MW	RMB57.5/tonne	Planning
Liaoning	33	Yingkou WTE plant	Yingkou	Phase 1: 1,500 tonnes Phase 2: 750 tonnes	Phase 1: 30MW Phase 2: 15MW	RMB66/tonne	Phase 1: In operation Phase 2: Planning
Hunan	34	Changning WTE plant	Changning	Phase 1: 600 tonnes Phase 2: 400 tonnes	Phase 1: 15MW Phase 2: Planning	RMB61.8/tonne	Planning
Jiangxi	35	Xinfeng WTE plant	Xinfeng	Phase 1: 400 tonnes Phase 2: 400 tonnes	15MW	RMB70/tonne	In operation



•



.

# **CORPORATE MILESTONES**

## <sup>°</sup> Q1 2021

- Awarded the concession right in relation to Changning WTE project
- Awarded the concession right in relation to Huizhou WTE project
- Sichuan Jiajieyuan was awarded the MSW transportation contract in Xinyi City, Guangdong Province

## <sup>°</sup> Q2 2021

- Phase 1 of Yingkou WTE plant commenced trial operation
- Phase 1 of Ruili WTE plant commenced trial operation
- Mancheng WTE plant commenced trial operation
- Machong WTE plant commenced trial operation
- Qingyuan WTE plant commenced trial operation



• Awarded the concession right in relation to Yi County WTE project

Ind

. . . . . . .

INTERIM REPORT 2021 CANVEST ENVIRONMENTAL PROTECTION GROUP COMPANY LIMITED 7

# CHAIRLADY'S < STATEMENT

**CHAIRLADY'S STATEMENT** 

Whilst striving for its business expansion, the Group will also enhance its ESG standards and take ESG practices into consideration as a key indicator for future performance assessment, so as to realize the overall development of business, social and environmental values.



#### TO ALL HONORABLE SHAREHOLDERS,

On behalf of Canvest Environmental Protection Group Company Limited, I am pleased to report the satisfactory results of the Group for the six months ended 30 June 2021 (the "Period").

The 14th Five-Year Plan in 2021 has dedicated a new chapter and continues to recognise the importance of environmental protection proposed by the country under the 13th Five-Year Plan. In March 2021, China incorporated climate change mitigation into the 14th Five-Year Plan, and therefore crafted the 2030 "Carbon Peaking" Action Plan, with its proactive commitments to achieving the targets set under the 2060 "Carbon Neutrality". While controlling the growth of total energy consumption and improving the dual control system for energy consumption, the Chinese government specifically focuses on controlling fossil energy consumption alongside its continued support to green industries. Furthermore, new objectives are set for the clean energy development with the emphasis on resource conservation and environmental protection. With the industry structure adjusted and optimized, the government vigorously pushes forward the development of new and renewable energy, leads the industries forward in promoting clean, low-carbon, safe and efficient use of energy, and deepens the low-carbon transformation in the industry, construction, transportation, and other sectors.

As one of leading companies in the environmental and renewable energy industry, the Group commits to advancing the sustainable development of WTE industry while prioritizing environmental protection issues. In pursuit of the refined and high-standard operational management that aims to build quality projects, the Group remains committed to developing WTE, and providing smart city hygiene management and related businesses.

In maintaining close collaboration with various strategic partners during the Period, the Group expanded collaborative resources for various projects, and extended its business vertically and horizontally, including extending the upstream and downstream of the industry chain, increasing the proportion of light asset business, and exploring the potence of carbon asset income. These actions enabled the Group to fully grasp the opportunities from the market development in the midst of its stable and positive business growth.

#### FINANCIAL PERFORMANCE

In the first half of 2021, the Group's revenue was HK\$2,695.2 million, and the profit attributable to equity holders of the Company increased by 36.4% year-on-year to HK\$616.1 million. The increase was mainly attributable to revenue from power sales and waste treatment fee which were brought by the increase in operating capacity, as well as revenue from project construction services from new projects.

After taking into consideration of the Group's development plan and investment returns to our Shareholders, the Board has proposed the declaration of an interim dividend of HK5.0 cents per ordinary share for the six months ended 30 June 2021 (corresponding period in 2020: HK3.7 cents).

#### **BUSINESS REVIEW**

With the pandemic conditions in China stabilizing and remaining under control in the first half of 2021, as well as due to the diligence and relentless efforts of our employees as a whole, the Group managed to complete and commence production of new projects as scheduled, thereby resulting in a solid and strong operating cash inflow. Gross profit increased by 42.9%, as project efficiency and operational capacity continued their improvement and optimization.

As at the date of this interim report, the Group had 35 WTE projects with total daily MSW processing capacity of 51,940 tonnes, of which 23 projects were put into operation, and the remaining 12 projects were under construction or were planning according to schedule. During the Period, the Group was awarded the concession rights in relation to the Changning WTE project and the Huizhou WTE project. Subsequently, the Group was awarded the concession right in relation to the Yi County WTE project, further expanding its market share and deepening its nationwide strategic deployment.

Apart from new projects, the Group also maintained close cooperation with various strategic partnership to further strengthen the Group's competitiveness and market leadership. In addition to the joint development of the Baoshan WTE plant in the Yangtze River Delta region with SIHL, on 10 June 2021, the Group acquired a 30% equity interest in Sichuan SIIC Environmental Investment Development ("Sichuan SIIC") to capture the development opportunities arising from the solid waste treatment market in Sichuan Province and to acquire other solid waste treatment companies in the future, which further demonstrates the strong strategic partnership between the Group and SIHL.

In addition, the Group steadily pressed forward with its strategic transformation by strategically developing its light asset business, including environmental hygiene and related services. Simultaneously by leveraging on its leading market position in the WTE and environmental hygiene services, the Group continued to develop integrated smart city management services, further broadening its business scope.

The Group committed to striving for and contributing to the improvement in its environmental, social and economic aspects under its sustainable operation policy. The Group remained a staunch supporter for the United Nations Sustainable Development Goals (SDGs) by taking practical actions to incorporate these goals into our business strategy. To foster a good corporate image, the Group encouraged our employees to support and participate in community and charity activities.

In the first half of 2021, the Group innocuously treated 4,624,000 tonnes of waste, generated 1,794,152,000 kWh of green energy, offset carbon dioxide equivalent emissions by 2,608,000 tonnes<sup>(1)</sup> and saved 466,000 tonnes of standard coal.

#### CHAIRLADY'S STATEMENT

The Group has been recognized for its commitments to promoting sustainable development and investor communications. Besides being listed in the 2021 Top 50 Environmental Protection Enterprises in China, the Group was ranked among the top "Honoured Companies" in the power sector of the "2021 All-Asia Executive Team" small and mid-cap company ranking complied by the international authoritative financial magazine Institutional Investor. At the ESG Achievement Awards 2020 organized by the Institute of ESG & Benchmark, the Group was also amended the "Special ESG Awards — The Outstanding ESG Performer of the Year (Platinum)" and "The Outstanding ESG Company — Criteria Set by Fund Managers (Platinum)". These awards fully endorse the Group's outstanding performance in both corporate management and environmental, social and governance (ESG), representing great encouragement and inspiration to the Company, its management team and employees.

#### **OUTLOOK**

The Chinese government attaches great importance to the concept of "Carbon Neutrality and Carbon Peaking". President Xi Jinping has announced that China will adopt more vigorous policies and measures to peak carbon dioxide emissions by 2030, strive to achieve carbon neutrality by 2060, and vigorously promote new energy and green industries. As a leading integrated environmental protection and sanitation solution provider adhering to high operating and environmental standards, the Group welcomes relevant environmental policies formulated by the pragmatic and determined government, which facilitates the healthy and long-term development of the environmental industry.

The Central Government published the "14th Five-Year Plan for the Development of Municipal Solid Waste Sorting and Treatment Facilities" in May 2021, and proposed specific targets of national municipal solid waste incineration capacity by the end of 2025. It is estimated that during the 14th Five-Year Plan, the newly added waste incineration capacity will exceed 200,000 tonnes, and the proportion of municipal solid waste incineration capacity will be increased by approximately 15%, as the market will gradually embrace an era of refined management and operation. The Group will closely follow the national policies and work closely with local governments to advance the development of WTE industry.

Major economies have been slowly getting out of the difficulties arising from COVID-19 epidemic with their orderly recovery. The Group will continue to focus on developing high quality projects and high standard operations as well as utilize the synergistic effects created by strategic partnership to capture market opportunities and achieve steady growth.

Besides continuing to accelerate its innovative transformation, the Group will expand a wide range of integrated smart city management services to drive the development of its light asset business. Our internal research and development team expects to apply technology in urban management, such as smart parking management business, and our ultimate goal is to expand our digital technology business to the integrated city management services. Furthermore, with the national carbon emission trading market launched, the Group will proactively explore carbon emission trading to generate potential income from carbon assets.

#### **CHAIRLADY'S STATEMENT**

Whilst striving for its business expansion, the Group will also enhance its ESG standards and take ESG practices into consideration as a key indicator for future performance assessment, so as to realize the overall development of business, social and environmental values. The Group will continue to promote sustainable development and implement relevant strategies through the Strategy and Sustainability Implementation Taskforce. In the future, we will further strengthen our active communications with different stakeholders on all fronts, and facilitate the formulation of appropriate development strategies by taking into consideration their various opinions.

On behalf of the Board, I hereby express our sincere gratitude to our Shareholders, business partners and stakeholders for their continued and unfailing support, and to our staff members for their dedication and hard work. Canvest is committed to its corporate philosophy to "unite as one, work meticulously and strive for excellence" to achieve sustainable growth and bring greater values for all of our stakeholders.



**Lee Wing Yee Loretta** *Chairlady* 

Hong Kong, 24 August 2021

Note:

(1) The Group has adopted the methodology as stated in Clean Development Mechanism of the United Nations Framework Convention on Climate Change (UNFCCC) to calculate and offset greenhouse gas emissions from operating projects. The greenhouse gas emission calculation methodologies account for the carbon dioxide equivalent emitted from fossil fuels used for electricity generation and emissions from the combustion of MSW, and methane released from the wastewater treatment process.

ROTECTION GROUP COMPANY LIMITED INTERIM REPORT 2021

12

#### MANAGEMENT DISCUSSION AND ANALYSIS

During the first half of 2021, China started to implement the 14th Five-Year Plan, which also represents a new excursion into a modern socialist country following the previous five-year plan. Despite the inevitable impact on the global economy brought by the ongoing novel coronavirus (COVID-19) pandemic across the world, the PRC government has taken the most comprehensive, stringent and thorough measures to prevent and control the pandemic with the best interest of its people at the center, which successfully led to significant achievements in pandemic prevention and control, and further enabled the PRC to continue with its economic expansion and stable recovery. As a result, the gradually improving market conditions have been stably strengthened.

While the economic growth resumed and continued on with the economic structure being adjusted and optimized, the PRC government announced its plan to strengthen the Intended Nationally Determined Contributions (INDC) by adopting stronger policies and initiatives, so as to strive for its commitments to the carbon dioxide emission peaking by 2030, as well as carbon neutrality by 2060. These commitments will be made by concrete actions, including incorporation of the concepts of "carbon peaking" and "carbon neutrality" into the overall strategic development of ecological civilization, as well as the announcement of "Administrative Measures for Carbon Emissions Trading (Trial)", which is aimed to facilitate carbon emissions trading through the national carbon emissions trading system. Following the official launch of the national carbon emission trading market in July 2021, the PRC government has demonstrated its resolution to encourage enterprises to adopt and advance the low-carbon transformation strategy driven by green and environmental protection. The Group believed that the foregoing measures will be conducive to the long-term development of WTE and related environmental industries.

Meanwhile, the PRC government has issued specific policies on WTE and related industries, including the "Notice of the Ministry of Finance on the Collection of Land Idling Fees and Urban Waste Disposal Fees by the Taxation Department" (財政部關於土地閒置費城鎮垃圾處理費劃轉税務部門徵收的通知) in May 2021, the "Administrative Measures for Special Investments in Pollution Control, Energy Conservation, and Carbon Reduction within the Central Budget" (污染治理和節能減碳中央預算內投資專項管理辦法) circulated by the National Development and Reform Commission ("NDRC"), as well as the "2021 Implementation Plan to the Construction of the Biomass Power Generation Projects" (2021年生物質發電項目建設工作方案) was jointly published by the NDRC, Ministry of Finance and National Energy Administration of the PRC. The Group expected that the foregoing policies would further promote the development progress of the industry, which would therefore lay a solid foundation for the Group's high-quality and sustainable development in the future.

To minimize adverse impacts in this challenging environment, the Group has optimized its production safety plan, construction safety plan and risk response plan in response to the pandemic conditions, and maintained closer communications with all project companies and local governments. In addition, project companies were provided with guidance and supervision over the implementation of safety measures, as well as centralized procurement and distribution of protective gears and disinfectants. Furthermore, we timely cooperated with the government on the pandemic responses and related waste disposal.

During the period under review and up to the date of this interim report, the COVID-19 outbreak did not have any significant impact on our business, with no cases of infection identified among all staff and construction teams. A number of projects were completed and commenced production, with our operating projects continuing with good performances, while other related businesses proceeded orderly. The Group will closely monitor and assess the pandemic impacts, with more proactive measures to be taken in due course, if applicable. As at the date of this interim report, the Group is not aware of any material adverse impact on the financial statements as a result of the pandemic.

Leveraging our market leadership in WTE plants and environmental hygiene and related services, the Group will continue to expand into other integrated smart city management services.

In addition, the Group continued to fulfill its social responsibility by launching the Cloud Visit Services during the pandemic, through which the public can online visit our WTE plants. Besides being listed in the 2021 Top 50 Environmental Protection Enterprises in China, the Group was ranked among the top "Honoured Companies" in the power sector of the "2021 All-Asia Executive Team" small and mid-cap company ranking complied by the international authoritative financial magazine Institutional Investor. At the ESG Achievement Awards 2020 organized by the Institute of ESG & Benchmark, the Group was also awarded the "Special ESG Awards — The Outstanding ESG Performer of the Year (Platinum)" and "The Outstanding ESG Company — Criteria Set by Fund Managers (Platinum)". These awards fully represent our grim determination and commitment to the environmental, social and governance.

#### **OVERALL PERFORMANCE**

For the six months ended 30 June 2021, the Group's revenue was HK\$2,695.2 million (corresponding period in 2020: HK\$2,005.7 million). Revenue from power sales and waste treatment was HK\$1,358.0 million (corresponding period in 2020: HK\$941.2 million). The operating profit was HK\$880.5 million (corresponding period in 2020: HK\$629.1 million). Profit attributable to equity holders of the Company was HK\$616.1 million (corresponding period in 2020: HK\$451.7 million), representing an increase of 36.4%. Basic earnings per share was HK25.4 cents (corresponding period in 2020: HK18.6 cents).

During the period under review, the Group's implementation of innocuous treatment of waste volume amounted to 4,624,000 tonnes (including non-hazardous medical waste of 5,500 tonnes and smuggled frozen meat of 18,100 tonnes). The Group generated 1,794,152,000 kWh from green energy, saved 466,000 tonnes of standard coal and offset 2,608,000 tonnes of carbon dioxide equivalent emissions.

## I. WASTE-TO-ENERGY BUSINESS

#### Projects and Processing Capacity

As at 30 June 2021, there are 34 operating, secured and announced projects in our portfolio and the daily MSW processing capacity reached 51,140 tonnes. The operating daily MSW processing capacity of 23 projects reached 30,940 tonnes.

As at the date of this interim report, there are 35 operating, secured and announced projects in our portfolio and the daily MSW processing capacity reached 51,940 tonnes.

The following table sets forth the breakdown of the daily MSW processing capacity by regions as at the date of this interim report.

	Number of musicate	Daily MSW processing capacity
	Number of projects	(tonnes)
Southern China Region	20	30,040
Western China Region	3	5,000
Eastern China Region	5	8,850
Northern China and Northeast China Region	5	6,250
Central China Region	2	1,800
Total	35	51,940

The following table sets forth the operational details of our subsidiaries by regions for the period under review.

		Six months en	ded 30 June
		2021	2020
	Guangdong Province		
	Processed MSW <i>(tonnes)</i>	3,293,829	2,470,836
	Power generated (MWh)	1,329,618	993,364
	Power sold (MWh)	1,166,898	872,214
	Guangxi Zhuang Autonomous Region		
Southern China	Processed MSW (tonnes)	421,121	454,483
Region	Power generated (MWh)	162,909	142,673
negion	Power sold <i>(MWh)</i>	143,526	125,178
	Guizhou Province		
	Processed MSW (tonnes)	227,420	216,437
	Power generated (MWh)	80,400	77,200
	Power sold (MWh)	67,174	64,771
Western	Processed MSW (tonnes)	26,207	_
China	Power generated (MWh)	3,039	_
Region	Power sold <i>(MWh)</i>	2,674	
Eastern	Processed MSW (tonnes)	355,709	—
China	Power generated (MWh)	119,860	_
Region	Power sold <i>(MWh)</i>	105,257	
Northern China	Processed MSW (tonnes)	136,803	_
and Northeast	Power generated (MWh)	34,675	_
China Region	Power sold <i>(MWh)</i>	29,452	
Central	Processed MSW (tonnes)	162,832	154,920
China	Power generated (MWh)	63,651	58,814
Region	Power sold <i>(MWh)</i>	55,632	51,409
	Processed MSW (tonnes)	4,623,921	3,296,676
Total	Power generated (MWh)	1,794,152	1,272,051
	Power sold (MWh)	1,570,613	1,113,572

Note: The difference between the power generated and the power sold is attributable to various factors, including but not limited to internal power usage and transmission losses.

#### Southern China Region

#### Guangdong Province

Eco-Tech I & II WTE plants, Kewei WTE plant, China Scivest I & II WTE plants, Zhanjiang WTE plant, Zhongshan I WTE plant, phase 1 of Lufeng WTE plant, phase 1 of Dianbai WTE plant, Xinyi WTE plant, phase 1 of Shaoguan WTE plant and Xuwen WTE plant continued to provide contributions during the period under review.

Qingyuan WTE plant and Machong WTE plant commenced trial operation in the first half of 2021.

In February 2021, the Group was conditionally awarded the WTE plant project located in Huizhou City, Guangdong Province. The total daily MSW processing capacity of this WTE plant shall be 1,000 tonnes. The project is currently in the planning stage. Please refer to the announcement of the Company dated 25 February 2021 for further details.

In March 2021, the Group entered into an agreement with the Bureau of Housing, Urban and Rural Construction of Zhongshan City in relation to the concession right of Zhongshan II WTE plant located in Zhongshan City, Guangdong Province. Pursuant to the agreement, the total daily MSW processing capacity of Zhongshan II WTE Plant shall be 2,250 tonnes and the concession period shall be 22 years (including the construction period). Zhongshan II WTE plant is currently under construction. Please refer to the announcement of the Company dated 30 March 2021 for further details.

#### Guizhou Province and Guangxi Zhuang Autonomous Region

Xingyi WTE plant, Laibin WTE plant and Beiliu WTE plant continued to provide contributions during the period under review. Liping WTE plant is under construction.

#### Western China Region

#### Sichuan Province

Phase 1 of Jianyang WTE plant is under trial operation during the period under review.

#### Yunnan Province

Phase 1 of Ruili WTE plant commenced trial operation during the period under review. Xiangyun WTE plant is under construction.

#### Eastern China Region

#### Shandong Province

Zaozhuang WTE plant continued to provide contributions during the period under review. Shen County WTE plant is in the planning stage.

#### Shanghai and Jiangsu Province

Baoshan WTE plant and phase 1 of Jingjiang WTE plant are under construction. Taizhou WTE plant is currently under planning.

#### Northern China and Northeast China Region

Mancheng WTE plant and phase 1 of Yingkou WTE plant commenced trial operation in the first half of 2021. Linfen WTE plant is under construction. Hunyuan WTE plant is currently under planning.

In July 2021, the Group has entered into an agreement in relation to the WTE plant PPP project located in Yi County, Hebei Province with the Bureau of Housing and Urban-Rural Development in Yi County, Baoding City. The total daily MSW processing capacity of this WTE plant shall be 800 tonnes and is under planning.

#### Central China Region

*Jiangxi Province* Xinfeng WTE plant continued to provide contributions during the period under review.

#### Hunan Province

In February 2021, the Group entered into an agreement in relation to the WTE plant project located in Changning City, Hunan Province with Urban Management and Law Enforcement Bureau of Changning City. The total daily MSW processing capacity of this WTE plant shall be 1,000 tonnes. Changning WTE Plant shall be constructed in two phases, of which the processing capacity of phase 1 shall be 600 tonnes and phase 2 shall be 400 tonnes. This project is currently under planning. Please refer to the announcement of the Company dated 25 February 2021 for further details.

#### **II. ENVIRONMENTAL HYGIENE AND RELATED SERVICES**

For the six months ended 30 June 2021, Dongguan Xindongyue processed 34,715 tonnes of solidified fly ash and continued to provide contributions to the Group.

Zhongzhou Environmental, which is principally engaged in the treatment of bottom ash created from the incineration of waste in the PRC, continued to provide contributions to the Group.

Sichuan Jiajieyuan, a renowned environmental hygiene and related services player in the PRC, continued to provide stable contributions during the period. In January 2021, Sichuan Jiajieyuan was awarded the MSW transportation contract in Xinyi City, Guangdong Province. Laibin project commenced to provide contributions to the Group and Xinyi project commenced trial operation during the period under review.

Johnson, a leading environmental hygiene service provider providing a wide range of environmental services in Hong Kong, continued to provide contributions to the Group during the period under review.

### III. MANAGEMENT AND OPERATIONS OF INTEGRATED SMART CITY MANAGEMENT SERVICES BUSINESS

Leveraging on our market leading position in the WTE and environmental hygiene and services industry, the Group continued to develop its integrated smart city management services, such as smart car parking solutions.

During the period under review, the Group provided smart car parking solutions for over 14,000 parking spaces, covering Guangdong Province, Hebei Province and Anhui Province.

## ANALYSIS OF FINANCIAL RESULTS

#### Revenue

18

During the period under review, the Group's revenue reached HK\$2,695.2 million, as compared with the revenue amounted to HK\$2,005.7 million in the corresponding period in 2020. Among that, revenue from power sales and waste treatment fees for the period under review reached HK\$1,358.0 million, representing an increase of 44.3% from the corresponding period in 2020.

The following table sets forth the breakdown of revenue for the six months ended 30 June 2021 and 2020:

	Six months ended 30 June			
	2021		2020	
	HK\$'000	%	HK\$'000	%
Revenue from power sales	956,133	35.5%	673,143	33.6%
Revenue from waste treatment fees	401,866	14.9%	268,031	13.4%
Revenue from project construction				
services	1,210,827	44.9%	962,350	48.0%
Finance income from service				
concession arrangements	57,861	2.2%	46,908	2.3%
Environmental hygiene and other				
services income	68,561	2.5%	55,306	2.7%
Total	2,695,248	100.0%	2,005,738	100.0%

The following table sets forth the breakdown of the Group's revenue by region for the six months ended 30 June 2021 and 2020:

	Six months ended 30 June				
	2021		2020	)	
	HK\$'000	%	HK\$'000	%	
Southern China Region	1,906,875	70.7%	1,492,004	74.4%	
Central China Region	48,088	1.8%	41,580	2.1%	
Western China Region	215,896	8.0%	122,316	6.1%	
Northern China and Northeast China					
Region	212,506	7.9%	180,405	9.0%	
Eastern China Region	311,883	11.6%	169,433	8.4%	
Total	2,695,248	100.0%	2,005,738	100.0%	

#### Cost of Sales

Cost of sales primarily consists of maintenance cost, depreciation and amortisation, employee and related benefit expenses, environmental protection expenses and construction cost.

During the period under review, cost of sales increased by 30.0% from HK\$1,327.5 million in 2020 to HK\$1,726.3 million in 2021. The increase was mainly attributable to the operating costs of new WTE projects that have commenced operation and increase in construction cost for project construction services.

#### Gross Profit and Gross Profit Margin

During the period under review, gross profit of the Group amounted to HK\$969.0 million, representing an increase of 42.9% as compared to HK\$678.3 million in 2020. The increase in gross profit was mainly attributable to the improvement in the efficiency of the operating WTE projects and increase in processing capacity in operation.

The following table sets forth the breakdown of the Group's gross profit by nature for the six months ended 30 June 2021 and 2020:

	Six months ended 30 June				
	2021		2020	)	
	HK\$'000	%	HK\$'000	%	
Revenue from power sales and waste treatment operations	697,429	72.0%	459,286	67.7%	
Revenue from project construction services	199,205	20.6%	160,390	23.7%	
Finance income from service concession arrangements	57,861	5.9%	46,908	6.9%	
Environmental hygiene and other	-		,		
services income	14,483	1.5%	11,699	1.7%	
Total	968,978	100.0%	678,283	100.0%	

Gross profit margin of the Group increased from 33.8% in the corresponding period in 2020 to 36.0% in the current period of 2021. The increase was mainly due to the improvement in the efficiency of the operating WTE projects and the increase in the contribution from power sales and waste treatment operations whereby its gross profit margin is generally higher.

The following table sets forth the Group's gross profit margin by nature for the six months ended 30 June 2021 and 2020:

	Six months ended 30 June		
	2021	2020	
	Gross profit	Gross profit	
	margin	margin	
Revenue from power sales and waste treatment operations	51.4%	48.8%	
Revenue from project construction services	16.5%	16.7%	
Finance income from service concession arrangements	100.0%	100.0%	
Revenue from environmental hygiene and other services	21.1%	21.2%	
Gross profit margin of the Group	36.0%	33.8%	

#### General and Administrative Expenses

General and administrative expenses mainly comprise of employee and related benefit expenses for administrative personnel, promotion, entertainment and travelling expenses, depreciation and amortisation, security expenses, office expenses and others.

General and administrative expenses increased by 79.9% from HK\$121.2 million in the corresponding period in 2020 to HK\$218.0 million in the current period of 2021. It was mainly due to additional WTE projects under operation.

#### Other Income

Other income mainly consisted of VAT refund, amortisation of deferred government grants and others. Other income increased by 31.9% to HK\$112.6 million in the current period of 2021. The increase was mainly due to the revenue from the handling service for non-hazardous waste.

#### Other Gains/(Losses), Net

During the period under review, the Group recorded other net gains of HK\$16.8 million as compared to other net losses of HK\$13.4 million in the corresponding period in 2020. The increase was mainly due to increase in foreign exchange gain.

#### Interest Expense, Net

Net interest expense mainly consisted of interest expenses on borrowings from banks and net of interest income. Net interest expenses increased by 19.7% from HK\$143.4 million in the corresponding period in 2020 to HK\$171.7 million in the current period of 2021. The increase in interest expenses was due to the increase in borrowings.

#### Share of Net Profits of Associates and a Joint Venture

During the period under review, share of net profits of associates and a joint venture decreased by 29.7% from HK\$47.2 million in 2020 to HK\$33.2 million in 2021. It was mainly due to decrease in revenue from project construction from Jianyang Canvest as the construction was substantially completed in 2020.

#### Income Tax Expense

Income tax expense increased by 52.0% from HK\$80.4 million in the corresponding period in 2020 to HK\$122.2 million in the current period of 2021. It was mainly attributable to the increase in current enterprise income tax incurred by certain operating WTE plants as a result of transiting from full tax exemption in 2020 to half tax exemption in 2021 and increase in deferred income tax as a result of the increase in revenue from project construction services.

#### Profit Attributable to the Equity Holders of the Company

Profit attributable to the equity holders of the Company increased by 36.4% from HK\$451.7 million in the corresponding period in 2020 to HK\$616.1 million in 2021.

#### **Capital Structure**

The Shares of the Company were listed on the Hong Kong Stock Exchange on 29 December 2014. The capital structure of the Company is comprised of ordinary shares.

#### LIQUIDITY, FINANCIAL AND CAPITAL RESOURCES

#### Financial Resources

During the period under review, the Group generated HK\$660.0 million in cash from operating projects (corresponding period in 2020: HK\$518.5 million). Net cash used for the construction of various WTE plants under BOT arrangements amounted to HK\$2,234.6 million (corresponding period in 2020: HK\$1,184.5 million). As a result, the total net cash used in operating activities amounted to HK\$1,574.6 million during the period under review (corresponding period in 2020: HK\$666.0 million).

The Group generated cash flow through operating activities and loan facilities from banks. As at 30 June 2021, the total cash and cash equivalents of the Group were HK\$1,926.9 million (31 December 2020: HK\$1,769.6 million). The Group pursues a prudent approach to balance the risk level and costs of capital. The Group has adequate financial resources to meet the future funding requirements for project development.

#### Borrowings

The Group sensibly diversifies its funding sources to optimise its debt portfolio and lower the financing cost. As at 30 June 2021, the Group's bank borrowings were HK\$11,276.3 million (31 December 2020: HK\$9,180.3 million). Such bank borrowings were secured by the pledge of certain assets and corporate guarantees. The bank borrowings were denominated in Renminbi and Hong Kong dollars (31 December 2020: same) and all of them were at floating interest rates (31 December 2020: same).

On 6 July 2020, Kewei, together with the ultimate beneficial owner of Jianyang Lujiang Biochemical Co., Ltd. ("Jianyang Lujiang"), an independent third party, and his spouse, entered into a joint and several guarantee agreement with Zhongxin sub-branch of Dongguan Rural Commercial Bank Co., Ltd. ("DRC Bank"), pursuant to which each of Kewei, the ultimate beneficial owner of Jianyang Lujiang and his spouse, agreed to provide Jianyang Canvest (a joint venture with 50% equity held by the Group and 50% equity held by Jianyang Lujiang) a guarantee in the aggregate amount of not exceeding RMB700.0 million (equivalent to the total amount of the loan provided by DRC Bank to Jianyang Canvest for development and construction of Jianyang WTE plant). The term of the guarantee is from the effective date of the loan agreement to the end date of an additional three years. Please refer to the announcement of the Company dated 6 July 2020 for further details.

On 17 July 2020, the Company (as borrower) entered into a facility agreement (the "Facility Agreement I") with a financial institution pursuant to which a term loan facility in the aggregate amount of HK\$1,938.0 million (with incremental facilities of up to a further HK\$1,170.0 million) with a term of 36 months has been granted to the Company. As at 30 June 2021 and as at the date of this interim report, the proceeds of HK\$1,938.0 million and the incremental proceeds of HK\$598.0 million have been fully utilized for the repayment of loans and general working capital. Pursuant to the Facility Agreement I, it shall constitute a mandatory prepayment event (among others) if Ms. Lee Wing Yee Loretta, Mr. Lai Kin Man and Mr. Lai Chun Tung and any trust established by any of them (collectively, "the Controlling Shareholders") collectively cease directly or indirectly to (i) have the power to (a) cast, or control the casting of, more than 35% of the maximum number of votes that might be cast at a general meeting of the Company; (b) appoint or nominate a larger number of seats on the board of directors of the Company than any other person or group; or (c) exercise the management control of the Company; (ii) hold beneficially at least 35% of the issued share capital of the Company; or (iii) be collectively the single largest shareholder of the Company. Please refer to the announcement of the Company dated 17 July 2020 for further details.

On 23 November 2020, the Company (as borrower) entered into a facility agreement (the "Facility Agreement II") with a financial institution pursuant to which a term loan facility in the aggregate amount of HK\$390.0 million due to expire in July 2023 has been granted to the Company. As at 30 June 2021 and as at the date of this interim report, the proceeds of HK\$390.0 million have been drawn down and will use for the Group's capital expenditure and general working capital. Pursuant to the Facility Agreement II, it shall constitute a mandatory prepayment event (among others) if the Controlling Shareholders collectively (i) cease directly or indirectly to own more than 35% or above of the total shares of the Company; or (ii) cease to be the single largest shareholder of the Company or lose management control in the Company. Please refer to the announcement of the Company dated 23 November 2020 for further details.

On 5 August 2021, the Company (as borrower) entered into a facility agreement (the "Facility Agreement III") with a financial institution pursuant to which a term loan facility in the aggregate amount of HK\$150.0 million for a term of 36 months from the date of drawdown has been granted to the Company. As at the date of this interim report, the proceeds of HK\$150.0 million have not been utilised. Pursuant to the Facility Agreement III, it shall constitute a mandatory prepayment event (among others) if the Controlling Shareholders collectively (i) cease directly or indirectly to own more than 35% or above of the total shares of the Company; or (ii) cease to be the single largest shareholder of the Company or lose management control in the Company. Please refer to the announcement of the Company dated 5 August 2021 for further details.

Net asset of the Group was HK\$8,058.0 million (31 December 2020: HK\$7,419.4 million). The increase in net asset was mainly attributable to the profit generated during the period under review.

The following table sets forth the analysis of the Group's borrowings as at 30 June 2021 and 31 December 2020.

	As at	As at
	30 June	31 December
	2021	2020
	HK\$'000	HK\$'000
Portion of term loans due to repayment after one year		
— secured	10,354,005	8,357,650
Portion of term loans due for repayment within one year		
— secured	922,306	822,634
Total bank borrowings	11,276,311	9,180,284

The gearing ratio is the ratio of total liabilities divided by total assets. As at 30 June 2021, the gearing ratio was 63.4% (31 December 2020: 61.0%).

As at 30 June 2021, the Group had banking facilities in the amount of HK\$15,358.6 million, of which HK\$4,036.1 million remained unutilized. The banking facilities were denominated in Renminbi and Hong Kong dollars and were at floating interest rates.

#### Cost of Borrowings

For the six months ended 30 June 2021, the total cost of borrowings of the Group was HK\$178.5 million (corresponding period in 2020: HK\$148.1 million), representing an increase of HK\$30.4 million. The increase was due to the interest expenses in relation to the increase in borrowings. Effective interest rate ranged from 1.31% to 8.00% for the six months ended 30 June 2021 (corresponding period in 2020: 2.06% to 5.81%).

#### Foreign Exchange Risk

The major operating subsidiaries of the Group operate in the PRC with transactions mainly settled in Renminbi, being the functional currency of such subsidiaries. Moreover, bank deposits of the Group were denominated in Hong Kong dollars, Renminbi and US dollars while bank loans were denominated in Hong Kong dollars and Renminbi. Save as disclosed above, the Group did not have any material exposures to foreign exchange risk. The Group does not have any financial instrument for the purpose of hedging. The Group manages foreign currency risk by closely monitoring the proportion of its non-Renminbi borrowings and deposits.

#### Commitments

As at 30 June 2021, the Group's capital commitments in relation to construction cost for BOT, which were authorised but not contracted for, amounted to HK\$3,349.7 million (31 December 2020: HK\$2,848.8 million) and its capital commitment contracted for but not yet provided for in the interim condensed consolidated financial information in relation to construction cost for BOT amounted to HK\$4,164.6 million (31 December 2020: HK\$4,650.7 million) and capital commitments in relation to the purchase of properties amounted to HK\$225.0 million (31 December 2020: nil).

### SIGNIFICANT INVESTMENTS, MATERIAL ACQUISITION AND DISPOSAL OF SUBSIDIARIES, PLANS FOR SIGNIFICANT INVESTMENT OR ACQUISITION OF MATERIAL CAPITAL ASSETS IN THE FUTURE

To facilitate the Group's business expansion in Hong Kong, the Group entered into a sales and purchase agreement on 30 June 2021 with an independent third party in relation to the acquisition of the entire issued share capital and shareholder's loan of two companies for a total consideration of HK\$250.0 million with adjustments. The companies are investment holding companies, which in turn hold two commercial properties, rooftop and two carpark spaces in Hong Kong and it will be used as the business office of the Group in the future.

On 18 December 2020, Kewei entered into an equity transfer agreement with Guangdong Deji Environment Development Company Limited (廣東德濟環境發展有限公司), pursuant to which Kewei agreed to dispose of 59.5% equity interest in Canvest Guoye Environmental Investment (Guangdong) Company Limited (粵豐國業 環 保 投 資 (廣東)有限公司) ("Canvest Guoye") at a consideration of RMB30.2 million (including reimbursements) (equivalent to HK\$36.3 million). Canvest Guoye owns a concession right to construct a plant to process industrial waste at Jieyang Dananhai Petrochemical Industrial Park, Jieyang City, Guangdong Province. The Group no longer controlled the operation of Canvest Guoye since June 2021 but retained 25.5% equity interests in it after the completion of the disposal.

Save as disclosed herein, there was no significant investment, material acquisition and disposal of material subsidiaries by the Company for the six months ended 30 June 2021. Apart from those disclosed in this interim report, there were no other material investments or additions of capital assets authorised by the Board at the date of this interim report.

#### **CAPITAL EXPENDITURES**

For the six months ended 30 June 2021, capital expenditures of the Group mainly consisted of expenditures on equipment purchase and construction costs relating to service concession arrangements amounting to HK\$1,062.1 million (corresponding period in 2020: HK\$814.6 million). Capital expenditures were mainly funded by bank borrowings and funds generated from operating activities.

#### **CONTINGENT LIABILITIES**

The Group holds 49% equity interest in Dongguan Xindongyuan, which holds 30% equity interest in Dongguan Xindongqing. As at 30 June 2021, the Group provided a corporate guarantee of RMB32.3 million (equivalent to HK\$38.8 million) for bank loans of Dongguan Xindongqing (31 December 2020: RMB32.3 million (equivalent to HK\$38.4 million)).

The Group holds 40% equity interest in Zhongzhou Environmental. As at 30 June 2021, the Group provided a corporate guarantee of RMB90.0 million (equivalent to HK\$108.2 million) for bank loans of Zhongzhou Environmental (31 December 2020: RMB90.0 million (equivalent to HK\$106.9 million)).

Saved as disclosed above, the Group did not have any significant contingent liabilities as at 30 June 2021.

#### **PLEDGE OF ASSETS**

As at 30 June 2021, the Group pledged certain of its rights to collect revenue from power sales, waste handling and environmental hygiene services, property, plant and equipment, and intangible assets (31 December 2020: certain of its right to collect revenue from power sales and waste handling, property, plant and equipment and intangible assets) with an aggregate carrying amount of HK\$11,211.2 million (31 December 2020: HK\$10,232.1 million) to certain banks to secure certain credit facilities granted to the Group.

#### **CONNECTED TRANSACTION**

On 10 June 2021, the Group entered into the share purchase agreement with Shanghai Galaxy Digital Investment Co., Ltd. (上海星河數碼投資有限公司), a connected person of the Company, to acquire 30% equity interest in Sichuan SIIC Environmental Investment Development Co., Ltd (四川上實環境投資發展有限公司) ("Sichuan SIIC") at a consideration of approximately RMB12.8 million (equivalent to HK\$15.6 million) and a sale Ioan. It owns 85% of equity interest in Langzhong Mingcheng Domestic Waste Treatment Co., Ltd. (閬中市名城生活垃圾處理有限公司), which holds a BOT concession right project in Langzhong city, Sichuan Province. Please refer to the announcement of the Company dated 10 June 2021 for further details. As at 30 June 2021 and the date of this interim report, the transaction has not been completed.

#### CONTINUING CONNECTED TRANSACTIONS

On 12 July 2018, the Company entered into the leasing framework agreement ("Leasing Framework Agreement") with Yue Xing in relation to the leasing of its offices to the Company and/or its subsidiaries for use as offices or other purposes in the PRC for a term commencing from 13 July 2018 to 30 June 2021 (both days inclusive). This transaction is subject to the reporting, annual review and announcement requirements but are exempted from the independent Shareholders' approval pursuant to Chapter 14A of the Listing Rules. The annual cap for the transaction for the period from 13 July 2018 to 31 December 2018 is RMB3.5 million. The annual caps for the financial years ending 31 December 2019 and 2020 are RMB7.0 million and RMB7.0 million, respectively, and the annual cap for the period from 1 January 2021 to 30 June 2021 is RMB3.5 million. For the six months ended 30 June 2021, the rent paid by the Group to Yue Xing was HK\$3.8 million (corresponding period in 2020: HK\$3.6 million). Please refer to the announcement of the Company dated 12 July 2018 for further details.

As the business of the Group continues to develop, it is still necessary to continue to lease the offices in order to facilitate the Group's operations and continuing expansion. On 3 June 2021, the Company and Yue Xing entered into the Supplemental Leasing Framework Agreement ("Supplemental Leasing Framework Agreement") to renew and revise the annual caps in the Leasing Framework Agreement. The term of the Supplemental Leasing Framework Agreement is three years commencing from 1 July 2021 and will expire on 30 June 2024 (both days inclusive). This transaction is subject to the reporting, annual review and announcement requirements but are exempted from the independent Shareholders' approval pursuant to Chapter 14A of the Listing Rules. The annual caps for the transaction for the period from 1 July 2021 to 31 December 2021 is RMB5.0 million. The annual caps for the financial years ending 31 December 2022 and 2023 are RMB10.0 million and RMB10.0 million, respectively, and the annual cap for the period from 1 January 2024 to 30 June 2024 is RMB5.0 million. Please refer to the announcement of the Company dated 3 June 2021 for further details.

#### **HUMAN RESOURCES**

As at 30 June 2021, the Group employed a total of 3,798 employees, 74 of them were at management level. By geographical locations, it had 3,771 employees in the PRC and 27 employees in Hong Kong. Employees are remunerated according to their qualifications, working experience, job nature and performance with reference to market conditions. The Group also maintained medical insurance and mandatory provident fund scheme for its employees in Hong Kong.

The Company adopted a share option scheme on 7 December 2014, which became effective on 29 December 2014 (i.e. the Listing Date) and a summary of the principal terms of the share option scheme was set out in Appendix VI to the prospectus. Under the share option scheme and upon the discretion of the Board, share options might be granted as performance incentives to employees (including Directors). For the six months ended 30 June 2021, 500,000 share options had lapsed and 2,500,000 share options remained outstanding as at 30 June 2021. Total remuneration costs, including Directors' remuneration, for the six months ended 30 June 2021 were HK\$210.5 million (corresponding period in 2020: HK\$158.7 million).

On 3 May 2019, the Company adopted the Share Award Scheme in which the Eligible Persons will be entitled to participate. The objectives of the Share Award Scheme are to (i) recognize the contributions of the Eligible Persons and to provide them with incentives in order to retain them for the continual operation and development of the Group; and (ii) to attract suitable personnel for further development of the Group. A scheme rule and trust deed between the Company and Bank of Communications Trustee Limited as the Trustee have been entered into in this regard. Please refer to the announcements of the Company dated 3 May 2019 and 9 May 2019 for further details.

#### **EVENTS AFTER THE BALANCE SHEET DATE**

In July 2021, the Group was awarded the concession rights in relation to the WTE plant located in Yi County, Hebei Province. The total daily MSW processing capacity of this plant shall be 800 tonnes.

#### **CHANGES SINCE 31 DECEMBER 2020**

Saved as disclosed above, there were no other significant changes in the Group's financial position or information as disclosed under Management Discussion and Analysis in the annual report for the year ended 31 December 2020.

#### **INTERIM DIVIDEND**

The Board has declared an interim dividend of HK5.0 cents (corresponding period in 2020: HK3.7 cents) per share payable in cash to Shareholders of the Company.

Interim dividend will be payable on or about Monday, 18 October 2021 to the Shareholders whose names appear on the register of members of the Company on Friday, 17 September 2021.

#### UPDATE ON CHINA SCIVEST WTE PLANT

Reference is made to the undertaking given by the Company on page 190 of the prospectus to disclose the status of rectifying the deficits in relation to certain construction related licenses and permits of the China Scivest WTE plant in the Company's interim and annual reports until China Scivest has obtained all construction related licenses and permits. For the six months ended 30 June 2021, the Group had proactively cooperated with the Dongguan Municipal People's Government and other related governing authorities in obtaining the construction related licenses and permits for China Scivest WTE plant. As at the date of this interim report, the Group is still in the progress of applying for such licenses and permits for China Scivest WTE plant.

The Company has been committed to ever improving its corporate governance and regarded it as an indispensable part of creating values for shareholders. The Company has established a modern corporate governance structure which comprises effectively balanced and independently operated bodies including general meetings, the Board, committees and senior management with reference to the code provisions as set out in the CG Code. The Company has also adopted the CG Code as its code of corporate governance practices.

Major identified risks and uncertainties faced by the Group are set out in details in the 2020 annual report of the Company.

In the opinion of the Board, the Company has complied with the CG Code during the six months ended 30 June 2021.

#### MODEL CODE FOR SECURITIES TRANSACTIONS BY DIRECTORS

The Company adopted the Model Code. After specific enquiry, each of the Directors has confirmed to the Company that he or she had completely complied with the Model Code for the six months ended 30 June 2021.

#### THE COMMITTEES OF THE BOARD

The Board of the Company has established 4 committees namely the audit committee, the corporate governance committee, the nomination committee and the remuneration committee. The respective chairperson and majority of the members of each of the committees are independent non-executive Directors. Terms of reference of each of the committees have posted on corporate website (www.canvestenvironment.com) and Hong Kong Stock Exchange's website (www.hkexnews.hk), and will be amended by the Board from time to time as appropriate.

#### AUDIT COMMITTEE

The Company has set up an audit committee in compliance with the Listing Rules. The members of the audit committee comprise Mr. Chan Kam Kwan Jason, Professor Sha Zhenquan and Mr. Chung Wing Yin, and is chaired by Mr. Chan Kam Kwan Jason.

The audit committee meets the external auditors regularly to discuss any area of concern during the audit. The audit committee shall review the interim and annual reports before submission to the Board. The audit committee focuses not only on the impact of the changes in accounting policies and practices but also on the compliance with accounting standards, the Listing Rules and the legal requirements in the review of the Company's interim and annual report.

The primary duties of the audit committee are to make recommendations to the Board on the appointment and removal of external auditor; review the financial statements and render advice in respect of financial reporting as well as oversee internal control procedures of the Group and review and monitor the Company's compliance with the Company's whistleblowing policy.

During the six months ended 30 June 2021, the audit committee has held one meeting and performed the following major works:

— Review and discussion of the annual financial statements, results announcement and report for the year ended 31 December 2020, the related accounting principles and practices adopted by the Group and internal controls related matters; and recommendation of the re-appointment of the external auditor.

The audit committee has reviewed the Group's unaudited condensed consolidated interim financial information for the six months ended 30 June 2021 in conjunction with external auditor. Based on the review and discussion with the management, the audit committee was satisfied that the unaudited condensed consolidated interim financial information were prepared in accordance with the applicable accounting standards and fairly present the Group's financial position and results for the six months ended 30 June 2021. The external auditor attended the above meeting to discuss with the audit committee on issues arising from the audit and financial reporting matters.

There is no disagreement between the Board and the audit committee regarding the appointment of external auditor or the accounting treatment adopted by the Company.

The audit committee has reviewed the unaudited interim results of the Group for the six months ended 30 June 2021 and reviewed, in the presence of the management of the Group, the accounting principles and practices adopted by the Group, adequacy of resources for performing accounting and financial reporting function, and discussed with them the internal controls and financial reporting matters.

#### **REMUNERATION COMMITTEE**

The Company has set up a remuneration committee in compliance with the Listing Rules. The members of the remuneration committee comprise Professor Sha Zhenquan, Mr. Chan Kam Kwan Jason and Mr. Chung Wing Yin, and is chaired by Professor Sha Zhenquan.

Main duties of the remuneration committee include (but without limitation): (i) making recommendations to the Directors on the policy and structure for remuneration of all the Directors and senior management and establishment of a formal and transparent procedure for developing policies on such remuneration; (ii) recommending the terms of the specific remuneration package of each executive Director and senior management to the Board; (iii) reviewing and approving performance-based remuneration by reference to corporate goals and objectives resolved by the Directors from time-to-time; (iv) considering and approving the grant of share options to eligible participants pursuant to the Share Option Scheme; (v) making recommendations to the board on the remuneration of non-executive Directors; (vi) considering salaries paid by comparable companies, time commitment and responsibilities and employment conditions elsewhere in the Group; (vii) reviewing and approving compensation payable to executive Directors and senior management for any loss or termination of office or appointment to ensure that it is consistent with contractual terms and is otherwise fair and not excessive; and (viii) reviewing and approving compensation arrangements relating to dismissal or removal of Directors for misconduct to ensure that they are consistent with contractual terms and are otherwise reasonable and appropriate. No Director should be involved in deciding his/her own remuneration.

During the six months ended 30 June 2021, the remuneration committee has held one meeting to perform the following major works:

- Performance evaluation of Directors and management team; and
- General review and discussion of the remuneration packages of Directors and management team.

#### NOMINATION COMMITTEE

The members of nomination committee comprise Mr. Chung Wing Yin, Professor Sha Zhenquan and Mr. Chan Kam Kwan Jason and is chaired by Mr. Chung Wing Yin.

The primary duties of the nomination committee include, but are not limited to, (i) reviewing the structure, size and diversity (including the skills, knowledge and experience) of the Board at least annually and making recommendations on any proposed changes to the Board to complement the corporate strategy; (ii) making recommendations to the Board on the appointment or reappointment of Directors and succession planning for Directors in particular the chairlady and the chief executive officer; (iii) identifying individuals suitably qualified to become Directors and selecting or making recommendations to the Board on the selection of individuals nominated for directorship; and (iv) assessing the independence of independent non-executive Directors.

During the six months ended 30 June 2021, the nomination committee has held one meeting to perform the following major works:

- Review of the structure, size and composition of the Board to ensure that it has a balance of expertise, skills and experience appropriate to the requirements for the business of the Group;
- Recommendation of the re-election of the retiring directors standing for re-election at the Company's annual general meeting held on 18 June 2021; and
- Assessment of the independence of all the Company's independent non-executive directors.

#### **CORPORATE GOVERNANCE COMMITTEE**

The members of the corporate governance committee comprise Mr. Chan Kam Kwan Jason, Ms. Loretta Lee, Professor Sha Zhenquan and Mr. Chung Wing Yin, and is chaired by Mr. Chan Kam Kwan Jason. The corporate governance functions are performed by the corporate governance committee, which was delegated by the Board. The corporate governance functions are (i) to review and monitor the Company's policies and practices on compliance with legal and regulatory requirements; (ii) to review and monitor the training and continuous professional development of Directors and senior management; (iii) to develop, review and monitor the code of conduct and compliance manual (if any) applicable to employees and Directors; (iv) to develop and review the Company's policies and practices on corporate governance and making recommendations to the Board and report to the Board on relevant matters; (v) to review the Company's compliance with the CG Code and disclosure in the corporate governance report; and (vi) to consider any other topics as determined by the Board.

During the six months ended 30 June 2021, the corporate governance committee has held one meeting and performed the following major works:

- Review and assessment of the continuous professional development of Directors and senior management;
- Review of Company's policies and practices on corporate governance; and
- Review of Company's compliance with Appendix 14 to the Listing Rules.

# DISCLOSURE OF CHANGE IN INFORMATION OF DIRECTOR UNDER RULE 13.51B(1) OF THE LISTING RULES

Below are the changes of Directors' information since the date of the 2020 annual report of the Company required to be disclosed pursuant to Rule 13.51B(1) of the Listing Rules:

Mr. Feng Jun, a non-executive Director of the Company, ceased to be the executive Director of SIIC Environment Holdings Ltd., the shares of which are listed on the Main Board of the Singapore Stock Exchange (Stock code: BHK. SG) and listed on the Main Board of Hong Kong Stock Exchange since March 2018 (Stock code: 807), with effect from 3 May 2021.

Mr. Chung Wing Yin, an independent non-executive Director of the Company, ceased to be an independent non-executive Director of Jilin Jiutai Rural Commercial Bank Corporation Limited (Stock code: 6122) on 13 August 2021.

Save as disclosed above, there is no other information required to be disclosed pursuant to Rule 13.51B(1) of the Listing Rules.

## **REPORT ON REVIEW OF INTERIM FINANCIAL INFORMATION**

\*\*\*\*\*\*\*\*\*\*\*



羅兵咸永道

## TO THE BOARD OF DIRECTORS OF CANVEST ENVIRONMENTAL PROTECTION GROUP COMPANY LIMITED

(incorporated in the Cayman Islands with limited liability)

#### Introduction

We have reviewed the interim financial information set out on pages 32 to 67, which comprises the interim condensed consolidated balance sheet of Canvest Environmental Protection Group Company Limited (the "Company") and its subsidiaries (together, the "Group") as at 30 June 2021 and the interim condensed consolidated statement of profit or loss, the interim condensed consolidated statement of comprehensive income, the interim condensed consolidated statement of cash flows for the six-month period then ended, and a summary of significant accounting policies and other explanatory notes. The Rules Governing the Listing of Securities on The Stock Exchange of Hong Kong Limited require the preparation of a report on interim financial information to be in compliance with the relevant provisions thereof and Hong Kong Accounting Standard 34 "Interim Financial Reporting" issued by the Hong Kong Institute of Certified Public Accountants. The directors of the Company are responsible for the preparation and presentation of this interim financial information in accordance with Hong Kong Accounting Standard 34 "Interim Financial Reporting". Our responsibility is to express a conclusion on this interim financial information based on our review and to report our conclusion solely to you, as a body, in accordance with our agreed terms of engagement and for no other purpose. We do not assume responsibility towards or accept liability to any other person for the contents of this report.

#### **Scope of Review**

We conducted our review in accordance with Hong Kong Standard on Review Engagements 2410, "Review of Interim Financial Information Performed by the Independent Auditor of the Entity" issued by the Hong Kong Institute of Certified Public Accountants. A review of interim financial information consists of making inquiries, primarily of persons responsible for financial and accounting matters, and applying analytical and other review procedures. A review is substantially less in scope than an audit conducted in accordance with Hong Kong Standards on Auditing and consequently does not enable us to obtain assurance that we would become aware of all significant matters that might be identified in an audit. Accordingly, we do not express an audit opinion.

#### Conclusion

Based on our review, nothing has come to our attention that causes us to believe that the interim financial information of the Group is not prepared, in all material respects, in accordance with Hong Kong Accounting Standard 34 "Interim Financial Reporting".

#### PricewaterhouseCoopers

Certified Public Accountants

Hong Kong, 24 August 2021

PricewaterhouseCoopers, 22/F, Prince's Building, Central, Hong Kong T: +852 2289 8888, F: +852 2810 9888

# **INTERIM CONDENSED CONSOLIDATED STATEMENT OF PROFIT OR LOSS**

For the six months ended 30 June 2021

		Six months ended 30 June		
		<b>2021</b> 202		
	Note	(Unaudited) HK\$'000	(Unaudited) HK\$'000	
Revenue	6	2,695,248	2,005,738	
Cost of sales	7	(1,726,270)	(1,327,455)	
- <i>u</i>			670.000	
Gross profit General and administrative expenses	7	968,978 (217,970)	678,283 (121,208)	
Other income	8	112,609	85,360	
Other gains/(losses), net	9	16,843	(13,384)	
Operating profit		880,460	629,051	
Interest income	10	6,823	4,725	
Interest expense	10	(178,545)	(148,143)	
Interest expense, net		(171,722)	(143,418)	
Share of net profits of associates and a joint venture		33,152	47,177	
Profit before income tax		741,890	532,810	
Income tax expense	11	(122,220)	(80,403)	
Profit for the period		619,670	452,407	
Attributable to:				
Equity holders of the Company		616,091	451,688	
Non-controlling interests		3,579	719	
		619,670	452,407	
Earnings per share				
— basic (expressed in HK cents per share)	12(a)	25.4	18.6	
— diluted (expressed in HK cents per share)	12(b)	25.4	18.6	

The notes on pages 40 to 67 form an integral part of this condensed consolidated interim financial information.

# **INTERIM CONDENSED CONSOLIDATED STATEMENT OF COMPREHENSIVE INCOME**

For the six months ended 30 June 2021

	Six months ended 30 June	
	2021 (Unaudited) HK\$'000	2020 (Unaudited) HK\$'000
Profit for the period	619,670	452,407
Other comprehensive income/(loss), net of tax: Items that may be subsequently reclassified to profit or loss: Currency translation differences Release of exchange differences upon disposal of a subsidiary	103,052 (336)	(119,809)
Other comprehensive income/(loss) for the period, net of tax	102,716	(119,809)
Total comprehensive income for the period	722,386	332,598
Attributable to: Equity holders of the Company Non-controlling interests	711,103 11,283 722,386	340,449 (7,851) 332,598

The notes on pages 40 to 67 form an integral part of this condensed consolidated interim financial information.

# **INTERIM CONDENSED CONSOLIDATED BALANCE SHEET**

As at 30 June 2021

...

	Note	As at 30 June 2021 (Unaudited) HK\$'000	As at 31 December 2020 (Audited) HK\$'000
ASSETS			
Non-current assets			
Right-of-use assets	14	174,274	165,363
Property, plant and equipment	15	1,311,700	1,313,342
Intangible assets	16	11,536,700	10,498,427
Interests in associates and a joint venture		1,264,762	1,184,971
Deferred tax asset		· · · - ·	4,045
Long-term deposits and prepayments	17	1,853,088	650,389
Receivables under service concession arrangements	18	1,968,372	1,836,244
		18,108,896	15,652,781
Current assets			
Inventories		20,479	15,353
Other receivables, deposits and prepayments	17	806,777	674,631
Receivables under service concession arrangements	18	168,021	164,189
Trade and bills receivables	17	936,210	699,031
Restricted deposits	19	42,427	46,252
Cash and cash equivalents		1,926,851	1,769,598
		3,900,765	3,369,054
		5,500,705	5,505,054
Total assets		22,009,661	19,021,835
EQUITY			
Equity attributable to equity holders of the Company Share capital	20	24,395	24,395
Share premium	20	24,395 2,640,551	24,595
Other reserves		1,184,540	1,027,163
Retained earnings		3,876,685	3,442,497
		7,726,171	7,134,606
Non-controlling interests		331,816	284,815
-			
Total equity		8,057,987	7,419,421

### INTERIM CONDENSED CONSOLIDATED BALANCE SHEET

As at 30 June 2021

.....

	Note	As at 30 June 2021 (Unaudited) HK\$'000	As at 31 December 2020 (Audited) HK\$'000
LIABILITIES			
Non-current liabilities			
Bank borrowings	21	10,354,005	8,357,650
Lease liabilities	22	6,017	
Deferred income tax liabilities		782,071	728,722
Deferred government grants	23	200,411	202,505
Other non-current liabilities		8,532	6,864
		11,351,036	9,295,741
Current liabilities Trade and other payables	24	1,604,150	1,418,584
Current income tax liabilities	24	58,943	55,659
Bank borrowings	21	922,306	822,634
Lease liabilities	22	6,416	1,073
Deferred government grants	23	8,823	8,723
		2,600,638	2,306,673
Total liabilities		13,951,674	11,602,414
Total equity and liabilities		22,009,661	19,021,835
Net current assets		1,300,127	1,062,381
Total assets less current liabilities		19,409,023	16,715,162

The notes on pages 40 to 67 form an integral part of this condensed consolidated interim financial information.

# **INTERIM CONDENSED CONSOLIDATED STATEMENT OF CHANGES IN EQUITY**

For the six months ended 30 June 2021

36

...

						(Unaudited							
				Attı	ributable to	equity holde	rs of the Co	mpany					
				ihares held									
	Share	Share		nder share award	Capital	C	Other	Share	Fuchance	Retained		Non- controlling	Total
	capital	premium	Treasury shares	awaro scheme	reserve	Statutory reserve	reserves	option reserve	Exchange reserve	earnings	Sub-total	interests	equity
	HK\$'000	HK\$'000	HK\$'000	HK\$'000	HK\$'000	HK\$'000	HK\$'000	HK\$'000	HK\$'000	HK\$'000	HK\$'000	HK\$'000	HK\$'000
Balance at 1 January 2021	24,395	2,640,551	-	(37,513)	704,944	448,093	(176,369)	5,834	82,174	3,442,497	7,134,606	284,815	7,419,421
Comprehensive income													
Profit for the period	-									616,091	616,091	3,579	619,670
Other comprehensive income/(loss)													
Currency translation differences	_								95,348		95,348	7,704	103,052
Release of exchange differences upon													
disposal of a subsidiary (Note 29)	-	-	_	-	-	_	_		(336)	_	(336)		(336)
Total community income for													
Total comprehensive income for the period									95,012	616,091	711,103	11,283	722,386
the period									55,012	010,091	/11,105	11,205	722,300
Appropriation of statutory reserve	_					63,338				(63,338)			
Dividend approved in respect													
of the previous year (Note 13)	_									(119,538)	(119,538)		(119,538)
Share options lapsed (Note 20)	-							(973)		973			
Acquisition of subsidiaries (Note 28)	-											154	154
Disposal of a subsidiary (Note 29)	_											(8,889)	(8,889)
Capital injection from non-controlling													
interests	-	-		-	-	_	_		_	_	_	44,453	44,453
Balance at 30 June 2021	24,395	2,640,551		(37,513)	704,944	511,431	(176,369)	4,861	177,186	3,876,685	7,726,171	331,816	8,057,987
Representing:													
2021 declared interim dividend (Note 13)										121,977			
Other retained earnings										3,754,708			
										3,876,685			

### INTERIM CONDENSED CONSOLIDATED STATEMENT OF CHANGES IN EQUITY

For the six months ended 30 June 2021

37

....

	(Unaudited) Attributable to equity holders of the Company												
-	Share capital HK\$'000	Share premium HK\$'000	Treasury shares HK\$'000	Shares held under share award scheme HK\$'000	Capital reserve HK\$'000	Statutory reserve HK\$'000	Other reserves HK\$'000	Share option reserve HK\$'000	Exchange reserve HK\$'000	Retained earnings HK\$'000	Sub-total HK\$'000	Non- controlling interests HK\$'000	Total equity HK\$'000
Balance at 1 January 2020	24,405	2,644,040	(3,499)	(37,513)	704,944	309,863	(176,369)	5,834	(365,660)	2,717,222	5,823,267	199,440	6,022,707
Comprehensive income Profit for the period	_	_	_	_	_	_	_	_	_	451,688	451,688	719	452,407
Other comprehensive loss Currency translation differences	_	_	_	_	_	_	_	_	(111,239)	_	(111,239)	(8,570)	(119,809)
Total comprehensive income for the period	_		_	_	_	_			(111,239)	451,688	340,449	(7,851)	332,598
Appropriation of statutory reserve	_	_	_	-	_	67,297	_	-	_	(67,297)	_	_	_
Dividend approved in respect of the previous year Cancellation of ordinary shares bought back	_	_	_	-	_	_	_	-	_	(100,021)	(100,021)	_	(100,021)
in previous year Capital injection from non-controlling	(10)	(3,489)	3,499	_	_	_	_	-	_	_	_	-	_
interests	_	_	_	_	_	-			_			4,537	4,537
Balance at 30 June 2020	24,395	2,640,551	_	(37,513)	704,944	377,160	(176,369)	5,834	(476,899)	3,001,592	6,063,695	196,126	6,259,821
<b>Representing:</b> 2020 declared interim dividend (Note 13) Other retained earnings										90,264 2,911,328 3,001,592			

The notes on pages 40 to 67 form an integral part of this condensed consolidated interim financial information.

# **INTERIM CONDENSED CONSOLIDATED STATEMENT OF CASH FLOWS**

For the six months ended 30 June 2021

....

	Six months ended 30 June			
	2021 (Unaudited)	2020 (Unaudited)		
	HK\$'000	HK\$'000		
Cash flows from operating activities				
Profit before income tax	741,890	532,810		
Adjustment for:	(4.240.027)			
Revenue from project construction services	(1,210,827)	(962,350)		
Finance income from service concession arrangements	(57,861)	(46,908)		
Share of net profits of associates and a joint venture Depreciation of property, plant and equipment	(33,152) 68,182	(47,177) 62,893		
Amortisation of intangible assets	207,803	128,556		
Amortisation of right-of-use assets	5,659	5,033		
Amortisation of deferred government grants	(4,366)	(4,057)		
Impairment of trade receivables	3,507	(4,057)		
Impairment of other receivables	18,000	_		
Interest income	(6,823)	(4,725)		
Interest expense	178,545	148,143		
Exchange differences	(15,002)	12,495		
Gain on disposal of a subsidiary	(1,846)			
Loss on disposal of property, plant and equipment	5	889		
Changes in working capital (excluding the effects of acquisition				
and currency translation differences on consolidation)				
- Non-current prepayments	(1,186,245)	(84,000)		
— Inventories	(4,939)	(3,537)		
<ul> <li>Trade and bills receivables, other receivables and receivables under service concession arrangements</li> </ul>	(207 290)	33,981		
— Trade and other payables	(297,289) 92,190	(397,867)		
— Trade and other payables	52,150	(397,007)		
Net cash used in operations	(1,502,569)	(625,821)		
Income tax paid	(71,993)	(40,181)		
	(71,555)	(40,101)		
Net cash used in operating activities	(1,574,562)	(666,002)		
Cash flows from investing activities				
Deposits paid for investments	(7,402)	(21,403)		
Payments for purchase of property, plant and equipment	(79,174)	(34,887)		
Proceeds from disposal of property, plant and equipment	59	371		
Decrease/(increase) in restricted deposits	4,345	(6,040)		
Acquisition of subsidiaries	(27,476)	15,405		
Disposal of a subsidiary	9,922			
Capital injection and loan to associates and a joint venture	(13,788)	(37,805)		
Interest received from bank deposits	4,340	2,130		
Interest received from an associate		1,290		
Net cash used in investing activities	(109,174)	(80,939)		
Net cash abea in investing activities	(105,174)	(00,00)		

### INTERIM CONDENSED CONSOLIDATED STATEMENT OF CASH FLOWS

For the six months ended 30 June 2021

......

	Six months ended 30 June			
	<b>2021</b> 20.			
	(Unaudited)	(Unaudited)		
	HK\$'000	HK\$'000		
Cash flows from financing activities				
Proceeds from bank borrowings	2,479,541	1,632,204		
Repayments of bank borrowings	(473,241)	(525,412)		
Interest paid	(219,374)	(157,310)		
Principal elements of lease payments	(3,199)	(3,361)		
Interest elements of lease payments	(24)	(138)		
Capital contributions from non-controlling interests	44,453	4,537		
Net cash generated from financing activities	1,828,156	950,520		
Not increase in each and each aquivalents	144 420	202 570		
Net increase in cash and cash equivalents Cash and cash equivalents at beginning of period	144,420 1,769,598	203,579 1,020,327		
Currency translation differences	12,833	(16,765)		
	12,055	(10,705)		
Cash and cash equivalents at end of period	1,926,851	1,207,141		

1 . . . . . . . . . .

The notes on pages 40 to 67 form an integral part of this condensed consolidated interim financial information.

# **1 GENERAL INFORMATION**

Canvest Environmental Protection Group Company Limited (the "Company") was incorporated in the Cayman Islands on 28 January 2014 as an exempted company with limited liability under the Companies Law, Cap. 22 (Law 3 of 1961) of the Cayman Islands, as amended, supplemented or modified from time to time. The address of the Company's registered office is P.O. Box 309, Ugland House, Grand Cayman, KY1-1104, Cayman Islands.

The Company and its subsidiaries (together, the "Group") are principally engaged in the operation and management of waste-to-energy ("WTE") plants, provision of environmental hygiene and related services and integrated smart city management services.

The Company's shares have been listed on the Main Board of The Stock Exchange of Hong Kong Limited (the "Stock Exchange").

This condensed consolidated interim financial information is presented in unit of Hong Kong dollars ("HK\$"), unless otherwise stated. This condensed consolidated interim financial information was approved for issue by the Board of Directors on 24 August 2021.

This condensed consolidated interim financial information has not been audited.

## **2 BASIS OF PREPARATION**

This condensed consolidated interim financial information for the six months ended 30 June 2021 has been prepared in accordance with Hong Kong Accounting Standard ("HKAS") 34 "Interim Financial Reporting" issued by the Hong Kong Institute of Certified Public Accountants ("HKICPA"). This condensed consolidated interim financial information does not include all the notes of the type normally included in annual consolidated financial statements. Accordingly, it should be read in conjunction with the annual consolidated financial statements for the year ended 31 December 2020, which have been prepared in accordance with Hong Kong Financial Reporting Standards ("HKFRSs").

### Significant events and transactions

### (a) Award of concession rights

- In January 2021, the Group has entered into an agreement in relation to the WTE project located in Changning City, Hunan Province with Urban Management and Law Enforcement Bureau of Changning City. The total daily municipal solid waste ("MSW") processing capacity of this WTE plant is 1,000 tonnes.
- In February 2021, the Group was conditionally awarded the WTE project located in Huizhou City, Guangdong Province. The total daily MSW processing capacity of this WTE plant is 1,000 tonnes.

### (b) Acquisition of subsidiaries and assets

In January 2021, the Group entered into an agreement in relation to the acquisition of 70% equity interests in Anhui Xinlibo Car Park Management Services Company Limited ("Xinlibo") at a consideration of RMB300,000 (equivalent to HK\$359,000). Xinlibo owns the management rights of certain carparks located in Tongling City, Anhui Province. The transaction was completed in February 2021.

### 2 BASIS OF PREPARATION (Continued)

### Significant events and transactions (Continued)

### (b) Acquisition of subsidiaries and assets (Continued)

In March 2021, the Group entered into an agreement in relation to the acquisition of 70% equity interests of Yanxin Smart Parking (Shenzhen) Company Limited ("Yanxin") at a consideration of RMB6,100,000 (equivalent to HK\$7,331,000). Yanxin owns the management rights of certain carparks located in Yu County, Hebei Province. The transaction has not been completed as at 30 June 2021.

- In May 2021, the Group entered into an equity transfer agreement with a vendor, a close family member of the Group's key management personnel, to acquire the entire equity interest of Dongguan City Kaixiang Network Technology Company Limited ("Kaixiang Network") at a total consideration of RMB21,700,000 (equivalent to HK\$26,450,000). Kaixiang Network owns the management right of certain carparks located in Dongguan City, Guangdong Province. The transaction was completed in May 2021.
- On 30 June 2021, the Group entered into a sale and purchase agreement in relation to the acquisition of the entire issued share capital and shareholder's loan of two companies ("Target Companies") at a total consideration of HK\$250,000,000 with adjustments. The Target Companies are investment holding companies, which hold two commercial properties, a rooftop and two carpark spaces in Hong Kong. The transaction has not been completed as at 30 June 2021.

### (c) Disposal of a subsidiary with loss of control

On 18 December 2020, the Group entered into an equity transfer agreement with Guangdong Deji Environment Development Company Limited (廣東德濟環境發展有限公司), pursuant to which the Group agreed to dispose of 59.5% equity interests in Canvest Guoye Environmental Investment (Guangdong) Company Limited (粵豐國業環保投資(廣東)有限公司) ("Canvest Guoye") at a consideration of RMB30,235,000 (including reimbursements) (equivalent to HK\$36,336,000). Canvest Guoye owns a concession right to construct a plant to process industrial waste at Jieyang Dananhai Petrochemical Industrial Park, Jieyang City, Guangdong Province. In June 2021, the control was transferred and Canvest Guoye ceased to be a subsidiary of the Group. Upon the completion of the disposal, the Group retained 25.5% equity interests in Canvest Guoye has not commenced operation on the date of control transferred.

### (d) Prevention and control measures against COVID-19

After the outbreak of COVID-19 in early 2020, a series of precautionary and control measures have been and continued to be implemented across the People's Republic of China ("PRC"). In the meantime, the Group has implemented precautionary and control measures in all projects to fight against this disease and safeguard its employees and business operations. The Group will pay close attention to the development of this disease and evaluate its impact on the financial position and operating results of the Group. As at the date of approval for issue of this condensed consolidated interim financial information, the Group was not aware of any material adverse effects on the condensed consolidated interim financial information as a result of this disease.

# **3 ACCOUNTING POLICIES**

The accounting policies applied are consistent with those of the annual consolidated financial statements for the year ended 31 December 2020, as described in those annual consolidated financial statements, except for the estimation of income tax, accounting for changes in ownership interests in subsidiaries with loss of control, accounting for research and development costs and the adoption of new and amended standards as set out below.

### **Estimation of income tax**

Taxes on income in the interim periods are accrued using the tax rate that would be applicable to expected total annual earnings.

### Changes in ownership interests in subsidiaries with loss of control

When the Group ceases to consolidate or equity account for an investment because of a loss of control, any retained interest in the entity is remeasured to its fair value with the change in carrying amount recognised in profit or loss. This fair value becomes the initial carrying amount for the purposes of subsequently accounting for the retained interest as "interest as an associate". In addition, any amounts previously recognised in other comprehensive income in respect of that entity are reclassified to profit or loss, as part of the gain or loss on sale.

### **Research and development costs**

All research costs are expensed when incurred.

Development costs that are directly attributable to the design and testing of identifiable and unique products controlled by the Group are recognised as intangible assets only when the Group can demonstrate the technical feasibility of completing the intangible asset so that it will be available for use or sale, its intention to complete and its ability to use or sell the asset, how the asset will generate probable future economic benefits, the availability of resources to complete the project and the ability to measure reliably the expenditure during the development. Development expenditure which does not meet these criteria is expensed when incurred.

Capitalised development costs are recorded as intangible assets and stated at cost less accumulated amortisation and impairment losses and are amortised from the point at which the asset is ready for use.

### (a) New and amended standards adopted by the Group

A number of new or amended standards became applicable for the current reporting period. The Group did not have to change its accounting policies or make retrospective adjustments as a result of adopting these standards.

### **4 ESTIMATES**

The preparation of condensed consolidated interim financial information requires management to make judgements, estimates and assumptions that affect the application of accounting policies and the reported amounts of assets and liabilities, income and expense. Actual results may differ from these estimates.

In preparing these condensed consolidated interim financial information, the significant judgements made by management in applying the Group's accounting policies and the key sources of estimation uncertainty were the same as those that applied to the consolidated financial statements for the year ended 31 December 2020.

### 5 FINANCIAL RISK MANAGEMENT AND FINANCIAL INSTRUMENTS

### 5.1 Financial risk factors

The Group's activities expose it to a variety of financial risks: market risk (including foreign exchange risk and interest rate risk), credit risk and liquidity risk.

This condensed consolidated interim financial information do not include all financial risk management information and disclosures required in the annual consolidated financial statements, and should be read in conjunction with the Group's annual consolidated financial statements for the year ended 31 December 2020.

There have been no changes in the risk management policies since year end.

### 5.2 Liquidity risk

Liquidity risk relates to the risk that the Group will not be able to meet its obligations associated with its financial liabilities that are settled by delivering cash or another financial asset. The Group is exposed to liquidity risk in respect of settlement of trade payables and its financing obligations, and also in respect of its cash flow management. Total net cash used in operating activities for the six months ended 30 June 2021 is approximately HK\$1,574,562,000 (six months ended 30 June 2020: HK\$666,002,000), including net operating cash used in relation to the construction of the WTE plants under build-operate-transfer ("BOT") arrangements of approximately HK\$2,234,615,000 (six months ended 30 June 2020: HK\$1,184,470,000). Excluding the operating cash outflow in relation to the construction of the WTE plants under bolid approximately HK\$660,053,000 (six months ended 30 June 2020: HK\$518,468,000). The Group's objective is to maintain an appropriate level of liquid assets and committed lines of funding to meet its liquidity requirements in the short and long term.

# 5 FINANCIAL RISK MANAGEMENT AND FINANCIAL INSTRUMENTS (Continued)

### 5.2 Liquidity risk (Continued)

44

The Group manages its liquidity needs by carefully monitoring scheduled debt servicing payments for long term financial liabilities as well as forecasting cash inflows and outflows due in day to day business. Net cash requirements are compared to available borrowing facilities in order to determine headroom or any shortfalls.

The table below analyses the Group's contractual maturities for its non-derivative financial liabilities (excluding statutory liabilities) as at 30 June 2021 and 31 December 2020. The amounts disclosed in the table are the contractual undiscounted cash flows.

	Within 1 year or on demand HK\$'000	More than 1 year but within 2 years HK\$'000	More than 2 years but within 5 years HK\$'000	More than 5 years HK\$'000	Total contracted cash flows HK\$'000
<b>As at 30 June 2021 (Unaudited)</b> Bank borrowings (including interest) Lease liabilities Trade and other payables	1,383,503 6,642 1,422,604	2,061,482 6,089 —	6,229,336 — —	3,549,450 —	13,223,771 12,731 1,422,604
	2,812,749	2,067,571	6,229,336	3,549,450	14,659,106
As at 31 December 2020 (Audited)					
Bank borrowings (including interest) Lease liabilities Trade and other payables	1,202,474 2,893 1,233,015	1,362,081 — —	5,702,970 — —	2,427,207	10,694,732 2,893 1,233,015
	2,438,382	1,362,081	5,702,970	2,427,207	11,930,640

### 5 FINANCIAL RISK MANAGEMENT AND FINANCIAL INSTRUMENTS (Continued) 5.3 Interest rate risk

Interest rate risk relates to the risk that the fair value or cash flows of a financial instrument will fluctuate because of changes in market interest rates. The Group's interest rate risk arises primarily from bank borrowings. Bank borrowings bearing variable rates expose the Group to cash flow interest rate risk.

The Group does not have an interest rate hedging policy. However, the management monitors the Group's interest rate exposure and will consider hedging significant exposure should the need arise.

During the six months ended 30 June 2021, if interest rates on bank borrowings had been 100 basis points higher/lower with all other variables held constant, profit after tax for the period and retained earnings would have been approximately HK\$53,782,000 (six months ended 30 June 2020: HK\$31,329,000) lower/higher as a result of higher/lower interest expense on bank borrowings. The sensitivity analysis above has been determined assuming that the change in interest rates had occurred at the balance sheet date and had been applied to the exposure to cash flow interest rate risk for bank borrowings in existence at the balance sheet date.

The Group's bank deposits were at fixed rates and expose the Group to fair value interest risk. As all the Group's bank deposits were short-term in nature, any changes in the interest rate from time to time is not considered to have significant impact to the Group's financial performance.

### 5.4 Capital risk management

The Group's objectives when managing capital are to safeguard the Group's ability to continue as a going concern in order to provide returns for shareholders and benefits for other stakeholders and to maintain an optimal capital structure to reduce the cost of capital.

The Group manages the capital structure and makes adjustment to it in light of changes in economic condition.

In order to maintain or adjust the capital structure, the Group may adjust the amount of dividends paid to shareholders, return capital to shareholders, issue new shares or sell assets to reduce debt or to obtain bank and other borrowings.

### 5 FINANCIAL RISK MANAGEMENT AND FINANCIAL INSTRUMENTS (Continued) 5.4 Capital risk management (Continued)

The Group monitors capital on the basis of the net debt to total capital ratio. Net debt is calculated as total bank borrowings less cash and cash equivalents. Total capital is calculated as total equity, as shown in the interim condensed consolidated balance sheet, plus net debt. The net debt to total capital ratio at 30 June 2021 and 31 December 2020 were as follows:

	As at 30 June 2021 (Unaudited) HK\$'000	As at 31 December 2020 (Audited) HK\$'000
Total bank borrowings (Note 21) Less: cash and cash equivalents	11,276,311 (1,926,851)	9,180,284 (1,769,598)
Net debt Total equity	9,349,460 8,057,987	7,410,686 7,419,421
Total capital	17,407,447	14,830,107
Net debt to total capital ratio	54%	50%

As at 30 June 2021, bank borrowings of HK\$6,486,335,000 (31 December 2020: HK\$5,419,694,000) are subjected to the fulfilment of covenants relating to certain financial ratios. If the Group were to breach the covenants, such bank borrowings would become repayable on demand. The Group regularly monitors its compliance with these covenants.

### 5.5 Fair value of financial assets and liabilities measured at amortised cost

The fair value of the following financial assets and liabilities approximate their carrying values:

- Trade and bills receivables
- Deposits and other receivables
- Restricted deposits
- Cash and cash equivalents
- Trade and other payables
- Bank borrowings
- Lease liabilities

# 6 **REVENUE AND SEGMENT INFORMATION**

The chief operating decision-maker has been identified as the Executive Directors of the Group. The Executive Directors review the Group's internal reporting in order to assess performance and allocate resources. For the six months ended 30 June 2021, the Executive Directors consider that the Group's operations are generally operated and managed as a single segment — WTE project construction and operation (2020: same). No separate segment information was presented accordingly.

The Group is mainly domiciled in the PRC. All of the Group's revenue is generated in the PRC and most of its non-current assets are located in the PRC for the six months ended 30 June 2021 (2020: same).

	Six months ended 30 June			
	<b>2021</b> 2020			
	(Unaudited)	(Unaudited)		
	HK\$'000	HK\$'000		
Revenue from power sales	956,133	673,143		
Waste treatment fee	401,866	268,031		
Revenue from project construction services	1,210,827	962,350		
Finance income from service concession arrangements	57,861	46,908		
Environmental hygiene and other services income	68,561	55,306		
	2,695,248	2,005,738		

For the six months ended 30 June 2021, the Group had transactions with one (six months ended 30 June 2020: one) customer which individually exceeded 10% of the Group's revenue. Revenue of approximately HK\$414,913,000 was derived from the largest customer for the six months ended 30 June 2021, while revenue of approximately HK\$369,011,000 was derived from the largest customer for the six months ended 30 June 2020.

## 7 EXPENSES BY NATURE

Expenses included in cost of sales and general and administrative expenses are analysed as follows:

	Six months ended 30 June			
	2021	2020		
	(Unaudited)	(Unaudited)		
	HK\$'000	HK\$'000		
Maintenance cost	106,741	74,430		
Environmental protection expenses	134,576	115,919		
Research and development costs	3,793	31		
Impairment of trade receivables	3,507	_		
Impairment of other receivables	18,000	-		
Remuneration to the Company's auditor				
— Audit services	1,500	1,500		
Remuneration to other auditors				
— Audit services	842	351		
— Non-audit services	9	101		
Employee benefit expenses	210,535	158,694		
Depreciation and amortisation				
<ul> <li>Property, plant and equipment</li> </ul>	68,182	62,893		
— Intangible assets	207,803	128,556		
— Right-of-use assets	5,659	5,033		
Other lease expenses*	5,291	4,685		
Construction cost recognised for project construction services				
(included in cost of sales)	1,011,622	801,958		

\* These expenses relate to short-term leases or leases of low-value assets. They are directly charged as expenses and are not included in the measurement of lease liabilities under HKFRS 16.

# 8 OTHER INCOME

	Six months	Six months ended 30 June		
	2021	2020		
	(Unaudited)	(Unaudited)		
	HK\$'000	HK\$'000		
Value-added tax ("VAT") refund (Note (i))	69,970	63,533		
Revenue from non-hazardous waste handling	24,677	_		
Sales of bottom ash	9,010	7,144		
Amortisation of deferred government grants (Note (ii))	4,366	4,057		
Government subsidies (Note (iii))	895	3,814		
Others	3,691	6,812		
	112,609	85,360		

### 8 OTHER INCOME (Continued)

Note:

(i) The amount represents the Group's entitlement to a VAT refund in accordance with the Notice of the Ministry of Finance and State Administration of Taxation on policies regarding the VAT on Comprehensive Utilisation of Resources and Other Products. There were no unfulfilled conditions and other contingencies attached to the receipts of such tax refund. There is no assurance that the Group will continue to receive such tax refund in the future.

- (ii) Government grants recognised were related to the construction of infrastructure under service concession arrangements. There were no unfulfilled conditions and other contingencies attached to the receipts of these grants.
- (iii) The amount represents the Group's entitlement to VAT relief in accordance with the Announcement of the Ministry of Finance and the State Taxation Administration on Relevant Tax Policies Supporting the Prevention and Control of the Outbreak of COVID-19 and cash subsidies received from certain PRC government authorities as support to the growth of enterprises and stabilising employment. There were no unfulfilled conditions and other contingencies attached to the entitlements of such government subsidies. There is no assurance that the Group will continue to enjoy such government subsidies in the future.

### 9 OTHER GAINS/(LOSSES), NET

	Six months ended 30 June			
	2021	2020		
	(Unaudited)	(Unaudited)		
	HK\$'000	HK\$'000		
Gain on disposal of a subsidiary (Note 29)	1,846	_		
Loss on disposal of property, plant and equipment	(5)	(889)		
Exchange gains/(losses), net	15,002	(12,495)		
	16,843	(13,384)		

# **10 INTEREST INCOME AND EXPENSE**

	Six months ended 30 June			
	<b>2021</b> 20			
	(Unaudited)	(Unaudited)		
	HK\$'000	HK\$'000		
Interest expense on bank borrowings	(230,150)	(181,617)		
Interest expense on lease liabilities	(24)	(138)		
Less: amount capitalised on qualifying assets	51,629	33,612		
	(178,545)	(148,143)		
Interest income from bank deposits	4,340	2,130		
Interest income from an associate (Note 27(a)(iii))	2,483	2,595		
Interest expense, net	(171,722)	(143,418)		

# **11 INCOME TAX EXPENSE**

	Six months ended 30 June		
	2021 (Unaudited) HK\$'000	2020 (Unaudited) HK\$'000	
<b>Current income tax</b> PRC enterprise income tax ("EIT")	75,821	40,778	
Hong Kong profits tax	975	40,778	
Total current income tax Deferred income tax	76,796 45,424	40,778 39,625	
Income tax expense	122,220	80,403	

Hong Kong profits tax has been provided at the rate of 16.5% on the estimated assessable profits arising in Hong Kong during the period, except for one subsidiary of the Group which is qualifying entity under the two-tiered profits tax rates regime. The first HK\$2,000,000 of assessable profits of this subsidiary are taxed at 8.25% and the remaining assessable profits of this subsidiary are taxed at 16.5% (2020: No Hong Kong profits tax has been provided as the subsidiaries incorporated in Hong Kong have no assessable profits during the period).

Subsidiaries incorporated in the PRC are subjected to a tax rate of 25% for the six months ended 30 June 2021 and 2020 on the assessable profits arising in or derived from the PRC except certain subsidiaries have obtained an approval for enterprise income tax incentive that the project would be fully exempted from the PRC EIT for three years starting from the tax year in which the project recorded its first operating revenue, followed by a 50% tax reduction for the ensuing three years. Besides, certain PRC subsidiaries were entitled to a concessionary tax rate of 15% under the PRC's "Great Western Expansion" policy.

51

NOTES TO THE CONDENSED CONSOLIDATED INTERIM FINANCIAL INFORMATION

# **11 INCOME TAX EXPENSE** (Continued)

	Applicable tax rate Six months ended 30 June		
Subsidiaries	2021 (Unaudited)	2020 (Unaudited)	
Dongguan China Scivest Environmental Power Company Limited — phase 2 of its project	12.5%	0%	
Dongguan Eco-Tech Environmental Power Company Limited — phase 1 of its project — phase 2 of its project	25% 12.5%	12.5% 12.5%	
Zhanjiang Canvest Environmental Power Company Limited	12.5%	12.5%	
Qianxinan Canvest Environmental Power Company Limited (formerly known as "Qianxinanzhou Xingyi City Hongda Environmental Power Company Limited") — phase 1 of its project — phase 2 of its project	15% 7.5%	12.5% 12.5%	
Laibin Canvest Environmental Power Company Limited	7.5%	12.5%	
Zhongshan City Guangye Longcheng Environmental Company Limited — phase 1 of its project	12.5%	12.5%	
Beiliu Canvest Environmental Power Company Limited	7.5%	0%	
Lufeng Canvest Environmental Power Company Limited	12.5%	0%	
Xinfeng Canvest Environmental Power Company Limited	0%	0%	
Xinyi Canvest Environmental Power Company Limited	0%	0%	
Maoming Canvest Environmental Power Company Limited	0%	0%	
Zaozhuang Zhongke Environmental Energy Company Limited	0%	0%	
Zaozhuang Canvest Environmental Company Limited	0%	25%	
Shaoguan Canvest Environmental Power Company Limited	0%	25%	
Xuwen Canvest Environmental Power Company Limited	0%	25%	
Dehong Canvest Environmental Power Company Limited	0%	25%	
Yingkou Canvest Power Environmental Company Limited	0%	25%	
Baoding Canvest Kewei Environmental Power Company Limited	0%	25%	
Qingyuan City Zhongtian New Energy Company Limited	0%	25%	

## **12 EARNINGS PER SHARE**

### (a) Basic

The calculation of basic earnings per share is based on the Group's profit attributable to equity holders of the Company and weighted average number of ordinary shares in issue, excluding treasury shares and shares held under Share Award Scheme, during the period.

	Six months ended 30 June	
	2021	2020
	(Unaudited)	(Unaudited)
Profit attributable to equity holders of the Company		
(HK\$'000)	616,091	451,688
Weighted average number of ordinary shares in issue		
(thousand shares)	2,429,441	2,429,441
Basic earnings per share (HK cents)	25.4	18.6

### (b) Diluted

Diluted earnings per share is calculated by adjusting the weighted average number of ordinary shares outstanding to assume conversion of all dilutive potential ordinary shares.

The Company has one category of dilutive potential ordinary share: share options (2020: same). For the share options, a calculation was performed to determine the number of shares that could have been acquired at fair value (determined as the average market price of the Company's shares for the period) based on the monetary value of the subscription rights attached to the outstanding share options. The number of shares calculated as above is compared with the number of shares that would have been issued assuming the exercise of the share options.

Diluted earnings per share for the six months ended 30 June 2021 and 2020 are the same as the basic earnings per share as the conversion of potential ordinary shares in relation to the outstanding share options would have an anti-dilutive effect on the basic earnings per share.

### **13 DIVIDENDS**

The Board has resolved to declare an interim dividend of HK5.0 cents per ordinary share for the six months ended 30 June 2021 (six months ended 30 June 2020: HK3.7 cents per ordinary share), payable on Monday, 18 October 2021 to shareholders whose names appear on the register of members of the Company on Friday, 17 September 2021. The interim dividend, amounting to HK\$121,977,000 (six months ended 30 June 2020: HK\$90,264,000), has not been recognised as a dividend payable in the condensed consolidated interim financial information. The amount of interim dividend declared for the six months ended 30 June 2021 was calculated based on the number of ordinary shares in issue at the date of approval for issue of the condensed consolidated interim financial information (i.e. 24 August 2021).

The final dividend of HK4.9 cents per ordinary share for the year ended 31 December 2020 (for the year ended 31 December 2019: HK4.1 cents per ordinary share) has been approved by the shareholders at the annual general meeting of the Company held on Friday, 18 June 2021, and was subsequently paid on Friday, 16 July 2021. The final dividends for the year ended 31 December 2020, amounting to HK\$119,538,000, have been recognised as dividends payable as at 30 June 2021.

.....

NOTES TO THE CONDENSED CONSOLIDATED INTERIM FINANCIAL INFORMATION

# **14 RIGHT-OF-USE ASSETS**

1 1 1 1 1 1 1 1 1 1 1 1

	Land use right HK\$'000	Office premises HK\$'000	<b>Total</b> HK\$'000
For the six months ended 30 June 2021 (Unaudited)			
Opening net book amount as at 1 January 2021	162,591	2,772	165,363
Additions		12,714	12,714
Amortisation (Note 7)	(2,357)	(3,302)	(5,659)
Currency translation differences	1,856	_	1,856
Closing net book amount as at 30 June 2021	162,090	12,184	174,274
For the six months ended 30 June 2020 (Unaudited)			
Opening net book amount as at	420.000	0.425	120.200
1 January 2020	129,863	9,425	139,288
Amortisation (Note 7) Currency translation differences	(1,707) (2,486)	(3,326)	(5,033) (2,486)
currency translation differences	(2,400)		(2,400)
Closing net book amount as at			
30 June 2020	125,670	6,099	131,769

# **15 PROPERTY, PLANT AND EQUIPMENT**

For the six months ended 30 June 2021 (Unaudited)	
Opening net book amount as at 1 January 2021	1,313,342
Additions	50,518
Acquisition of subsidiaries (Note 28)	1,163
Disposals	(64
Disposal of a subsidiary (Note 29)	(28
Depreciation (Note 7)	(68,182
Currency translation differences	14,95
Closing net book amount as at 30 June 2021	1,311,70
For the six months ended 30 June 2020 (Unaudited)	
Opening net book amount as at 1 January 2020	1,305,36
Additions	12,629
Acquisition of a subsidiary	2,219
Disposals	(1,260
Depreciation (Note 7)	(62,893
Currency translation differences	(19,66

# **16 INTANGIBLE ASSETS**

	<b>Goodwill</b> HK\$'000	Concession rights HK\$'000	Contract backlog HK\$'000	Brand name HK\$'000	<b>Total</b> HK\$′000
For the six months ended 30 June 2021 (Unaudited)					
Opening net book amount as at					
1 January 2021	218,539	10,263,681	554	15,653	10,498,427
Additions for BOT arrangements		1,089,166			1,089,166
Acquisition of subsidiaries (Note 28)	8,869	26,753			35,622
Amortisation (Note 7)		(206,636)	(560)	(607)	(207,803)
Currency translation differences	2,377	118,728	6	177	121,288
Closing net book amount as at				12 000	
30 June 2021	229,785	11,291,692	_	15,223	11,536,700
For the six months ended 30 June 2020					
(Unaudited)					
Opening net book amount as at					
1 January 2020	205,314	6,885,238	5,730	15,837	7,112,119
Additions for BOT arrangements	_	926,835	_	_	926,835
Acquisition of a subsidiary	_	532,836	_	_	532,836
Amortisation (Note 7)	_	(125,419)	(2,577)	(560)	(128,556)
Currency translation differences	(3,954)	(149,264)	(89)	(300)	(153,607)
Closing net book amount as at	201 202	0.070.000	2.004	14 077	0.200.627
30 June 2020	201,360	8,070,226	3,064	14,977	8,289,627

55

NOTES TO THE CONDENSED CONSOLIDATED INTERIM FINANCIAL INFORMATION

# 17 TRADE AND BILLS RECEIVABLES, OTHER RECEIVABLES, DEPOSITS AND PREPAYMENTS

	As at 30 June 2021 (Unaudited) HK\$'000	As at 31 December 2020 (Audited) HK\$'000
Non-current assets		
Deposits	31,403	—
Prepayments for property, plant and equipment and concession rights Other prepayments	1,820,035 1,650	648,373 2,016
	1,853,088	650,389
<b>Current assets</b> Trade and bills receivables — Bills receivable — Trade receivables — Less: Impairment of trade receivables	4,831 934,886 (3,507)	4,532 694,499 —
	936,210	699,031
Other receivables, deposits and prepayments — Deposits and prepayments — Other receivables (Note) — Value-added tax recoverable — Less: Impairment of other receivables	93,706 270,836 460,235 (18,000)	53,918 237,801 382,912 ——
	1,742,987	1,373,662
	3,596,075	2,024,051

Note: In 2019, the Group has entered into an agreement with an entity which is ultimately controlled by the Shanghai municipal government ("Entity"). Pursuant to the terms of the agreement, this Entity shall reimburse the sum paid by the Group for obtaining the shares of Shanghai Shengong Environmental Protection Engineering Co., Ltd. (上海神工 環保股份有限公司) and Shanghai Baoshan Shengong Domestic Waste Treatment Company Limited (上海寶山神工生 活廢物處置有限公司). As at 30 June 2021, related payments of RMB105,443,000 (equivalent to HK\$126,721,000) (31 December 2020: RMB105,013,000 (equivalent to HK\$124,776,000)) was paid by the Group and was recorded in "Other receivables".

Other than balance mentioned above, as at 30 June 2021, the balance mainly includes refundable tender deposits for potential projects and VAT refund (31 December 2020: same).

The Group determines the provision for expected credit losses by grouping together trade and bills receivables with similar credit risk characteristics and collectively assessing them for likelihood of recovery, taking into account prevailing economic conditions. For trade and bills receivables which are long overdue with significant balances, they are assessed individually for impairment allowance. Impairment allowance of HK\$3,507,000 was provided as at 30 June 2021 while the impairment allowance was assessed to be minimal as at 31 December 2020.

# 17 TRADE AND BILLS RECEIVABLES, OTHER RECEIVABLES, DEPOSITS AND PREPAYMENTS (Continued)

The expected credit loss of receivables from power sales is close to zero as there were no history of default with the grid companies in the past and Renewable National Subsidies is funded by the Renewable Energy Development Fund set up and administered by the Ministry of Finance of the PRC.

The credit period granted by the Group is generally 30 days. The maturity of the bills receivable is within 6 months.

The ageing analysis of trade receivables, net of impairment, as at the end of the reporting period, based on invoice date, is as follows:

	As at 30 June 2021 (Unaudited) HK\$'000	As at 31 December 2020 (Audited) HK\$'000
Up to 1 month 1 to 3 months 3 to 6 months Over 6 months	465,391 127,384 49,820 93,965	365,917 96,409 32,984 40,809
Unbilled receivables (Note)	736,560 194,819 931,379	536,119 158,380 694,499

Note: Unbilled receivables mainly include government on-grid tariff subsidy receivables for certain projects which will be billed and settled upon the successful completion of government administrative procedures to register the projects pursuant to Notice on Relevant Review Work on the Projects List of Renewable Energy Power Generation Subsidies (關於開展可再生能源發電補貼項目清單審核有關工作的通知) announced by the Ministry of Finance of the PRC.

If there is no significant increase in credit risk since initial recognition, impairment on other receivables is measured at 12-month expected credit losses. If a significant increase in credit risk has occurred, then impairment is measured as lifetime expected credit losses. As at 30 June 2021, the impairment was assessed to be HK\$18,000,000 in respect of other receivables, while the provision for impairment was assessed to be minimal as at 31 December 2020.

# **18 RECEIVABLES UNDER SERVICE CONCESSION ARRANGEMENTS**

Certain subsidiaries of the Group entered into service concession arrangements with the local government authorities in the PRC (the "grantors"). Pursuant to the service concession arrangements, the Group has to design, construct, operate and manage WTE projects in the PRC for specific periods. The following is the summarised information of the contract asset component (receivables under service concession arrangements) with respect to the Group's service concession arrangements:

	As at 30 June 2021 (Unaudited) HK\$'000	As at 31 December 2020 (Audited) HK\$'000
Receivables under service concession arrangements	1,968,372	1,836,244
— Non-current asset	168,021	164,189
— Current asset	2,136,393	2,000,433

The amounts are not yet due for payment and will be settled by revenue to be generated during the operating periods of the service concession arrangements. All of these contract assets are considered to have low risk of default as the counterparties are government authorities and able to meet its contractual cash flow obligations. Therefore, the expected credit loss is considered to be minimal.

# **19 RESTRICTED DEPOSITS**

	As at	As at
	30 June	31 December
	2021	2020
	(Unaudited)	(Audited)
	HK\$'000	HK\$'000
Restricted deposits, denominated in RMB	42,427	46,252

As at 30 June 2021, restricted deposits represent deposits pledged for service concession arrangements in relation to various WTE plants in the PRC. The effective interest rate on restricted bank deposits is 1.56%–2.75% per annum (31 December 2020: 0.3%–2.07%).

# 20 SHARE CAPITAL AND RESERVES

(a) Share capital

	Number of shares	Total HK\$'000
Ordinary shares of HK\$0.01 each <b>Authorised:</b> At 31 December 2020, 1 January 2021 and 30 June 2021	5,000,000,000	50,000
<b>Issued and fully paid:</b> At 31 December 2020, 1 January 2021 and 30 June 2021	2,439,541,169	24,395

### (b) Share options

On 24 April 2015, the Board of the Company has granted share options to certain employees, officers and directors of the Company or any of its subsidiaries to subscribe for a total of 3,000,000 ordinary shares of the Company under the Share Option Scheme adopted on 7 December 2014. The acceptance of the grant of the share option can be made with a payment of HK\$1 from the grantees. All share options granted were accepted. All share options granted under the Share Option Scheme are exercisable in whole or in part within 10 years from the date of grant. The details of the share options granted are as follows:

	Number of share options granted	3,000,000
—	Exercise price	HK\$4.39 per share
	Share option life	10 years
—	Exercisable period	24 April 2015 to 23 April 2025

No share option granted was exercised since the date of grant to 30 June 2021. There were 500,000 share options lapsed during the six months ended 30 June 2021 (six months ended 30 June 2020: nil). As at 30 June 2021, a total of 2,500,000 (31 December 2020: 3,000,000) share options under the Share Option Scheme remained outstanding.

### (c) Share Award Scheme

On 3 May 2019 (the "Adoption Date"), the Company adopted the Share Award Scheme to recognise the contributions by Eligible Persons, including employees and directors of companies within the Group, and to give incentives to them in order to retain them for the continuing operation and development of the Group, and to attract suitable personnel for further development of the Group. Subject to any early termination as may be determined by the Board of the Company, the Share Award Scheme is valid and effective for 10 years from the adoption date.

The Company established a trust to purchase shares of the Company and hold them in trust for the benefit of Eligible Persons. Pursuant to the rules of the Share Award Scheme, the Company has appointed a trustee, Bank of Communications Trustee Limited, to administrate the Share Award Scheme and the funds and properties held under the trust during the award period.

On 17 July 2019, 10,100,000 ordinary shares were purchased under the Share Award Scheme at a consideration of HK\$37,513,000.

No shares were granted by the Company under the Share Award Scheme from the Adoption Date to the date of approval for issue of this condensed consolidated interim financial information.

59

#### NOTES TO THE CONDENSED CONSOLIDATED INTERIM FINANCIAL INFORMATION

# **21 BANK BORROWINGS**

	As at 30 June 2021 (Unaudited)	As at 31 December 2020 (Audited)
	HK\$'000	HK\$'000
At variable interest rate		
Bank borrowings, secured	11,276,311	9,180,284
Less: Amount included under non-current liabilities	(10,354,005)	(8,357,650)
Amount included under current liabilities	922,306	822,634

As at 30 June 2021, bank borrowings are secured by rights to collect revenue from power sales, waste handling services and environmental hygiene services, property, plant and equipment, intangible assets and corporate guarantees (31 December 2020: right to collect revenue from power sales and waste handling services, property, plant and equipment, intangible assets and corporate guarantees).

# 22 LEASE LIABILITIES

	As at 30 June 2021 (Unaudited) HK\$'000	As at 31 December 2020 (Audited) HK\$'000
Lease liabilities Less: Amount included under current liabilities	12,433 (6,416)	1,073 (1,073)
Amount included under non-current liabilities	6,017	_

During the six months ended 30 June 2021, total cash outflow for leases was included in the interim condensed consolidated statement of cash flows in (a) interest paid under "financing activities" of HK\$24,000 (six months ended 30 June 2020: HK\$138,000), (b) payment for short-term and low-value assets leases of HK\$5,291,000 (six months ended 30 June 2020: HK\$4,685,000) under "operating activities", and (c) principal elements of lease payments of HK\$3,199,000 (six months ended 30 June 2020: HK\$3,361,000) under "financing activities".

# 23 DEFERRED GOVERNMENT GRANTS

	As at	As at
	30 June	31 December
	2021	2020
	(Unaudited)	(Audited)
	HK\$'000	HK\$'000
Deferred government grants	209,234	211,228
Less: Amount included under current liabilities	(8,823)	(8,723)
Amount included under non-current liabilities	200,411	202,505

The government grants was recognised as deferred income when received and amortised to profit or loss on a systematic basis over the concession period of the WTE projects.

# 24 TRADE AND OTHER PAYABLES

	As at 30 June 2021 (Unaudited) HK\$'000	As at 31 December 2020 (Audited) HK\$'000
Trade payables Dividend payable (Note 13) Accruals and other payables (Note)	195,233 119,538 1,289,379 1,604,150	185,831 

Note: Accruals and other payables, which are current in nature, mainly include accrued staff costs and other staff benefits, construction payables and VAT payables.

61

#### NOTES TO THE CONDENSED CONSOLIDATED INTERIM FINANCIAL INFORMATION

# 24 TRADE AND OTHER PAYABLES (Continued)

The ageing analysis of trade payables based on invoice date is as follows:

	As at 30 June 2021 (Unaudited) HK\$'000	As at 31 December 2020 (Audited) HK\$'000
Up to 1 month 1 to 2 months 2 to 3 months Over 3 months	158,882 10,726 5,994 19,631	149,993 9,577 6,507 19,754
	195,233	185,831

# 25 COMMITMENTS

**Capital commitments** 

	As at 30 June 2021 (Unaudited) HK\$'000	As at 31 December 2020 (Audited) HK\$'000
Authorised but not contracted to: Construction cost for BOT	3,349,696	2,848,813
<b>Contracted but not provided for:</b> Construction cost for BOT Purchase of properties	4,164,604 225,000 4,389,604	4,650,737 — 4,650,737

As at 30 June 2021, capital injection commitments to associates and a joint venture amounted to HK\$144,945,000 (31 December 2020: HK\$132,040,000) and HK\$32,392,000 (31 December 2020: HK\$32,844,000), respectively.

### **26 FINANCIAL GUARANTEES**

(a) As at 30 June 2021, there are certain corporate guarantees provided by certain subsidiaries of the Group for each other in respect of their borrowings (Note 21) amounting to HK\$8,321,951,000 (31 December 2020: HK\$6,705,293,000).

- (b) The Group holds 49% equity interest in Dongguan Xindongyuan Environmental Investment Company Limited ("Dongguan Xindongyuan"), and accounted for as an associate in the interim condensed consolidated balance sheet, which holds 30% equity interest in Dongguan Xindongqing Environmental Investment Company Limited ("Dongguan Xindongqing"). As at 30 June 2021, the Group provided a guarantee of RMB32,340,000 (equivalent to HK\$38,866,000) for bank loans of Dongguan Xindongqing (31 December 2020: RMB32,340,000 (equivalent to HK\$38,426,000)).
- (c) On 6 July 2020, Jianyang Canvest Environmental Power Company Limited ("Jianyang Canvest") (a joint venture with 50% equity held by the Group and 50% by Jianyang Lujiang Biochemical Co., Ltd. ("Jianyang Lujiang")) entered into Loan Agreement with Zhongxin sub-branch of Dongguan Rural Commercial Bank Co., Ltd. ("DRC Bank"), pursuant to which DRC Bank provided Jianyang Canvest with a loan facility in an aggregate amount of RMB700,000,000 with a term of not more than 180 months for the development and construction of the Jianyang WTE plant.

Canvest Kewei Environmental Investment (Guangdong) Company Limited ("Kewei"), an indirect wholly-owned subsidiary of the Company, together with the ultimate beneficial owner of Jianyang Lujiang and his spouse, entered into a joint and several guarantee agreement with DRC Bank, pursuant to which each of Kewei, the ultimate beneficial owner of Jianyang Lujiang and his spouse, agreed to provide Jianyang Canvest a guarantee in the aggregate amount of not exceeding RMB700,000,000. The term of the guarantee is from the effective date of the loan agreement to the end date of an additional three years. Further, the shares representing 50% equity of Jianyang Canvest held by Jianyang Lujiang will also be pledged to DRC Bank until the date of the loan is fully repaid. This guarantee agreement remains effective as at 30 June 2021 and 31 December 2020.

(d) The Group holds 40% equity interest in Huizhou City Zhongzhou Environmental Resources Company Limited ("Zhongzhou Environmental"), and accounted for as an associate in the interim condensed consolidated balance sheet. As at 30 June 2021, the Group, together with other shareholders of Zhongzhou Environmental, provided a joint and several guarantee in the aggregate amount of not exceeding of RMB90,000,000 (equivalent to HK\$108,162,000) for bank loan of Zhongzhou Environmental (31 December 2020: RMB90,000,000 (equivalent to HK\$106,938,000)).

Other than abovementioned, the Group did not have any other significant contingent liabilities as at 30 June 2021 and 31 December 2020.

### 27 RELATED PARTY TRANSACTIONS

### (a) Transactions with related parties

(i) During the six months ended 30 June 2021, the Group paid rental and related expenses, based on terms that were mutually agreed by both parties, of HK\$3,812,000 for office to a related party which was controlled by Mr. Lai Chun Tung (the Executive Director of the Company) and a close member of his family (six months ended 30 June 2020: HK\$3,609,000).

- (ii) During the six months ended 30 June 2021, fly ash treatment services provided by an associate to the Group amounted to HK\$11,597,000 (six months ended 30 June 2020: HK\$36,294,000). As at 30 June 2021, included in "Trade payables" are fly ash treatment fee payables of HK\$11,920,000 (31 December 2020: HK\$37,654,000) due to this associate, which are unsecured, interest-free and repayable on credit terms of 10 days after invoices received.
- (iii) As at 30 June 2021, a shareholder's loan of HK\$75,113,000 (31 December 2020: HK\$118,820,000) was due from Dongguan Xindongyuan, and is unsecured and interest-bearing at the rate announced by the People's Bank of China and included in "Interests in associates and a joint venture" in the interim condensed consolidated balance sheet. For the six months ended 30 June 2021, interest income of HK\$2,483,000 is recognised (six months ended 30 June 2020: HK\$2,595,000) (Note 10). As at 30 June 2021, included in "Other receivables" is interest receivable of HK\$2,638,000 (31 December 2020: nil) due from this associate, which is unsecured, interest-free and repayable guarterly.
- (iv) During the six months ended 30 June 2021, sales of bottom ash to an associate amounted to HK\$2,575,000 (six months ended 30 June 2020: not applicable). As at 30 June 2021, included in "Other receivables" are receivables of HK\$433,000 (31 December 2020: HK\$935,000) due from this associate, which are unsecured, interest-free and repayable on tenth of next month according to the credit terms.

Other than those disclosed above and elsewhere in this report, the Group did not have any transaction with its related parties during the six months ended 30 June 2021 and 2020.

### (b) Key management compensation

Key management includes directors and senior management. The compensation paid or payable to key management for employee services is shown below:

	Six months ended 30 June	
	2021	2020
	(Unaudited)	(Unaudited)
	HK\$'000	HK\$'000
Wages and salaries	8,638	7,613
Pension costs — defined contribution plans	147	56
Welfare and other expenses	1,043	908
Total	9,828	8,577

### **28 BUSINESS COMBINATION**

### (a) Acquisition of Xinlibo

In January 2021, the Group entered into an agreement in relation to the acquisition of 70% equity interest in Xinlibo at a consideration of RMB300,000 (equivalent to HK\$359,000). This transaction was completed on 1 February 2021 and Xinlibo became a non-wholly owned subsidiary of the Group.

Xinlibo owns the management rights of certain carparks located in Tongling City, Anhui Province and this acquisition enable the Group to expand its market share in smart car parking solution industry.

The following table summarises the consideration paid for the acquisition and the fair value of assets acquired and liabilities assumed at the acquisition date.

	At acquisition date HK\$'000
Consideration paid/payable	359
Recognised amounts of identifiable assets acquired and liabilities assumed	
Cash and cash equivalents	88
Intangible assets — concession rights (Note 16)	2,515
Property, plant and equipment (Note 15)	120
Other receivables, deposits and prepayments	76
Trade and other payables	(1,657)
Deferred income tax liabilities	(629)
Non-controlling interests	(154)
Total identifiable net assets	359

Acquisition-related costs of HK\$18,000 have been charged to general and administrative expenses in the interim condensed consolidated statement of profit or loss for the six months ended 30 June 2021.

The net cash flow in relation to the acquisition of Xinlibo is as follows:

	HK\$'000
Outflow of cash to acquisition, net of cash and cash equivalents acquired Consideration paid during the period Less: Cash and cash equivalents acquired	359 (88)
Net cash outflow — investing activities	271

### 28 BUSINESS COMBINATION (Continued)

### (a) Acquisition of Xinlibo (Continued)

No revenue was included in the interim condensed consolidated statement of profit or loss for the period from 1 February 2021 to 30 June 2021 contributed by Xinlibo. Xinlibo incurred loss of HK\$315,000 over the same period.

Had Xinlibo been consolidated from 1 January 2021, the interim condensed consolidated statement of profit or loss of the Group would show pro-forma revenue of HK\$2,695,248,000 and profit of HK\$619,648,000 for the six months ended 30 June 2021.

### (b) Acquisition of Kaixiang Network

In May 2021, the Group entered into an agreement in relation to the acquisition of 100% equity interest in Kaixiang Network at a consideration of RMB21,700,000 (equivalent to HK\$26,450,000) with a vendor, a close family member of the Group's key management personnel. This transaction was completed on 31 May 2021 and Kaixiang Network becomes a wholly-owned subsidiary of the Group.

Kaixiang Network owns the management right of certain carparks located in Dongguan City, Guangdong Province and this acquisition enable the Group to expand its market share in smart car parking solution industry.

The following table summarises the consideration paid for the acquisition and the fair value of assets acquired and liabilities assumed at the acquisition date.

	At acquisition date HK\$'000
Consideration paid/payable	26,450
Recognised amounts of identifiable assets acquired and liabilities assumed	
Cash and cash equivalents	1,236
Intangible assets — concession rights (Note 16)	24,238
— goodwill (Note 16)	8,869
Property, plant and equipment (Note 15)	1,043
Other receivables, deposits and prepayments	4,625
Trade and other payables	(7,502)
Deferred income tax liabilities	(6,059)
Total identifiable net assets	26,450

Acquisition-related costs of HK\$152,000 have been charged to general and administrative expenses in the interim condensed consolidated statement of profit or loss for the six months ended 30 June 2021.

The goodwill is attributable to the workforce and industry experience of the acquired business. It will not be deductible for tax purposes.

# 28 BUSINESS COMBINATION (Continued)

### (b) Acquisition of Kaixiang Network (Continued)

The net cash flow in relation to the acquisition of Kaixiang Network is as follows:

	НК\$'000
Outflow of cash to acquisition, net of cash and cash equivalents acquired Consideration paid/payable Less: Cash and cash equivalents acquired Unpaid balance	26,450 (1,236) (11,903)
Net cash outflow — investing activities	13,311

The revenue included in the interim condensed consolidated statement of profit or loss for the period from 1 June 2021 to 30 June 2021 contributed by Kaixiang Network was HK\$814,000. Kaixiang Network incurred loss of HK\$22,000 over the same period.

Had Kaixiang Network been consolidated from 1 January 2021, the interim condensed consolidated statement of profit or loss of the Group would show pro-forma revenue of HK\$2,700,441,000 and profit of HK\$619,970,000 for the six months ended 30 June 2021.

## 29 DISPOSAL OF A SUBSIDIARY

On 18 December 2020, the Group entered into an equity transfer agreement with Guangdong Deji Environment Development Company Limited (廣東德濟環境發展有限公司), pursuant to which the Group agreed to dispose of 59.5% equity interest in Canvest Guoye at a consideration of RMB30,235,000 (including reimbursements) (equivalent to HK\$36,336,000). Canvest Guoye owns a concession right to construct a plant to process industrial waste at Jieyang Dananhai Petrochemical Industrial Park, Jieyang City, Guangdong Province.

67

NOTES TO THE CONDENSED CONSOLIDATED INTERIM FINANCIAL INFORMATION

# 29 DISPOSAL OF A SUBSIDIARY (Continued)

On 30 June 2021, the control was transferred and Canvest Guoye ceased to be a subsidiary of the Group. Upon the completion of the disposal, the Group retained 25.5% equity interests in Canvest Guoye and these interests are recognised as "interests in associates".

	At the date of control transferred HK\$'000
Cash consideration received/receivable Interest in an associate retained subsequent to disposal	36,336 15,572
	51,908
Carrying amount of net assets and liabilities which control was lost: Property, plant and equipment (Note 15) Non-current deposits and prepayments Other receivables, deposits and prepayment Cash and cash equivalents Trade and other payables Non-controlling interests	28 59,489 78 894 (1,202) (8,889)
Cumulative exchange reserve of the net assets of the subsidiary reclassified from equity to profit or loss on loss of control of a subsidiary Gain on disposal	50,398 (336) 1,846 51,908

The net cash flow in relation of the disposal of Canvest Guoye is as follows:

	HK\$'000
Inflow of cash from disposal, net of cash and cash equivalents disposed of Cash consideration received/receivable Less: Cash and cash equivalents disposed of Consideration received in the prior year Unreceived balance	36,336 (894) (1,202) (24,318)
Net cash inflow — investing activities	9,922

# **30 EVENTS AFTER THE BALANCE SHEET DATE**

In July 2021, the Group was awarded the concession rights in relation to the WTE plant located in Yi County, Hebei Province. The total daily municipal solid waste processing capacity of this plant shall be 800 tonnes.

# **OTHER INFORMATION**

The Company adopted a share option scheme on 7 December 2014. On 24 April 2015, the Company has granted a total of 3,000,000 share options to the eligible participants of the Company. Please refer to the Company's announcement dated 24 April 2015, the Company's 2015–2020 annual report and Note 20 to the condensed consolidated interim financial information for further details.

Name or category of participant	Outstanding as at 1 January 2021	Granted during the period	Exercised during the period	Lapsed during the period	Cancelled during the period		Date of grant of share options	Exercise period of share options*	Exercise price of share options** HK <b>\$</b> per share
<b>Directors</b> Ms. Loretta Lee	250,000	_	_	_	-	250,000	24 April 2015	24 April 2015 to 23 April 2025	4.39
Mr. Yuan Guozhen	250,000		_	_	_	250,000	24 April 2015	24 April 2015 to 23 April 2025	4.39
Mr. CT Lai	250,000	_	_	_	_	250,000	24 April 2015	24 April 2015 to 23 April 2025	4.39
Subtotal	750,000				_	750,000			
Other employees working under continuous employment contracts									
In aggregate	2,250,000		_	500,000	_	1,750,000	24 April 2015	24 April 2015 to 23 April 2025	4.39
Total	3,000,000	_	_	500,000	_	2,500,000			

\* The vesting period of the share options is from the date of the grant until the commencement of the exercise period.

\*\* The number and/or exercise price of the share options is/are subject to adjustment in the case of rights or bonus issues, or other changes in the Company's share capital.

\*\*\* The closing price of the Shares immediately before the date of grant of such share options was HK\$4.39 per share.

The number of shares available for issue under the Share Option Scheme is 197,000,000 Shares, representing 8.08%, 8.08%, 8.08% and 8.08% of the issued share capital of the Company as at the date of the Company's 2020 annual report, as at 30 June 2021, the interim results announcement date (i.e. 24 August 2021) and as at the date of this interim report, respectively.

**OTHER INFORMATION** 

### SHARE AWARD SCHEME

The Company has adopted the Share Award Scheme on 3 May 2019 to recognise the contributions by certain employees, consultants or advisers (collectively, the "Eligible Persons"). Subject to any early termination as may be determined by the Board pursuant to the rules of the Share Award Scheme, the Share Award Scheme shall be valid and effective for a term of 10 years commencing on the adoption date. The maximum number of Shares which may be awarded to an Eligible Person under the Share Award Scheme shall not exceed 1% of the issued share capital of the Company from time to time. The Board shall not make any further award of awarded shares which will result in the nominal value of the Shares awarded under the Share Award Scheme exceeding 10% of the issued share capital of the Company from time to time. Please refer to the announcement of the Company dated 3 May 2019 for further details. On 17 July 2019, the Trustee purchased an aggregate of 10,100,000 Shares from Wise Power Investment Limited for the purpose of the Share Award Scheme. The Shares are held by the Trustee for the benefit of the Eligible Persons under the Trust. No Shares was granted or vested under Share Award Scheme as at 30 June 2021, the date of the interim results announcement (i.e. 24 August 2021) and the date of this interim report. Please refer to the announcement of the Company dated 17 July 2019 for further details.

# DIRECTORS' INTERESTS IN SHARES, UNDERLYING SHARES AND SHORT POSITIONS

As at 30 June 2021, the interests or short positions of the Directors and chief executives of the Company in the shares, underlying shares of the Company and any of its associated corporations (within the meaning of Part XV of the Securities and Futures Ordinance (Chapter 571 of the Laws of Hong Kong) (the "SFO") which (i) were notified to the Company and the Hong Kong Stock Exchange pursuant to Divisions 7 and 8 of Part XV of SFO (including interests or short positions which they were taken or deemed to have under such provisions of SFO); or (ii) were recorded in the register required to be kept by the Company under Section 352 of SFO; or (iii) were required by the Model Code for Securities Transactions by Directors of Listed Companies to be notified to the Company and the Hong Kong Stock Exchange, were as follows:

#### (1) Long positions in shares of the Company

_	Number of Shares/Underlying Shares Held						
Name of Director	Personal interest	Number of underlying shares held under equity derivatives <sup>(2)</sup>	Spouse	Founder of a discretionary trust <sup>(1</sup>	Beneficiary of	Total interests <sup>(4)</sup>	Total interests as % of the issued share
	Interest	uerivatives	Interests	trust		Interests	capital
Ms. Loretta Lee	1,376,000	250,000	250,000	1,335,615,837	_	1,337,491,837	54.8%
Mr. KM Lai	_	—	10,000,000	1,335,615,837	—	1,345,615,837	55.2%
Mr. Yuan Guozhen	_	250,000	357,000	_	_	607,000	0.02%
Mr. CT Lai	_	250,000 <sup>(3)</sup>	1,626,000	_	1,335,615,837	1,337,491,837	54.8%
Professor Sha Zhenquan	100,000	—	_	_	_	100,000	0.0%
Mr. Chung Kwok Nam	80,000	_	_	_	_	80,000	0.0%

### **OTHER INFORMATION**

#### Notes:

1. The entire issued share capital of Best Approach is directly and indirectly held by VISTA Co, whose entire issued share capital held by HSBC International Trustee Limited as trustee of the Harvest VISTA Trust, a trust with Mr. KM Lai and Ms. Loretta Lee as founders and established in accordance with the laws of the BVI. The discretionary beneficiaries of the Harvest VISTA Trust include Mr. KM Lai, Ms. Loretta Lee and the personal trust of Ms. Loretta Lee (the beneficiaries of which are Ms. Loretta Lee and her immediate family members).

- 2. Details of share options held by the directors are shown in page 68.
- 3. These represent the 250,000 share options held by Mr. CT Lai.
- 4. Both Ms. Loretta Lee and Mr. CT Lai are Directors. Under the SFO, if a director's spouse is himself a director or chief executive of the listed corporation concerned, the director need not aggregate his interest. As such, in his capacity as a Director, Mr. CT Lai is not required to aggregate the interests of Ms. Loretta Lee under the SFO. However, Mr. CT Lai is still required to aggregate the interest of Ms. Loretta Lee in determining whether he falls under the definition of "substantial shareholders" under the SFO.

### (2) Long position in the ordinary shares of associated corporation

Name of Director	Name of associated corporation	Approximate percentage of interest		
Ms. Loretta Lee <sup>(1)</sup>	Best Approach	100.0%		
Mr. KM Lai <sup>(1)</sup>	Best Approach	100.0%		

Note:

<sup>1.</sup> The entire issued share capital of Best Approach is directly and indirectly held by VISTA Co, whose entire issued share capital is held by HSBC International Trustee Limited as trustee of the Harvest VISTA Trust, a trust with Mr. KM Lai and Ms. Loretta Lee as founders and established in accordance with the laws of the BVI. The discretionary beneficiaries of the Harvest VISTA Trust include Mr. KM Lai, Ms. Loretta Lee and the personal trust of Ms. Loretta Lee (the beneficiaries of which are Ms. Loretta Lee and her immediate family members).

## SUBSTANTIAL SHAREHOLDERS' INTERESTS IN SHARES, UNDERLYING SHARES AND SHORT POSITIONS

So far as is known to the Directors or chief executives of the Company, as at 30 June 2021, the interests or short positions of substantial shareholders (other than Directors or the chief executives of the Company) in the shares or underlying shares of the Company which (i) would fall to be disclosed to the Company under the provision of Division 2 and 3 of Part XV of SFO; or (ii) were recorded in the register required to be kept by the Company under Section 336 of SFO or, who are directly or indirectly, interested in 10% or more of the nominal value of any class of share capital carrying rights to vote in all circumstances at general meetings of any other member of the Group were as follows:

#### (1) The Company

Name of Shareholder	Nature of Interest	Number of Shares Held	Number of Underlying Shares	Approximate Percentage of Shareholding
HSBC International Trust Limited	Trustee	1,335,615,837(1)	—	54.7%
VISTA Co	Interest of controlled corporation	1,335,615,837(2)	—	54.7%
Century Rise	Interest of controlled corporation	1,335,615,837(3)	—	54.7%
Best Approach	Beneficial owner	1,335,615,837	_	54.7%
AEP Green Power, Limited	Beneficial owner	138,305,678	-	5.7%
SIHL	Interest in controlled corporation	475,251,000(4)	_	19.5%
Shanghai Industrial Investment (Holdings) Company Limited	Interest in controlled corporation	475,251,000 <sup>(4)</sup>	_	19.5%
True Victor	Beneficial owner	475,251,000(4)		19.5%

#### Notes:

- 1. The entire issued share capital of Best Approach is directly and indirectly held by VISTA Co, whose entire issued share capital is held by HSBC International Trustee Limited as trustee of the Harvest VISTA Trust, a trust with Mr. KM Lai and Ms. Loretta Lee as founders and established in accordance with the laws of the BVI. The discretionary beneficiaries of the Harvest VISTA Trust include Mr. KM Lai, Ms. Loretta Lee and the personal trust of Ms. Loretta Lee (the beneficiaries of which are Ms. Loretta Lee and her immediate family members).
- VISTA Co holds 55% of the issued share capital of Best Approach and the entire issued share capital of Century Rise. Therefore, VISTA Co is deemed or taken to be interested in all our Shares held by Century Rise and Best Approach for the purposes of the SFO.
- 3. Century Rise holds 45% of the issued share capital of Best Approach. Therefore, Century Rise is deemed or taken to be interested in all our Shares held by Best Approach for the purposes of the SFO.
- 4. True Victor is an indirect wholly-owned subsidiary of SIHL.

**OTHER INFORMATION** 

#### **INTERESTS OF ANY OTHER PERSONS**

Save as disclosed in the foregoing, as at 30 June 2021, no other persons had informed the Company that they had any interests or short positions in the shares which (i) would fall to be disclosed to the Company under the provisions of Divisions 2 and 3 of Part XV of SFO; or (ii) were recorded in the register required to be kept by the Company under Section 336 of SFO.

#### **DISCLOSURE PURSUANT TO RULE 13.21 OF THE LISTING RULES**

On 17 July 2020, the Company (as borrower) entered into a facility agreement (the "Facility Agreement I") with a financial institution pursuant to which a term loan facility in the aggregate amount of HK\$1,938.0 million (with incremental facilities of up to a further HK\$1,170.0 million) with a term of 36 months has been granted to the Company. As at 30 June 2021 and as at the date of this interim report, the proceeds of HK\$1,938.0 million and the incremental proceeds of HK\$598.0 million have been fully utilized for the repayment of loans and general working capital. Pursuant to the Facility Agreement I, it shall constitute a mandatory prepayment event (among others) if Ms. Lee Wing Yee Loretta, Mr. Lai Kin Man and Mr. Lai Chun Tung and any trust established by any of them (collectively, "the Controlling Shareholders") collectively cease directly or indirectly to (i) have the power to (a) cast, or control the casting of, more than 35% of the maximum number of votes that might be cast at a general meeting of the Company; (b) appoint or nominate a larger number of seats on the board of directors of the Company than any other person or group; or (c) exercise the management control of the Company; (ii) hold beneficially at least 35% of the issued share capital of the Company; or (iii) be collectively the single largest shareholder of the Company. Please refer to the announcement of the Company dated 17 July 2020 for further details.

On 23 November 2020, the Company (as borrower) entered into a facility agreement (the "Facility Agreement II") with a financial institution pursuant to which a term loan facility in the aggregate amount of HK\$390.0 million due to expire in July 2023 has been granted to the Company. As at 30 June 2021 and as at the date of this interim report, the proceeds of HK\$390.0 million have been drawn down and will use for the Group's capital expenditure and general working capital. Pursuant to the Facility Agreement II, it shall constitute a mandatory prepayment event (among others) if the Controlling Shareholders collectively (i) cease directly or indirectly to own more than 35% or above of the total shares of the Company; or (ii) cease to be the single largest shareholder of the Company or lose management control in the Company. Please refer to the announcement of the Company dated 23 November 2020 for further details.

On 5 August 2021, the Company (as borrower) entered into a facility agreement (the "Facility Agreement III") with a financial institution pursuant to which a term loan facility in the aggregate amount of HK\$150.0 million for a term of 36 months from the date of drawdown has been granted to the Company. As at the date of this interim report, the proceeds of HK\$150.0 million have not been utilised. Pursuant to the Facility Agreement III, it shall constitute a mandatory prepayment event (among others) if the Controlling Shareholders collectively (i) cease directly or indirectly to own more than 35% or above of the total shares of the Company; or (ii) cease to be the single largest shareholder of the Company or lose management control in the Company. Please refer to the announcement of the Company dated 5 August 2021 for further details.

**OTHER INFORMATION** 

## PURCHASE, SALE OR REDEMPTION OF LISTED SECURITIES OF THE COMPANY

Neither the Company nor any of its subsidiaries has purchased, sold or redeemed any of the Company's listed securities for the six months ended 30 June 2021.

#### **PUBLIC FLOAT**

Based on the information that is available to the Company and to the knowledge of the Directors, they confirm that the Company has maintained at least 25% of the Company's total issued share capital held by the public for the six months ended 30 June 2021 and as at the date of this interim report.

#### **INTERIM DIVIDEND**

The Board has declared an interim dividend of HK5.0 cents (corresponding period in 2020: HK3.7 cents) per share payable in cash to Shareholders of the Company.

Interim dividend will be payable on or about Monday, 18 October 2021 to the Shareholders whose names appear on the register of members of the Company on Friday, 17 September 2021.

#### **CLOSURE OF REGISTER OF MEMBERS**

The Company's register of members will be closed from Wednesday, 15 September 2021 to Friday, 17 September 2021 (both days inclusive), during such period no transfer of Shares will be effected. To qualify for the interim dividend, all properly completed share transfer forms accompanied by the relevant share certificates must be lodged with the Company's branch share registrar and transfer office in Hong Kong, Tricor Investor Services Limited, at Level 54, Hopewell Centre, 183 Queen's Road East, Hong Kong for registration not later than 4:30 p.m. on Tuesday, 14 September 2021.

### **CORPORATE INFORMATION**

### **BOARD OF DIRECTORS**

#### **Executive Directors**

Ms. Lee Wing Yee Loretta (Chairlady and Executive Director) Mr. Lai Kin Man (Deputy Chairman and Executive Director) Mr. Yuan Guozhen (Chief Executive Officer and Executive Director) Mr. Lai Chun Tung (Executive Director)

#### **Non-Executive Directors**

Mr. Feng Jun Mr. Lui Ting Cheong Alexander

#### **Independent Non-executive Directors**

Professor Sha Zhenquan Mr. Chan Kam Kwan Jason Mr. Chung Wing Yin Mr. Chung Kwok Nam

#### **BOARD COMMITTEES**

Audit Committee Mr. Chan Kam Kwan Jason (Chairperson) Professor Sha Zhenquan Mr. Chung Wing Yin

#### **Remuneration Committee**

Professor Sha Zhenquan (Chairperson) Mr. Chan Kam Kwan Jason Mr. Chung Wing Yin

#### **Nomination Committee**

Mr. Chung Wing Yin (Chairperson) Professor Sha Zhenquan Mr. Chan Kam Kwan Jason

#### **Corporate Governance Committee**

Mr. Chan Kam Kwan Jason (Chairperson) Ms. Lee Wing Yee Loretta Professor Sha Zhenquan Mr. Chung Wing Yin

#### **COMPANY SECRETARY**

Ms. Wong Ling Fong Lisa (HKICPA)

#### AUTHORISED REPRESENTATIVES

Ms. Lee Wing Yee Loretta Ms. Wong Ling Fong Lisa

#### **AUDITORS**

PricewaterhouseCoopers Certified Public Accountants Registered Public Interest Entity Auditor

#### **LEGAL ADVISORS**

*as to Hong Kong law:* King & Wood Mallesons

*as to PRC law:* Jingtian & Gongcheng

as to BVI and Cayman Islands law: Maples and Calder

#### **PRINCIPAL BANKERS**

Dongguan Rural Commercial Bank Co. Ltd. The Hong Kong and Shanghai Banking Corporation Limited

#### **REGISTERED OFFICE**

PO Box 309, Ugland House, Grand Cayman, KY1-1104, Cayman Islands

### PRINCIPAL PLACE OF BUSINESS IN HONG KONG

Unit 6803B, 68/F., International Commerce Centre, 1 Austin Road West, Kowloon, Hong Kong

# PRINCIPAL PLACE OF BUSINESS IN PRC

Level 24, Canvest Tower, 2 San Yuan Road, Nan Cheng District, Dongguan City, Guangdong Province, PRC

**CORPORATE INFORMATION** 

# PRINCIPAL SHARE REGISTRAR AND TRANSFER OFFICE

Maples Fund Services (Cayman) Limited PO Box 1093, Boundary Hall, Cricket Square, Grand Cayman, KY1-1102, Cayman Islands

#### BRANCH SHARE REGISTRAR AND TRANSFER OFFICE IN HONG KONG

Tricor Investor Services Limited Level 54, Hopewell Centre, 183 Queen's Road East, Hong Kong

### INVESTOR RELATIONS

E-mail : info@canvest.com.hk Telephone: (852) 2668 6596 Facsimile : (852) 2668 6597

#### WEBSITE

www.canvestenvironment.com

#### LISTING INFORMATION

#### **Equity Securities Listing**

The Company's ordinary shares are listed on the Main Board of Hong Kong Stock Exchange (Stock Code: 1381) and it has been selected as one of the eligible stocks included in Southbound trading through Shenzhen-Hong Kong Stock Connect.

#### **INTERIM DIVIDEND**

Amount payable :	HK5.0 cents per share
Ex-entitlement date :	Monday, 13 September 2021
Latest time for lodging transfer :	At 4:30 p.m. on Tuesday, 14 September 2021
Book closure period :	From Wednesday, 15 September to Friday, 17 September 2021
	(both days inclusive)
Record date :	Friday, 17 September 2021
Payment date :	Monday, 18 October 2021

#### **DESPATCH OF CORPORATE COMMUNICATIONS**

This interim report is printed in both English and Chinese versions and is delivered to Shareholders. This interim report is also published on Canvest's website (www.canvestenvironment.com) and Hong Kong Stock Exchange's website (www.hkexnews.hk).

For environment protection reasons, the Company encourages Shareholders to view the contents of this interim report posted on the aforesaid websites.

....

Baoshan	Shanghai SIIC Baojingang Environmental Resources Technology Co., Ltd.** (上海上實寶金剛環境資源科技有限公司), a company incorporated in the PRC with limited liability and the Group effectively holds 18% equity interest of it
Beiliu	Beiliu Canvest Environmental Power Company Limited** (北流粵豐環保 電力有限公司), a company incorporated in the PRC with limited liability and an indirect wholly-owned subsidiary of the Company
Best Approach	Best Approach Developments Limited (臻達發展有限公司), a company incorporated under the laws of BVI on 2 January 2014 with limited liability and a controlling shareholder of the Company
Board	the board of Directors
ВОТ	build-operate-transfer, a project model in which a private entity receives a concession from the public sector to finance, design, construct and operate a facility stated in the concession contract for a definite period of time and transfer the facility and assets to the public sector after the completion of the concession period, at which point the obligation of the private entity to operate the designed and constructed facility effectively terminates
BVI	the British Virgin Islands
Canvest or the Company	Canvest Environmental Protection Group Company Limited (粵豐環保電力 有限公司), an exempted company incorporated with limited liability in the Cayman Islands on 28 January 2014, and where the text requires, "we", "us" or "our" shall mean the Group
Cash generated from operating projects*	Net cash generated from/used in operating activities for the period, excluding net operating cash used for construction of various WTE plants under BOT arrangements
Century Rise	Century Rise Development Limited (誠朗發展有限公司), a company incorporated under the laws of BVI on 6 January 2012 with limited liability and a controlling shareholder of the Company
CG Code	Corporate Governance Code and Corporate Governance Report as set out in Appendix 14 to the Listing Rules
Changning	Hengyang Canvest Environmental Construction Power Company Limited** (衡陽粵豐環建電力有限公司), a company incorporated in the PRC with limited liability and the Group holds 55% equity interest of it
China or PRC	the People's Republic of China, except where the context otherwise requires, does not include Hong Kong, Macau Special Administrative Region and Taiwan

90 77

China Scivest	Dongguan China Scivest Environmental Power Company Limited** (東莞 粵豐環保電力有限公司) (formerly known as 東莞中科環保電力有限公 司), a company incorporated in the PRC with limited liability and an indirect wholly-owned subsidiary of the Company
Dianbai	Maoming Canvest Environmental Power Company Limited** (茂名粵豐環 保電力有限公司), a company incorporated in the PRC with limited liability and an indirect wholly-owned subsidiary of the Company
Director(s)	director(s) of the Company
Dongguan Xindongqing	Dongguan Xindongqing Environmental Investment Company Limited** (東莞市新東清環保投資有限公司), a company incorporated in the PRC with limited liability and Dongguan Xindongyuan holds 30% equity interest of it
Dongguan Xindongyuan or Machong	Dongguan Xindongyuan Environmental Investment Company Limited** (東莞市新東元環保投資有限公司), a company incorporated in the PRC with limited liability and the Group holds 49% equity interest of it
Dongguan Xindongyue	Dongguan Xindongyue Environmental Company Limited** (東莞市新東粵 環保實業有限公司), a company incorporated in the PRC with limited liability and the Group holds 35% equity interest of it
EBITDA*	Earnings before interest expense, income tax expense, depreciation and amortisation
Eco-Tech	Dongguan Eco-Tech Environmental Power Company Limited** (東莞市科 偉環保電力有限公司), a company incorporated in the PRC with limited liability and an indirect wholly-owned subsidiary of the Company
Eligible Person(s)	(i) employees (whether full-time or part-time and including any executive Director), consultants or advisers of or to the Group, and (ii) any non-executive Director (including independent non-executive Directors) of the Group
Group	the Company and its subsidiaries
Harvest VISTA Trust	The Harvest VISTA Trust, a discretionary trust founded by Ms. Loretta Lee and Mr. KM Lai, with Ms. Loretta Lee, Ms. Loretta Lee's personal trust and Mr. KM Lai as beneficiaries
HK\$	Hong Kong dollar(s), the lawful currency of Hong Kong
Hong Kong	Hong Kong Special Administrative Region of the PRC
Hong Kong Stock Exchange	The Stock Exchange of Hong Kong Limited

....

Hunyuan	Datong Canvest Environmental Power Company Limited** (大同粵豐環保 電力有限公司), a company incorporated in the PRC with limited liability and an indirect non-wholly owned subsidiary of the Company
Independent Third Party(ies)	an individual(s) or a company(ies) which is/are independent of and not connected with (within the meaning of the Listing Rules), the directors, the chief executives and the substantial Shareholders of our Company and our subsidiaries and their respective associates
Jianyang or Jianyang Canvest	Jianyang Canvest Environmental Power Company Limited** (簡陽粵豐環 保發電有限公司), a company incorporated in the PRC with limited liability and the Group holds 50% equity interest of it
Jingjiang	Jingjiang Canvest Environmental Power Company Limited** (靖江粵豐環 保電力有限公司), a company incorporated in the PRC with limited liability and an indirect non-wholly owned subsidiary of the Company
Johnson	Hong Kong Johnson Holding Co., Ltd. (香港莊臣控股有限公司), a company incorporated in the Cayman Islands with limited liability, whose shares are listed on the Hong Kong Stock Exchange (stock code: 1955) and the Group holds 30.75% equity interest of it
Kewei	Canvest Kewei Environmental Investment (Guangdong) Company Limited (formerly known as "Dongguan Kewei Environmental Power Company Limited")** (粵豐科維環保投資(廣東)有限公司) (formerly known as 東 莞科維環保投資有限公司), a company incorporated in the PRC with limited liability and an indirect wholly-owned subsidiary of the Company
kWh	kilowatt-hour. One kilowatt-hour is the amount of energy that would be produced by a generator producing one thousand watts for one hour
Laibin	Laibin Canvest Environmental Power Company Limited (formerly known as "Laibin Zhongke Environmental Power Company Limited")** (來賓粵豐環保電力有限公司) (formerly known as 來賓中科環保電力有限公司), a company incorporated in the PRC with limited liability and an indirect wholly-owned subsidiary of the Company
Linfen	Linfen Canvest Environmental Power Company Limited** (臨汾粵豐環保 電力有限公司), a company incorporated in the PRC with limited liability and an indirect non-wholly owned subsidiary of the Company
Liping	Qiandongnanzhou Liping Canvest Environmental Power Company Limited** (黔東南州黎平粵豐環保電力有限公司), a company incorporated in the PRC with limited liability and an indirect wholly- owned subsidiary of the Company

1 \* \* \* \* \* \* \* \* \*

GLOSSARY

Listing Date	29 December 2014, the date which our Shares are listed and from which dealings therein are permitted to take place on the Hong Kong Stock Exchange
Listing Rules	the Rules Governing the Listing of Securities on the Hong Kong Stock Exchange
Lufeng	Lufeng Canvest Environmental Power Company Limited** (陸豐粵豐環保 電力有限公司), a company incorporated in the PRC with limited liability and an indirect wholly-owned subsidiary of the Company
Main Board	the Main Board of the Hong Kong Stock Exchange
Mancheng	Baoding Canvest Kewei Environmental Power Company Limited** (保定 粵豐科維環保電力有限公司), a company incorporated in the PRC with limited liability and an indirect wholly-owned subsidiary of the Company
Model Code	Model Code for Securities Transactions by Directors of Listed Issuers as set out in Appendix 10 of the Listing Rules
Mr. CT Lai	Mr. Lai Chun Tung (黎俊東), an executive Director
Mr. KM Lai	Mr. Lai Kin Man (黎健文), also known as Li Jianwen (黎建文), one of our controlling shareholders, an executive Director and deputy chairman
Ms. Loretta Lee	Ms. Lee Wing Yee, Loretta (李詠怡), one of our controlling shareholders, an executive Director and chairlady
MSW	municipal solid waste, a waste type consisting of everyday solid items that
	are produced from urban residents' daily life activities and services for their everyday life, as well as other solid waste deemed by the authorities as waste, including household waste, commercial waste, waste from trading markets, streets and other public places, as well as non-industrial waste from institutions, schools, factories, etc.
РРР	their everyday life, as well as other solid waste deemed by the authorities as waste, including household waste, commercial waste, waste from trading markets, streets and other public places, as well as non-industrial
PPP Qingyuan	their everyday life, as well as other solid waste deemed by the authorities as waste, including household waste, commercial waste, waste from trading markets, streets and other public places, as well as non-industrial waste from institutions, schools, factories, etc.
	their everyday life, as well as other solid waste deemed by the authorities as waste, including household waste, commercial waste, waste from trading markets, streets and other public places, as well as non-industrial waste from institutions, schools, factories, etc. Public-private-partnership Qingyuan City Zhongtian New Energy Company Limited (清遠市中田新能 源有限公司), a company incorporated in the PRC with limited liability and
Qingyuan	their everyday life, as well as other solid waste deemed by the authorities as waste, including household waste, commercial waste, waste from trading markets, streets and other public places, as well as non-industrial waste from institutions, schools, factories, etc. Public-private-partnership Qingyuan City Zhongtian New Energy Company Limited (清遠市中田新能 源有限公司), a company incorporated in the PRC with limited liability and an indirect wholly-owned subsidiary of the Company

,,,,,

Shaoguan	Shaoguan Canvest Environmental Power Company Limited** (韶關粵豐環 保電力有限公司), a company incorporated in the PRC with limited liability and an indirect non-wholly owned subsidiary of the Company
Share Award Scheme	the share award scheme of the Company adopted by the Board on 3 May 2019 in accordance with the rules relating to the said scheme as amended from time-to-time
Share(s)	ordinary share(s) with a nominal value of HK\$0.01 each in the share capital of the Company
Shareholder(s)	holders of Shares
Shen County	Shen County Shanghai Industrial Environmental Energy Company Limited** (莘縣上實環保能源有限公司), a company incorporated in the PRC with limited liability and the Group holds 20% equity interest of it
Sichuan Jiajieyuan	Sichuan Jiajieyuan Environmental Technology Company Limited** (四川佳 潔園環保科技有限公司), a company incorporated in the PRC with limited liability and an indirect wholly-owned subsidiary of the Company
SIHL	Shanghai Industrial Holdings Limited (上海實業控股有限公司), a company incorporated under the laws of Hong Kong with limited liability whose shares are listed on the Hong Kong Stock Exchange (stock code: 363) and a substantial Shareholder of the Company
Singapore Stock Exchange	Singapore Exchange Limited
Taizhou	Taizhou Canvest Environmental Power Company Limited** (泰州粵豐環保 電力有限公司), a company incorporated in the PRC with limited liability and an indirect non-wholly owned subsidiary of the Company
True Victor	True Victor Holdings Limited, a company incorporated under the laws of Hong Kong with limited liability and an indirect wholly-owned subsidiary of SIHL
Trustee	Bank of Communications Trustee Limited (which is independent and not connected with the Company) and any additional or replacement trustees, being the trustee or trustees for the time being to be declared in the trust deed entered into with the Company
US dollars	United States dollars, lawful currency of the United States of America
VAT	Value-added tax in the PRC
VISTA Co	Harvest Vista Company Limited, a company incorporated in the British Virgin Islands on 18 June 2014, whose entire issued share capital is held by HSBC International Trustee Limited in its capacity as trustee of Harvest VISTA Trust

GLOSSARY

90 <sub>81</sub>

WTE	waste-to-energy, the process of generating electricity from the incineration of waste
Xiangyun	Xiangyun Shengyun Environmental Energy Co., Ltd** (祥雲盛運環保電力 有限公司), a company incorporated in the PRC with limited liability and an indirect wholly-owned subsidiary of the Company
Xinfeng	Xinfeng Canvest Environmental Power Company Limited (formerly known as "Jiangxi Xinfeng Kunyue Environmental Protection Company Limited")** (信豐粵豐環保電力有限公司) (formerly known as 江西信豐 坤躍環保電力有限公司), a company incorporated in the PRC with limited liability and an indirect wholly-owned subsidiary of the Company
Xingyi	Qianxinan Canvest Environmental Power Company Limited (formerly known as "Qianxinanzhou Xingyi City Hongda Environmental Power Company Limited")** (黔西南粵豐環保電力有限公司) (formerly known as 黔西南州興義市鴻大環保電力有限公司), a company incorporated in the PRC with limited liability and an indirect wholly-owned subsidiary of the Company
Xinlibo	Anhui Xinlibo Car Park Management Services Company Limited** (安徽 信立泊停車場管理服務有限公司), a company incorporated in the PRC with limited liability and an indirect non-wholly owned subsidiary of the Company
Xinyi	Xinyi Canvest Environmental Power Company Limited** (信宜粵豐環保電 力有限公司), a company incorporated in the PRC with limited liability and an indirect wholly-owned subsidiary of the Company
Xuwen	Xuwen Canvest Environmental Power Company Limited** (徐聞粵豐環保 電力有限公司), a company incorporated in the PRC with limited liability and an indirect wholly-owned subsidiary of the Company
Yingkou	Yingkou Canvest Power Environmental Company Limited** (營口粵豐電 力環保有限公司), a company incorporated in the PRC with limited liability and an indirect non-wholly owned subsidiary of the Company
Yue Xing	Dongguan City Yue Xing Company Limited** (東莞市粵星建造有限公司), a company incorporated in the PRC and is jointly-owned by Mr. Lai Chun Tung, an executive Director of the Company, and his associate
Zaozhuang	Zaozhuang Zhongke Environmental Energy Company Limited** (棗莊中科 環保電力有限公司), a company incorporated in the PRC with limited liability and an indirect non-wholly owned subsidiary of the Company
Zhanjiang	Zhanjiang Canvest Environmental Power Company Limited** (湛江市粵豐 環保電力有限公司), a company incorporated in the PRC with limited liability and an indirect wholly-owned subsidiary of the Company

1 . . . . . . . . . .

82 OF

Zhongshan	Zhongshan City Guangye Longcheng Environmental Company Limited** (中山市廣業龍澄環保有限公司), a company incorporated in the PRC with limited liability and an indirect wholly-owned subsidiary of the Company	
Zhongzhou Environmental	Huizhou City Zhongzhou Environmental Resources Company Limited** (惠 州市中洲環保資源有限公司), a company incorporated in the PRC with limited liability and the Group holds 40% equity interest of it	
%	per cent	
* Cash gaparated from operating p	Cash generated from operating projects and EPITDA are non HKEPS measures which are useful in gaining a more complete	

\* Cash generated from operating projects and EBITDA are non-HKFRS measures which are useful in gaining a more complete understanding of the Group's operational performance and of the underlying trends of its business. Additionally, as the Group has historically reported certain non-HKFRS results to investors, the Group considers that the inclusion of non-HKFRS measures provides consistency in our financial reporting.

\*\* For identification purposes only