

天津荒晨控股有限公司 TIANJIN DEVELOPMENT HOLDINGS LIMITED

Stock Code: 882

Annual Report

2021

Contents

Corporate Information	2
Business Structure	3
Financial Highlights	5
Chairman's Statement	7
Management Discussion and Analysis	9
Biographical Details of Directors and Senior Management	15
Environmental, Social and Governance Report	21
Corporate Governance Report	38
Report of the Directors	51
ndependent Auditor's Report	63
Consolidated Statement of Profit or Loss	68
Consolidated Statement of Profit or Loss and Other Comprehensive Income	70
Consolidated Statement of Financial Position	71
Consolidated Statement of Changes in Equity	73
Consolidated Statement of Cash Flows	74
Notes to the Consolidated Financial Statements	75
Financial Summary	186

Corporate Information

BOARD OF DIRECTORS

Executive Directors

Mr. Wang Gang (Chairman)

Dr. Li Xiaoguang (General Manager)

Mr. Zhuang Qifei

Non-Executive Directors

Mr. Cui Xiaofei

Mr. Cheung Wing Yui, Edward

Independent Non-Executive Directors

Dr. Cheng Hon Kwan

Mr. Mak Kwai Wing, Alexander

Ms. Ng Yi Kum, Estella

Mr. Wong Shiu Hoi, Peter

Dr. Loke Yu

AUTHORISED REPRESENTATIVES

Mr. Wang Gang Dr. Li Xiaoguang

COMPANY SECRETARY

Ms. Lee Su Yee, Bonnia

INDEPENDENT AUDITOR

Deloitte Touche Tohmatsu
Registered Public Interest Entity Auditors

SOLICITOR

Woo Kwan Lee & Lo

REGISTERED OFFICE

Suites 7-13, 36th Floor China Merchants Tower Shun Tak Centre 168-200 Connaught Road Central Hong Kong

Telephone: (852) 2162 8888
Facsimile: (852) 2311 0896
E-mail: ir@tianjindev.com
Website: www.tianjindev.com

SHARE REGISTRAR AND TRANSFER OFFICE

Tricor Tengis Limited Level 54, Hopewell Centre 183 Queen's Road East Hong Kong

STOCK CODE

Hong Kong Stock Exchange: 882

PRINCIPAL BANKERS

China CITIC Bank International Limited DBS Bank Ltd., Hong Kong Branch Industrial and Commercial Bank of China (Asia) Limited CMB Wing Lung Bank Limited

Tianjin Development Holdings Limited

Utilities

Water Heat and Thermal Power Electricity

Pharmaceutical

Lisheng (002393.SZ) Yiyao Printing Research Institute

Hotel

Courtyard by Marriott Hong Kong

Electrical and Mechanical

Hydroelectric Equipment

Strategic and Other Investments

Tianjin Port (3382.HK)
Elevators and Escalators

Business Structure

UTILITIES

Company Name	Shareholding	Principal Activities
Tianjin TEDA Tsinlien Water Supply Co., Ltd.	91.41%	Distribution of water in TEDA
Tianjin TEDA Tsinlien Heat & Power Co., Ltd.	90.94%	Distribution of steam in TEDA
Tianjin TEDA Electric Power Co., Ltd.	47.09%	Distribution of electricity in TEDA

PHARMACEUTICAL

Company Name	Shareholding	Principal Activities
Tianjin Yiyao Printing Co., Ltd.	43.55%	Design, manufacture and printing for pharmaceutical packaging
Tianjin Lisheng Pharmaceutical Co., Ltd.	34.41%	Manufacture and sale of chemical drugs
Tianjin Institute of Pharmaceutical Research Co., Ltd.	23.45%	Research and development of new medicine technology and new products

HOTEL

Company Name	Shareholding	Principal Activities
Tsinlien Realty Limited	100%	Operation of Courtyard by Marriott Hong Kong

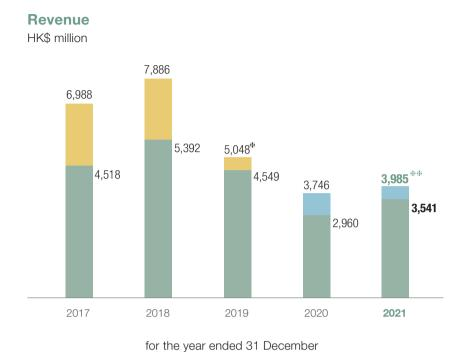
ELECTRICAL AND MECHANICAL

Company Name	Shareholding	Principal Activities
Tianjin Tianfa Heavy Machinery & Hydro Power Equipment Manufacture Co., Ltd.	82.74%	Manufacture and sale of hydroelectric equipment

STRATEGIC AND OTHER INVESTMENTS

Company Name	Shareholding	Principal Activities
Tianjin Port Development Holdings Limited	21%	Provision of port services in Tianjin
Otis Elevator (China) Investment Company Limited	16.55%	Manufacture and sale of elevators and escalators

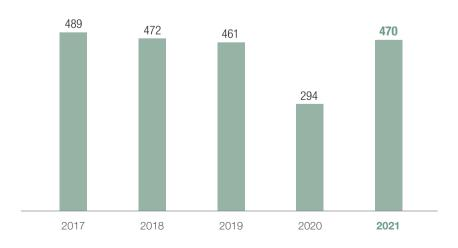
note: The above shareholding percentages represent effective equity interest in respective companies or group of companies.



- * The electricity business ceased being a subsidiary of the Group in April 2019 and become an investment accounted for using the equity method.
- The presses and mechanical equipment business has been disposed of in September 2021 and ceased to be the subsidiaries of the Group since then.
- Result of the electricity business is separately presented from the continuing operations.
- Result of the presses and mechanical equipment business is separately presented from the continuing operations in 2021. The results prior to 2020 have not been restated.

Profit Attributable to Owners of the Company

HK\$ million



for the year ended 31 December

Financial Highlights

SEGMENTAL ANALYSIS BY OPERATIONS

For the year ended 31 December

Revenue

	2021	2020	Changes
	HK\$ million	HK\$ million	%
Utilities	1,654	1,265	30.8
Pharmaceutical	1,464	1,409	3.9
Hotel	57	35	62.9
Electrical and mechanical (note)	366	251	45.8
	3,541	2,960	19.6
Presses and mechanical equipment business (note)	444	786	(43.5)
	3,985	3,746	6.4

Profit (Loss) Attributable to Owners of the Company

	2021	2020	Changes
	HK\$ million	HK\$ million	HK\$ million
Utilities	64	56	8
Pharmaceutical	21	1	20
Hotel	(9)	(16)	7
Electrical and mechanical (note)	(59)	(121)	62
Port services	194	135	59
Elevators and escalators	295	273	22
Corporate and others	(9)	21	(30)
	497	349	148
Presses and mechanical equipment business (note)	(27)	(55)	28
	470	294	176

note:

The presses and mechanical equipment business has been disposed of in September 2021, both revenue and loss attributable to owners of the Company in respect of presses and mechanical equipment business are separately presented from the continuing operations.

PROFIT AND DIVIDEND FOR THE YEAR 2021

The audited consolidated profit attributable to shareholders of Tianjin Development Holdings Limited for the year ended 31 December 2021 was approximately HK\$470.4 million, representing an increase of 59.7% as compared to HK\$294.5 million of last year. The Board recommends payment of a final dividend of HK5.50 cents per share for the year ended 31 December 2021. This final dividend together with the interim dividend of HK3.45 cents per share already paid, will make a total of HK8.95 cents per share for the full year of 2021, representing an increase of 15% over the previous year.

BUSINESS OVERVIEW

In 2021, despite the ongoing challenges arising from the Coronavirus Disease 2019 ("Coronavirus") pandemic, the Company has achieved the expected progress in its businesses. The major strategies of the Company in the near future will be to restructure its businesses and to optimise its asset structure. The Company will also focus on businesses with sustainable development potential.

The utilities sector continued to achieve a healthy growth. With sound operation, the Company captured the opportunities brought about by the robust growth of the Tianjin City and Binhai New Area during the year, laying a good foundation for its sustainable development.

The pharmaceutical sector was stable and reported annual revenue of approximately HK\$1,464.4 million, representing an increase of 3.9%, and profit of approximately HK\$104.1 million. By leveraging Lisheng Pharmaceutical's strengthens in productivity and marketing capability, Lisheng Pharmaceutical was accredited as one of the "2020 Top 100 Companies of Pharmaceutical Industries in China (2020年度中國醫藥工業百強系列榜單)" by Menet (米內網) during the year. Its products, namely Nanbao capsules and Maren soft capsules, were awarded the honor of "2020-2021 Brand with Highest Recommendation Rate by Chinese Drugstore Attendants (2020-2021年度中國藥店后員推薦率最高品牌)" in the category of drugs targeted to tonify the function of kidney as well as to improve conditions such as constipation and diarrhea, respectively. During the year, the cefdinir dispersible tablets (product name: Xifuni) and ciprofloxacin hydrochloride tablets from Central Pharmaceutical, a subsidiary of Lisheng Pharmaceutical, passed the Consistency Evaluation of Quality and Efficacy, further enhancing the market competitiveness of its products. Furthermore, Xifuni was selected as excellent brand of the "2021 List of China's Pharmaceutical Brands (2021中國醫藥・品牌榜)". These awards not only affirmed the efficacy of Lisheng Pharmaceutical's products by the medical terminals, but also demonstrated that Lisheng Pharmaceutical was highly recognised by the pharmaceutical industry.

The operation of Courtyard by Marriott Hong Kong are expected to remain challenging in the face of the uncertainties of continuing pandemic situation. Travel restrictions will likely in place for the time being. A meaningful recovery will be dependent on the easing of travel restrictions and resumption of international travel. The average room rate slightly declined and the average occupancy rate was at approximately 54.7% throughout the year.

Electrical and mechanical business continued to face more difficulties, and the annual revenue increased by 45.5% to approximately HK\$365.6 million and the operating loss narrowed.

Strategic investments received good investment returns during the year. Profit contributed by Tianjin Port Development Holdings Limited and Otis Elevator (China) Investment Company Limited have reached expected levels.

Chairman's Statement

PROSPECT

Looking ahead to 2022, the global economic recovery is uneven across economies against the backdrop of ongoing evolution of the pandemic. Geopolitical risks escalate and the economy outlook remains highly unstable and uncertain. In spite of the complex and uncertain external environment, the long term favourable fundamentals of China's economy as well as the high-quality and sustainable economic development momentum remained unchanged. With the implementation of a series of supportive economic policies, it will give new impetus to steadily consolidate the economic foundations and sustainably promote the economic development.

The layout and industrial upgrade of state-owned capital driven by the reform of state-owned enterprises will provide new opportunities for development. The Company will continue to maintain the principle by putting dual emphasis on business development and prudence, and stick to disciplined financial management, so as to enable the Company to meet any challenges in future. The Company will accelerate the pace of business integration, and actively take part in the high-quality development of Tianjin City and Binhai New Area in order to seize excellent development opportunities ahead. We are confident for the future.

I would like to take this opportunity to thank the Board members and all our staff for their hard work and efforts.

Wang Gang

Chairman and Executive Director

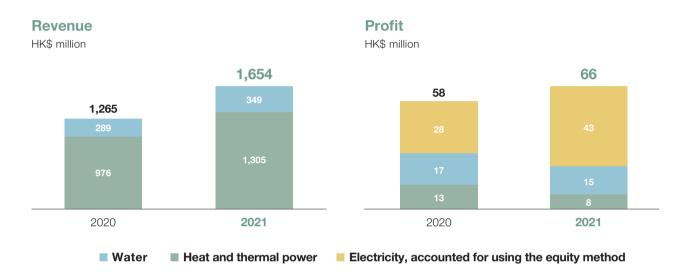
Hong Kong, 30 March 2022

BUSINESS REVIEW

Utilities

The Group's utility businesses are mainly operated in the Tianjin Economic and Technological Development Area ("**TEDA**") through supplying water, heat and thermal power as well as electricity to industrial, commercial and residential customers.

TEDA is a national development zone and has long been in a leading position in terms of overall capabilities in the PRC. Situated at the centre of Bohai economic rim and also at the intersection of Beijing-Tianjin-Hebei metropolitan regions, TEDA is an ideal place for manufacturing and R&D developments.



Water

Tianjin TEDA Tsinlien Water Supply Co., Ltd. (天津泰達津聯自來水有限公司) ("Water Company") is principally engaged in supply of tap water in TEDA. It also provides services in installation and maintenance of water pipes, technical consultancy, retail and wholesale of water pipes and related parts. The daily water supply capacity of the Water Company is approximately 425,000 tonnes (2020: 425,000 tonnes).

In 2021, revenue from the Water Company was approximately HK\$348.8 million, an increase of 20.5% from HK\$289.4 million last year. The increase in revenue was mainly driven by higher ancillary services income. Profit from the Water Company was approximately HK\$15 million, compared with HK\$17.6 million in 2020. The result was mainly due to lower operating margins driven by tariff adjustment and higher operating costs, partly offset by increase in ancillary services income and lower administrative expenses. The total quantity of water sold for the year was approximately 46,849,000 tonnes, broadly maintained at the same level of the previous year.

Heat and Thermal Power

Tianjin TEDA Tsinlien Heat & Power Co., Ltd. (天津泰達津聯熱電有限公司) ("Heat & Power Company") is principally engaged in distribution of steam and heat for industrial, commercial and residential customers within TEDA. The Heat & Power Company has steam transmission pipelines of approximately 462 kilometres (2020: 462 kilometres) and more than 120 processing stations (2020: 120 processing stations) in TEDA. The daily distribution capacity is approximately 30,000 tonnes of steam.

Utilities (Continued)

Heat and Thermal Power (Continued)

In 2021, revenue from the Heat and Power Company was approximately HK\$1,304.9 million, an increase of 33.7% from HK\$975.8 million in 2020. The increase in revenue was primarily driven by higher government supplemental income. Profit from the Heat and Power Company was approximately HK\$7.9 million, compared with HK\$13.2 million last year. The decline in profit was primarily attributable to lower operating margins due to the increase in average steam purchase cost outstripped the tariff improvement during the year. Such side effect on profit was partly offset by the increase in government supplemental income by HK\$215.7 million. The total quantity of steam sold for the year was approximately 3,668,000 tonnes, representing an increase of 1% over last year.

Electricity

As at 31 December 2021, the Group has 47.09% equity interest in Tianjin TEDA Electric Power Co., Ltd. (天津泰達電力有限公司) ("**TEDA Power**"). TEDA Power is principally engaged in supply of electricity in TEDA and also provides services in relation to construction of electricity supply network, application of technology related to new energy and renewable energy, electricity construction and related technical services. Currently, the installed transmission capacity of TEDA Power is approximately 946,000 kVA.

During the year, the revenue of TEDA Power amounted to approximately HK\$2,488.1 million, representing an increase of 16.5% compared with last year. TEDA Power contributed to the Group a profit of approximately HK\$42.6 million, compared with HK\$27.7 million in 2020. The total quantity of electricity sold for the year was approximately 3,100,897,000 kWh, representing an increase of 1.6% over last year.

Pharmaceutical

Pharmaceutical segment is principally engaged in the production and sale of chemical drugs as well as design, manufacture and printing for pharmaceutical packaging in the PRC, and also participates in the business of research and development of new medicine technology and new products through its 35% equity interest in Tianjin Institute of Pharmaceutical Research Co., Ltd. (天津藥物研究院有限公司) ("Research Institute").

Revenue from pharmaceutical segment was approximately HK\$1,464.4 million, an increase of 3.9% from HK\$1,408.9 million last year. Of the total segment revenue, revenue from sale of pharmaceutical products was approximately HK\$1,306.7 million, an increase of 2.4% from HK\$1,276.3 million last year. Revenue from sale of packaging materials amounted to approximately HK\$157.7 million, an increase of 18.9% from HK\$132.6 million in 2020. Profit from pharmaceutical segment was approximately HK\$104.1 million, compared with HK\$6.3 million last year. The increase in profit was primarily due to the absence of the impairment provision of HK\$65.4 million on the relevant assets in connection with the termination of the 23-valent pneumococcal polysaccharide vaccine project in last year and higher interest income as well as lower selling and distribution expense and administrative expenses driven by stringent cost management. These were partly offset by lower operating margins for sale of pharmaceutical products due to the impact of centralised drug procurement program.

During the year, the revenue of Research Institute decreased by 7.3% to approximately HK\$839 million and contributed to the Group a loss (after non-controlling interests) of approximately HK\$34.4 million, compared with a loss of HK\$5 million in 2020.

Hotel

Courtyard by Marriott Hong Kong ("Courtyard Hotel"), situated in a prime location on the Hong Kong Island, is a 4-star hotel with 245 guest rooms. It is positioned as an ideal lodge for business and leisure travellers.

Revenue from Courtyard Hotel increased by HK\$22.4 million to approximately HK\$57.2 million. The increase in revenue was primarily due to Courtyard Hotel enrolled the Hong Kong Government's Designated Quarantine Hotel Scheme during the year, which guaranteed a certain occupancy rate and ensured room revenue. Loss from Courtyard Hotel was approximately HK\$8.6 million, a decrease of 47.2% compared with last year. The result was mainly due to the ongoing Coronavirus situation and its adverse impact on cross border and international travel. The average occupancy rate was approximately 54.7% compared with 29.9% in last year, and the average room rate was declined.

Electrical and Mechanical

Electrical and mechanical segment is principally engaged in the manufacture and sale of presses, mechanical and hydroelectric equipment as well as large scale pump units in the PRC.

In 2021, revenue from hydroelectric equipment business was approximately HK\$365.6 million, representing an increase of 45.5% over last year. Loss from hydroelectric equipment business was approximately HK\$70.9 million compared to a loss of HK\$146.1 million in 2020. Excluding the allowance of HK\$22.5 million for trade receivables and contract assets, the loss from hydroelectric equipment business would have been HK\$48.4 million, compared to a loss of HK\$115.4 million for the previous year on a like-for-like basis. The reduction in loss was primarily attributable to higher revenue and operating margins on certain contract works completed during the year.

On 26 August 2021, Tianjin Tai Kang Investment Co., Ltd. (天津泰康投資有限公司) ("Tianjin Tai Kang"), a non-wholly owned subsidiary of the Company, entered into the equity transfer agreement with Tianjin Jinzhi State-owned Assets Capital Investment Operation Co., Ltd. (天津津智國有資本投資運營有限公司) ("Tianjin Jinzhi"), pursuant to which Tianjin Tai Kang agreed to sell and Tianjin Jinzhi agreed to acquire 78.45% equity interest in Tianjin Tianduan Press Co., Ltd. (天津市天鍛壓力機有限公司) ("Tianjin Tianduan") at a cash consideration of RMB510 million (equivalent to approximately HK\$614 million). Upon completion of the disposal on 30 September 2021, Tianjin Tianduan ceased to be a subsidiary of the Group thereafter and the Group recognised a disposal gain of HK\$12.7 million during the year ended 31 December 2021. Details of the disposal were disclosed in the Company's announcements dated 11 June 2020 and 26 August 2021 and the circular dated 24 September 2021 respectively. For the period up to the completion of disposal, the presses and mechanical equipment business reported revenue of approximately HK\$444.2 million and loss of approximately HK\$59 million respectively.

During the year, Tianjin Tai Kang intends to dispose of its entire equity interest in Tianjin Tianfa Heavy Machinery & Hydro Power Equipment Manufacture Co., Ltd. (天津市天發重型水電設備製造有限公司) ("Tianfa Equipment") by way of public listing-for-sale process on the Tianjin Property Rights Exchange Centre (天津產權交易中心) in accordance with the relevant requirements governing the transfer of state-owned assets of enterprise in the PRC. As at 31 December 2021, Tianjin Tai Kang has not entered into any formal agreements regarding the disposal of Tianfa Equipment. Details of which were disclosed in the Company's announcement dated 27 March 2020. The Group will continue to take cautious view with the operating performance of hydroelectric equipment business and may consider critically the advantages in its restructuring.

Strategic and Other Investments

Port Services

As at 31 December 2021, the Group has 21% equity interest in Tianjin Port Development Holdings Limited ("**Tianjin Port**") (stock code: 3382). Tianjin Port is engaged in the provision of port services including container and cargo handling services, sales and other port ancillary services in Tianjin, the PRC.

During the year, the revenue of Tianjin Port increased by 12.1% to approximately HK\$17,360 million and profit attributable to owners of Tianjin Port was approximately HK\$922 million.

Tianjin Port contributed to the Group a profit of approximately HK\$193.7 million, representing an increase of 43.6% over 2020.

Elevators and Escalators

As at 31 December 2021, the Group has 16.55% equity interest in Otis Elevator (China) Investment Company Limited (奧的斯電梯(中國)投資有限公司)("Otis China"). Otis China is engaged in the manufacture and sale of elevators and escalators in the PRC.

During the year, the revenue of Otis China amounted to approximately HK\$26,935.1 million, representing an increase of 30.8% compared with last year.

Otis China contributed to the Group a profit (after non-controlling interests) of approximately HK\$295.5 million, representing an increase of 8.1% over last year.

Investment in Binhai Investment Company Limited

As at 31 December 2021, the Group has 4.07% interest in Binhai Investment Company Limited ("**Binhai Investment**") (stock code: 2886) and on that date, the market value of the Group's interest in Binhai Investment was approximately HK\$87 million (2020: approximately HK\$65.6 million) and the unrealised fair value gain of approximately HK\$21.5 million (2020: a loss of approximately HK\$14.8 million) was recognised in other comprehensive income.

Investment in Tasly Holding Group Co., Ltd.

As at 31 December 2021, the Group had 12.15% equity interest in Tasly Holding Group Co., Ltd. (天士力控股集團有限公司) ("**Tasly Holding**"), a non-core passive investment in relation to the Group's pharmaceutical segment which was acquired indirectly from the controlling shareholder in 2015 by using merger accounting and is now held by Tianjin Central Pharmaceutical Co., Ltd. (天津市中央藥業有限公司), a wholly-owned subsidiary of Tianjin Lisheng Pharmaceutical Co., Ltd. (天津力生製藥股份有限公司). Tasly Holding is a conglomerate established under the laws of the PRC on 30 March 2000 and its principal asset includes the holding of 683,481,524 A shares in Tasly Pharmaceutical Group Co., Ltd. (天士力醫藥集團股份有限公司) ("**Tasly Pharmaceutical**"), representing approximately 45.18% of its total issued A shares. Tasly Pharmaceutical is principally engaged in the research and development, manufacturing and distribution of pharmaceutical products in the PRC.

As at 31 December 2021, the fair value of investment in Tasly Holding was approximately HK\$1,632.4 million (31 December 2020: HK\$1,577.2 million), accounting for approximately 7% of the Group's total assets, and on that date the fair value gain together with the exchange effect amounted to approximately HK\$55.2 million has been recognised in other comprehensive income. During the year, there was no dividend distribution from Tasly Holding (2020: nil). The holding of 12.15% equity interest in Tasly Holding is not held for trading and not expected to be sold in the foreseeable future.

PROSPECT

Looking ahead to 2022, the global economic recovery is uneven across economies against the backdrop of ongoing evolution of the pandemic. Geopolitical risks escalate and the economy outlook remains highly unstable and uncertain. In spite of the complex and uncertain external environment, the long term favourable fundamentals of China's economy as well as the high-quality and sustainable economic development momentum remained unchanged. With the implementation of a series of supportive economic policies, it will give new impetus to steadily consolidate the economic foundations and sustainably promote the economic development.

The layout and industrial upgrade of state-owned capital driven by the reform of state-owned enterprises will provide new opportunities for development. The Company will continue to maintain the principle by putting dual emphasis on business development and prudence, and stick to disciplined financial management, so as to enable the Company to meet any challenges in future. The Company will accelerate the pace of business integration, and actively take part in the high-quality development of Tianjin City and Binhai New Area in order to seize excellent development opportunities ahead.

LIQUIDITY, CAPITAL RESOURCES AND PRINCIPAL RISK

As at 31 December 2021, the total cash on hand and total bank borrowings of the Group stood at approximately HK\$6,962.1 million and HK\$2,302.3 million respectively (2020: approximately HK\$6,586.5 million and HK\$2,329.7 million respectively).

The Group's sources of funding comprise cash flow generated from operations and loan facilities. The bank borrowings of HK\$2,302.3 million (2020: approximately HK\$339.3 million) will mature within one year.

The gearing ratio as measured by total borrowings to shareholders' funds was at approximately 18% as at 31 December 2021 (2020: approximately 19%).

Of the total HK\$2,302.3 million bank borrowings outstanding as at 31 December 2021, HK\$1,995.5 million were subject to floating rates with a spread of 1.6% over HIBOR of relevant interest periods and RMB251 million (equivalent to approximately HK\$306.8 million) were fixed-rate debts with annual interest rates at 4.35% to 5.66%.

As at 31 December 2021, 86.7% (2020: 85.4%) of the Group's total bank borrowings was denominated in Hong Kong dollar, 13.3% (2020: 14.6%) was denominated in Renminbi.

The Group's activities expose it to a variety of financial risks. The major financial assets and financial liabilities of the Group include cash and cash equivalents, time deposits with maturity over three months, entrusted deposits, other financial assets and bank borrowings. The Group's financial risk management is aimed at mitigating the impact of fluctuations in interest rates and exchange rates on the Group's overall financial position and to minimise the Group's interest rate, foreign currency and credit risk exposures. The Group regularly reviews its liquidity and financing requirements to ensure that sufficient financial resources are maintained to cover the funding needs.

During the year, the Group has not entered into any derivative contracts or hedging transactions. The Group manages its foreign currency risk by closely reviewing the movement of the foreign currency rate and shall consider hedging foreign currency exposure should the need arise.

EMPLOYEES AND REMUNERATION POLICIES

As at 31 December 2021, the Group had a total of approximately 2,629 employees (2020: 3,496) of which approximately 219 (2020: 262) were management personnel and 799 (2020: 1,088) were technical staff, with the balance being production workers.

The Group contributes to an employee pension scheme established by the PRC government which undertakes to assume the retirement benefit obligations of all existing and future retired employees of the Group in the PRC. The Group also contributes to a mandatory provident fund scheme for all Hong Kong employees. The contributions are based on a fixed percentage of the employees' salaries.

CHARGE ON ASSETS

As at 31 December 2021, restricted bank balances, land use rights and buildings of HK\$119 million (2020: HK\$140.6 million), HK\$68.8 million (2020: HK\$68.5 million) and HK\$339.9 million (2020: HK\$338.1 million) were respectively pledged to financial institutions by the Group to secure general banking facilities.

FINAL DIVIDEND

The Board recommends the payment of a final dividend of HK5.50 cents per share for the year ended 31 December 2021 (2020: HK4.78 cents per share) to the shareholders whose names appear on the Company's register of members on 5 July 2022. Subject to the approval by the shareholders at the forthcoming annual general meeting of the Company to be held on 23 June 2022, the final dividend will be paid on 25 July 2022.

The final dividend together with the interim dividend of HK3.45 cents per share paid on 29 October 2021 makes a total of HK8.95 cents per share for the year (2020: HK7.78 cents per share).

CLOSURE OF REGISTER OF MEMBERS

The register of members of the Company will be closed from 20 June 2022 (Monday) to 23 June 2022 (Thursday), both days inclusive, during which period no transfer of shares will be registered. In order to determine the entitlement to attend and vote at the annual general meeting of the Company, all completed transfer forms accompanied by the relevant share certificates must be lodged with the Company's share registrar, Tricor Tengis Limited at Level 54, Hopewell Centre, 183 Queen's Road East, Hong Kong, not later than 4:30 p.m. on 17 June 2022 (Friday).

The register of members of the Company will be closed from 4 July 2022 (Monday) to 5 July 2022 (Tuesday), both days inclusive, during which period no transfer of shares will be registered. In order to qualify for the proposed final dividend, all completed transfer forms accompanied by the relevant share certificates must be lodged with the Company's share registrar, Tricor Tengis Limited at Level 54, Hopewell Centre, 183 Queen's Road East, Hong Kong, not later than 4:30 p.m. on 30 June 2022 (Thursday).

EXECUTIVE DIRECTORS

Mr. WANG Gang, aged 56, was appointed as Chairman and Executive Director of the Company on 7 January 2022. He is also the Chairman of the Nomination Committee and a member of each of the Remuneration Committee and the Investment Committee of the Company. Mr. Wang is a senior engineer, graduated from Tianjin University with a Bachelor's Degree in Engineering major in thermal engineering in 1990. Prior to joining the Company, he had served in various executive roles including vice manager of Heat and Power Company of Tianjin Economic and Technological Development Area (天津開發區熱電公司), manager of Tianjin TEDA Tsinlien Gas Company (天津泰達燃氣公司), manager of construction management department of Tianjin TEDA Investment Holding Co., Ltd. (天津泰達投資控股有限公司) ("TEDA Holding"), chairman of Tianjin TEDA Ocean Development Co., Ltd. (天津泰達海洋開發有限公司) as well as chairman of Tianjin Eco-city TEDA Ocean Technology Development Co., Ltd. (天津生態城泰達海洋技術開發有限公司). Mr. Wang is currently the assistant to general manager of TEDA Holding, director and general manager of Tianjin TEDA Industrial Group Co., Ltd. (天津泰達實業集團有限公司) (formerly Tianjin Tsinlien Investment Holdings Co., Ltd. (天津聯投資控股有限公司)), all being controlling shareholders of the Company, and a non-executive director of Binhai Investment Company Limited (Stock Code: 2886). He has extensive experience in corporate management, strategic planning and thermal engineering management.

Dr. LI Xiaoguang, aged 49, was appointed as an Executive Director and Deputy General Manager of the Company on 29 August 2019 and the General Manager of the Company on 22 December 2021. Dr. Li is a senior economist, graduated from Tianjin University with a Bachelor's Degree in Engineering in 1995, and obtained a Master of Business Administration Degree in 2003 and a Doctoral Degree in Global Economics from Nankai University in 2009. Dr. Li first joined the Company in 2004 and has worked in various roles including manager of asset management department of Tianjin Development Assets Management Co., Ltd. (天津發展資產管理有限公司), a wholly-owned subsidiary of the Company. deputy general manager, general manager of investment development department of Tsinlien Group Company Limited (津 聯集團有限公司) ("Tsinlien"). During the period from 2008 to 2015, he served in the general office of Tianiin Municipal People's Government (天津市人民政府辦公廳) and the general office of Guangzhou Municipal Committee of the Communist Party of China (廣州市委辦公廳). Dr. Li then re-joined Tsinlien as assistant to general manager in 2015 and assistant to general manager of Tianjin TEDA Industrial Group Co., Ltd.(天津泰達實業集團有限公司)(formerly Tianjin Tsinlien Investment Holdings Co., Ltd.(天津津聯投資控股有限公司)) ("TEDA Industrial"). He is currently a deputy general manager of TEDA Industrial, a deputy general manager and secretary of Tsinlien and an executive director of Tianjin Port Development Holdings Limited (Stock Code: 3382), and concurrently the Chairman of Tianjin Bohai State-owned Capital Research Institute Co., Ltd.(天津渤海國有資本研究院有限公司), an associate of TEDA Industrial. Dr. Li has extensive experience in economics, corporate management and public relations.

EXECUTIVE DIRECTORS (Continued)

Mr. ZHUANG Qifei, aged 49, was appointed as an Executive Director and Deputy General Manager of the Company on 29 August 2019. Mr. Zhuang graduated from Shanghai University of Finance and Economics with a Bachelor's Degree in Engineering in 1993, and obtained a Master's Degree in Economics from Fudan University in 2001 and an Executive Master of Business Administration Degree from Tsinghua University in 2012. Prior to joining the Company, he had served in various executive roles including treasury manager of investment banking department of Shanghai Wanguo Securities Co., Ltd. (上海萬國證券有限公司), deputy general manager of Shanghai headquarter of China Southern Securities Co., Ltd. (中國南方證券有限公司), deputy general manager of investment banking department of Tiantong Securities Co., Ltd. (天同證券有限公司), deputy general manager of Shanghai headquarter of Huatai Securities Co., Ltd. (華泰證券股份 有限公司) (Stock Code: 601688.SH), general manager of securities investment headquarter of Central China Securities Co., Ltd. (中原證券股份有限公司) (Stock Code: 601375.SH), general manager of Shanghai Richen Asset Management Co., Ltd. (上海融昌資產管理有限公司), director of Western Securities Co., Ltd. (西部證券股份有限公司) (Stock Code: 002673.SZ), general manager of Shanghai Chengtou Holding Investment Co., Ltd.(上海城投控股投資有限公司) as well as investment controller, vice president of Shanghai Chengtou Holding Co., Ltd.(上海城投控股股份有限公司)(Stock Code: 600649.SH). Mr. Zhuang is currently a deputy general manager of Tsinlien Group Company Limited (津聯集團有限 公司) and Tianiin TEDA Industrial Group Co., Ltd. (天津泰達實業集團有限公司) (formerly Tianiin Tsinlien Investment Holdings Co., Ltd. (天津津聯投資控股有限公司)), a director of Tianiin Lisheng Pharmaceutical Co., Ltd. (天津力生製藥股 份有限公司) (Stock Code: 002393.SZ), the chairman of Tianjin TEDA International Holding (Group) Co., Ltd. (天津市泰達 國際控股(集團)有限公司), a wholly-owned subsidiary of Tianjin TEDA Investment Holding Co., Ltd(天津泰達投資控股 有限公司), and Bohai Property Insurance Co., Ltd.(渤海財產保險股份有限公司). He has extensive experience in investment and capital operation.

NON-EXECUTIVE DIRECTORS

Mr. CUI Xiaofei, aged 49, was appointed as an Executive Director and Deputy General Manager of the Company on 29 August 2019 and re-designated as Non-Executive Director of the Company on 22 December 2021. Mr. Cui graduated from Northeastern University with a Bachelor's Degree in Economics in 1996 and obtained an Executive Master of Business Administration Degree from The University of Texas at Arlington, College of Business in 2012. Prior to joining the Company, he had served in various executive roles including secretary to president, project manager of corporate investment management department of China Iron & Steel Trade and Industry Group Corporation(中國鋼鐵工貿集團公司), project manager, director, general manager of Sinosteel Australia Pty Ltd (中鋼澳大利亞有限公司), director, general manager of Sinosteel Channar Pty Ltd (中鋼恰那鐵礦有限公司), vice president of Sinosteel Iron & Steel Co., Ltd. (中鋼鋼鐵有限公司), deputy general manager of China Shipbuilding Trading Co., Ltd. (中國船舶工業貿易有限公司), managing director of China Shipbuilding Industrial Complete Equipment & Logistics Co., Ltd. (中船工業成套物流有限公司), chairman of Beijing Blue Duck Spring Co., Ltd. (北京藍鴨冰泉有限公司) as well as director, general manager of Bulk International Pte. Ltd. (大宗國際有限公司). Mr. Cui is currently the vice-chairman of Tsinlien Group Company Limited (津聯集團有限公司) and Tianjin TEDA Industrial Group Co., Ltd. (天津泰達實業集團有限公司) (formerly Tianjin Tsinlien Investment Holdings Co., Ltd. (天津泰達投資控股有限公司)). He has extensive experience in finance and international business.

NON-EXECUTIVE DIRECTORS (Continued)

Mr. CHEUNG Wing Yui, Edward, BBS, aged 72, was appointed as an independent non-executive director of the Company in November 1997 and re-designated as Non-Executive Director of the Company in September 2004. Mr. Cheung received a Bachelor of Commerce Degree in Accountancy from the University of New South Wales, Australia and is a member of CPA Australia. He has been a practicing solicitor in Hong Kong since 1979 and is a consultant of the law firm Woo Kwan Lee & Lo. He was admitted as a solicitor in the United Kingdom and as an advocate and solicitor in Singapore. Mr. Cheung is a director of a number of companies listed on the Stock Exchange, namely being a deputy chairman and a non-executive director of SmarTone Telecommunications Holdings Limited (Stock Code: 315) and SUNeVision Holdings Ltd. (Stock Code: 1686), a non-executive director of Tai Sang Land Development Limited (Stock Code: 89) and Transport International Holdings Limited (Stock Code: 62). In addition, he is currently a member of Sponsorship & Development Fund Committee and a court member of The Open University of Hong Kong and the Honorary Council Member of the Hong Kong Institute of Directors Limited. He has held the position of the deputy chairman of The Open University of Hong Kong, a director of The Community Chest of Hong Kong, a member of the Labour and Welfare Department's Lump Sum Grant Steering Committee, a member of the Appeal Board established under the Accreditation of Academic and Vocational Qualifications Ordinance, a member of the Board of Review (Inland Revenue Ordinance), the deputy chairman of the Hong Kong Institute of Directors Limited, a director of Po Leung Kuk, the vice chairman of the Mainland Legal Affairs Committee of the Law Society of Hong Kong, Mr. Cheung was awarded the Bronze Bauhinia Star (BBS) in 2013. He was awarded an honorary degree of Doctor of Business Administration from the Open University of Hong Kong in 2016.

INDEPENDENT NON-EXECUTIVE DIRECTORS

Dr. CHENG Hon Kwan, GBS, JP, aged 94, was appointed as an Independent Non-Executive Director of the Company in June 2001. Dr. Cheng has also been serving as the Chairman of the Remuneration Committee, a member of the Audit Committee and the Nomination Committee of the Company. Dr. Cheng obtained his Bachelor's Degree in Civil Engineering from Tianjin University and a postgraduate diploma from Imperial College of Science and Technology, London. He has been awarded Honorary Doctoral Degrees from Hong Kong University of Science and Technology, City University of Hong Kong, Open University of Hong Kong, and Open University, UK. He is a Fellow of Imperial College and City and Guilds London Institute. He is a past President, Honorary Fellow and Gold Medallist of the Hong Kong Institution of Engineers; past Vice President, Fellow and Gold Medallist of the Institution of Structural Engineers, Fellow of the Institution of Civil Engineers, United Kingdom and the American Society of Civil Engineers and Honorary Fellow of Engineers Australia. He is also an Honorary Member of the Hong Kong Institute of Planners and the Hong Kong Institute of Architects; State Class I Registered Structural Engineer Qualification. He is also an authorized person and registered structural engineer. Dr. Cheng is a former Chairman of Hong Kong Housing Authority and Transport Advisory Committee. He was a Standing Member of the Tianiin Committee of the Chinese People's Political Consultative Conference (CPPCC) and is a permanent Honorary Chairman of the Hong Kong Tianjin Friendship Association and Chairman of the Tianjin CPPCC Former Hong Kong and Macau Members Friendship Association. Dr. Cheng is currently an independent non-executive director of Agile Group Holdings Limited (Stock Code: 3383), a company whose shares are listed on the Stock Exchange.

INDEPENDENT NON-EXECUTIVE DIRECTORS (Continued)

Mr. MAK Kwai Wing, Alexander, BSoc.Sc., ATIHK, FCPA (Aust.), aged 72, was appointed as an Independent Non-Executive Director of the Company on 27 October 2009. He is also the Chairman of the Investment Committee, a member of the Audit Committee, the Remuneration Committee and the Nomination Committee of the Company. Mr. Mak graduated from The University of Hong Kong with a degree of Bachelor of Social Science. He is also a Fellow of CPA Australia and an associate of The Taxation Institute of Hong Kong. Mr. Mak has over 40 years of experience in the taxation field. He has extensive experience in Hong Kong corporate and individual tax planning and has assisted a vast number of clients in South East Asia in developing effective tax strategies to minimize their tax exposure in the region. Mr. Mak was formerly an assessor with the Inland Revenue Department, In July 2006, he joined Mazars Tax Services Limited ("Mazars") as an executive director, became its managing director in January 2008 and then Senior Advisor from September 2014 to June 2017. Before joining Mazars, Mr. Mak was a tax principal in Ernst & Young and took an early retirement in January 2004 to pursue his governorship of Rotary International District 3450 and also his own consulting business. Currently, Mr. Mak is a member of Hong Kong Professional Consultants Association, the Treasurer of Senior Citizen Home Safety Association and an independent non-executive director of K & P International Holdings Limited (Stock Code: 675), a company whose shares are listed on the Stock Exchange. Previously, Mr. Mak had served as the chairman of Tax Specialization Development Working Group of Hong Kong Institute of Certified Public Accountants, the president of The Taxation Institute of Hong Kong; the vice chairman of Steering Committee of Hong Kong Network of Virtual Enterprises; the governor of Rotary International District 3450; the chairman of Practice Firm Steering Committee of Hong Kong Institute of Vocational Education (Tsing Yi) and District Rotary Foundation Committee of Rotary International District 3450; a treasurer of The Hong Kong Road Safety Association, H5N1 Concern Group and The Hong Kong International Film Festival Society Limited; a member of taxation committee of Hong Kong Institute of Certified Public Accountants; a member of the Road Safety Council, Joint Liaison Committee on Taxation, Hospital Authority Public Complaints Committee, Hospital Governing Committee of Hong Kong Eye Hospital and Kowloon Hospital; and a part-time member of Hong Kong Government's Central Policy Unit.

Ms. NG Yi Kum, Estella, aged 64, was appointed as an Independent Non-Executive Director of the Company on 28 July 2010. She is also the Chairman of the Audit Committee and a member of the Nomination Committee of the Company. Ms. Ng is the Deputy Chairman and Executive Director, Chief Strategy Officer & Chief Financial Officer and Company Secretary of Tse Sui Luen Jewellery (International) Limited (Stock Code: 417), a company whose shares are listed on the Stock Exchange. From January 2008 to April 2014, Ms. Ng was the Chief Financial Officer of Country Garden Holdings Company Limited (Stock Code: 2007), a company whose shares are listed on the Stock Exchange. From September 2005 to November 2007, she was an executive director of Hang Lung Properties Limited ("Hang Lung") (Stock Code: 101), a company whose shares are listed on the Stock Exchange. Prior to her joining in Hang Lung in 2003, she was employed by the Stock Exchange in a number of senior positions, most recently as senior vice president of the Listing Division. Prior to that, she gained valuable auditing experience with Deloitte Touche Tohmatsu. Ms. Ng is a qualified accountant and holds a Master of Business Administration degree from the Hong Kong University of Science and Technology. She is an associate of The Institute of Chartered Accountants in England and Wales. The Chartered Governance Institute, a fellow of the Association of Chartered Certified Accountants and the Hong Kong Institute of Certified Public Accountants and a member of the American Institute of Certified Public Accountants. She has been an elected member of Quality Tourism Services Association Governing Council (Retailer Category) since February 2019. She has also contributed her time to various public service appointments, including being a co-opted member of the audit committee of the Hospital Authority until November 2013. Ms. Ng is currently an independent non-executive director of CMGE Technology Group Limited (Stock Code: 302), Comba Telecom Systems Holdings Limited (Stock Code: 2342), CT Vision S.L. (International) Holdings Limited (formerly CT Vision (International) Holdings Limited) (Stock Code: 994), KWG Living Group Holdings Limited (Stock Code: 3913) and Powerlong Commercial Management Holdings Limited (Stock Code: 9909), all companies are listed on the Stock Exchange. Ms. Ng served as an independent non-executive director of China Power Clean Energy Development Company Limited (Stock Code: 735) until 19 August 2019.

INDEPENDENT NON-EXECUTIVE DIRECTORS (Continued)

Mr. WONG Shiu Hoi, Peter, aged 81, was appointed as an Independent Non-Executive Director of the Company on 21 December 2012. He is also a member of the Audit Committee of the Company. Mr. Wong holds a Master of Business Administration Degree from the University of East Asia, Macau (now known as the University of Macau). He possesses over 40 years of experience in the financial services industry. Mr. Wong is the past chairman of The Hong Kong Institute of Directors and was a director of the Hong Kong Securities and Investment Institute, an executive director, deputy chairman and chief executive of Haitong International Securities Group Limited as well as an overseas business advisor of Haitong Securities Company Limited. He is currently an advisor of Our Hong Kong Foundation and an independent non-executive director of Agile Group Holdings Limited (Stock Code: 3383) and Tai Hing Group Holdings Limited (Stock Code: 6811), both companies are listed on the Stock Exchange. Mr. Wong also served as a consultant of Halcyon Holdings Limited until 1 August 2021 and an independent non-executive director of High Fashion International Limited (Stock Code: 608) and Target Insurance (Holdings) Limited (Stock Code: 6161) until 4 June 2021 and 9 August 2021 respectively.

Dr. LOKE Yu, alias LOKE Hoi Lam, aged 72, was appointed as an Independent Non-Executive Director of the Company on 21 December 2012. He is also a member of the Audit Committee of the Company. He has over 42 years of experience in accounting and auditing for private and public companies, financial consultancy and corporate management. He holds a Master of Business Administration Degree from Universiti Teknologi Malaysia and a Doctor of Business Administration Degree from University of South Australia. Dr. Loke is a Fellow member of The Institute of Chartered Accountants in England and Wales, Hong Kong Institute of Certified Public Accountants and The Hong Kong Chartered Governance Institute (formerly The Hong Kong Institute of Chartered Secretaries). He is also a member of The Hong Kong Independent Non-Executive Director Association. Currently, he serves as a non-executive director of Veson Holdings Limited (Stock Code: 1399) and also serves as an independent non-executive director of Times Universal Group Holdings Limited (Stock Code: 2310), Hang Sang (Siu Po) International Holding Company Limited (Stock Code: 3626), Hong Kong Resources Holdings Company Limited (Stock Code: 2882), Matrix Holdings Limited (Stock Code: 1005), China Silver Technology Holdings Limited (formerly TC Orient Lighting Holdings Limited) (Stock Code: 515), TradeGo FinTech Limited (Stock Code: 8017), Crazy Sports Group Limited (formerly V1 Group Limited) (Stock Code: 82) and Zhenro Properties Group Limited (Stock Code: 6158), all of these companies are listed on the Stock Exchange. He also served as an independent non-executive director of Lamtex Holdings Limited (Stock Code: 1041), Tianhe Chemicals Group Limited (Stock Code: 1619), CIMC-TianDa Holdings Company Limited (Stock Code: 445), Zhong An Real Estate Limited (Stock Code: 672) and Chiho Environmental Group Limited (Stock Code: 976) until 23 March 2020, 31 May 2020 and 25 January 2021, 10 June 2021 and 6 December 2021 respectively.

SENIOR MANAGEMENT

Ms. SHI Jing, aged 51, Assistant to General Manager of the Company until 10 March 2022. Ms. Shi graduated from the Tianjin University of Finance and Economics with a Bachelor's Degree in Economics in 1992 and a Master's Degree in Economics in 1995. She has been in corporate finance (domestic and foreign) and financial management for many years. Ms. Shi joined the Company since 2005 and has served in various roles including manager of finance department of Tianjin Development Assets Management Co., Ltd. (天津發展資產管理有限公司) and general manager of audit and legal affairs department of the Company. Prior to joining the Company, she was a commissioner of finance of Ting Hsin International Group (頂新國際集團), vice president of corporate finance department of Fengyuan Consulting (Shanghai) Co., Ltd. (豐元諮詢(上海)有限公司) and senior associate of finance department of Tingyi (Cayman Islands) Holding Corp. Ms. Shi is currently a director of Tsinlien Group Company Limited (津聯集團有限公司) and the deputy secretary of the party committee and director of Tianjin TEDA Industrial Group Co., Ltd. (天津泰達實業集團有限公司) (formerly Tianjin Tsinlien Investment Holdings Co., Ltd. (天津津聯投資控股有限公司)). She also served as a non-executive director of Binhai Investment Company Limited (Stock Code: 2886) and Dynasty Fine Wines Group Limited (Stock Code: 828) until 26 July 2018 and 1 October 2020 respectively, a director of Tianjin Lisheng Pharmaceutical Co., Ltd. (天津力生製藥股份有限公司) (Stock Code: 002393.SZ) until 25 February 2022 and an executive director of Tianjin Port Development Holdings Limited (Stock Code: 3382) until 29 March 2022.

Ms. WANG Lan, aged 53, Assistant to General Manager of the Company. Ms. Wang is a senior accountant with the qualifications of certified public accountant and certified public valuer of the PRC. She graduated from the Tianjin University of Finance and Economics with a Bachelor's Degree in Statistic in 1990 and a Master's Degree in Professional Accountancy from the Chinese University of Hong Kong in 2006. Ms. Wang joined the Company since 1998 and has served in various roles including manager of finance department of Tianjin Development Assets Management Co., Ltd. (天津發展資產管理有限公司), assistant manager of finance department of the Company, assistant supervisor of the Tianjin representative office of the Company, general manager of Tianjin First Hotel Ltd. (天津第一飯店有限公司), general manager of investment and development department of the Company and Tsinlien Group Company Limited (津聯集團有限公司) ("Tsinlien"), supervisor of the office of the board of directors and supervisors of Tianjin TEDA Industrial Group Co., Ltd. (天津泰達實業集團有限公司) (formerly Tianjin Investment Holdings Co., Ltd. (天津津聯投資控股有限公司)) ("TEDA Industrial"), head of investment planning department of TEDA Industrial and head of assets management department of the Company, Tsinlien and TEDA Industrial. She is currently a director and assistant to general manager of Tsinlien, a director of Tianjin Bohai State-owned Assets Management Co., Ltd. (天津渤海國有資產經營管理有限公司) as well as the secretary of the board and assistant to general manager of TEDA Industrial.

Mr. CHONG Ching Hei, aged 49, Chief Financial Officer of the Company. Mr. Chong graduated from the Hong Kong Polytechnic University with a Master's Degree in Professional Accounting. He was admitted as a member of the Hong Kong Institute of Certified Public Accountants in October 1999 and has extensive experience in auditing and corporate finance. Mr. Chong previously worked for Deloitte Touche Tohmatsu for over seven years. During the period from 2004 to 2006, he served as a financial controller and company secretary of Coastal Rapid Transit Company Limited, a wholly-owned subsidiary of the Company. Prior to re-joining the Company in July 2013, Mr. Chong was the financial controller and company secretary of Jianhua Concrete Pile Holdings Limited.

Ms. LEE Su Yee, Bonnia, aged 44, Company Secretary of the Company. Ms. Lee graduated from the City University of Hong Kong with a Master of Science Degree in Professional Accounting and Corporate Governance. She is an associate of both The Hong Kong Chartered Governance Institute (formerly The Hong Kong Institute of Chartered Secretaries) and The Chartered Governance Institute. Ms. Lee is also a holder of the Practitioner's Endorsement from The Hong Kong Chartered Governance Institute. She joined the Company since October 2010 as an assistant company secretary and has extensive experience in company secretarial practice.

This Environmental, Social, and Governance ("ESG") Report is prepared in accordance with the Environmental, Social and Governance Reporting Guide (the "HKEx ESG Guide") as set out in Appendix 27 of the Rules Governing the Listing of Securities on the Stock Exchange (the "Listing Rules") and aims to provide stakeholders a comprehensive overview on our ESG policies, initiatives as well as performance.

REPORTING SCOPE

This ESG report covers Tianjin Development Holdings Limited's ("the Group", "we", "our" or "us") principal operating segments of utilities, pharmaceutical and electrical and mechanical for the period from 1 January to 31 December 2021 (the "Reporting Period", "FY2021"). The report includes only material ESG issues which are identified by the Group through materiality assessment and only covers the entities directly controlled by the Group. Tianjin Tianduan Press Co., Ltd. (天津市天鍛壓力機有限公司) ("Tianjin Tianduan") has been disposed in 2021 and therefore, 2021 data in this report exclude data relating to Tianjin Tianduan.

REPORTING PRINCIPLES

The preparation of this report adheres to four reporting principles, namely materiality, quantitative, consistency, and balance.

- Materiality: the final disclosing ESG issues have been confirmed by the management and the Board of the Company according to the stakeholder engagement of identified material ESG issues during the Reporting Period.
- 2) Quantitative: the Group monitored various Key Performance Indicators ("**KPI**") during the Reporting Period with comparison of historical data in order to evaluate and validate the effectiveness of ESG policies and management system. For all standards and methods adopted for calculating the KPI (if applicable), please refer to the relevant sections in the report.
- 3) Balance: Our ESG report provides an unbiased picture of the ESG performance of our Company.
- 4) Consistency: Our Company adopted consistent methodologies in the KPI calculation by comparing historical ESG data over time.

Based on these principles, we have conducted materiality assessment to assess the relative importance of the ESG topics identified and have adopted a consistent methodologies to gather quantitative information, with narrative and comparative data where appropriate. This report also aims to provide an unbiased picture of the Group's ESG performance, while avoiding selection, omission or presentation formats that may mislead the reader.

ESG GOVERNANCE

The Group committed to incorporating sustainability into our daily operations and understanding stakeholders' expectations of our ESG practices. An ESG governance structure is established to develop and implement various ESG policies, initiatives and plans across the Group.

We are responsible for overseeing the ESG activities of the Group. It defines and approves ESG-related policies, targets and strategies from the Group perspective, and reviews the progress made against them at least annually. An ESG working group, comprising representatives from the abovementioned principal operating segments and each of the key functions, has been established to collect ESG data and facilitate the ESG reporting process. The key functions include Company Secretary, Finance, Human Resources, Administrative, Purchasing, Customer Services and Strategic Planning departments, thereby allowing the Group to disclose necessary information across our operations in order to present a balanced picture of our ESG performance. The ESG working group is also responsible for overseeing the implementation of ESG policies and strategies, and report regularly to the Board. The Board is fully aware of the importance of controlling and managing ESG-related risks and continuously reviews the strategy and policy direction of the Group in relation to its ESG areas, in order to ensure the effectiveness of the risk management, compliance, and corresponding internal control system within the aspects of ESG. Business functions in each principal operating segments are on the frontline to identify relevant ESG issues during daily operations and report them to their respective representatives in ESG Working Group. They are also primarily responsible for tailoring their own ESG implementation plans. The Group also continuously monitor the ESG-related risks by ensuring that relevant ESG risks are considered in the annual risk assessment process, and appropriate internal controls are in place to manage the risks.

In order to drive further improvement on our sustainability performance, the Group has established several environmental targets:

- 5% deduction on air emissions and water discharge intensity per revenue in RMB'000 by 2025 as compared with FY2019;
- 5% deduction on hazardous waste production intensity per revenue in RMB'000 by 2025 as compared with FY2019;
- 5% deduction on intensity of electricity consumption (as well as greenhouse gas emission) for electrical and mechanical, pharmaceutical and utilities (water) segment and steam consumption (as well as greenhouse gas emission) for utilities (heat and thermal power) segment per revenue in RMB'000 by 2025 as compared with FY2019; and
- 5% deduction on intensity of water consumption per revenue in RMB'000 by 2025 as compared with FY2019.

Note: The environmental targets has been revised to be comparing with revenue due to a more reasonable comparative to the business operations. As Tianjin Tianduan has been disposed in FY2021, the target setting would exclude Tianjin Tianduan for the ease of comparison.

The Group has appointed an external consultant to perform independent review regularly in order to ensure the adequacy and effectiveness of our risk management and internal control systems. For details, please refer to the section "RISK MANAGEMENT AND INTERNAL CONTROL" in the Corporate Governance Report of the Group.

The Group recognises the importance of stakeholder participation to the long-term success of our business. If we are going to ride the wave of transitions and sustain our business in long-term, we have to understand, prioritise and align the interests and concerns of our key stakeholders in different ESG issues to our corporate strategies. We have established various communication channels to reach out to different stakeholders' to collect their points of views and concerns, including those related to ESG issues of the Group. The Group's key stakeholder groups are employees, clients, investors/stockholders, suppliers, business partners, government, social groups and public. Our normal engagement channels with these key stakeholders include emails and phone communications, meetings, trainings, workshops, employee activities, corporate websites, Annual General Meeting, Annual and Interim Reports, site visits, voluntary activities, as well as sponsorship and donations. In addition, the Group has specifically invited employees, shareholders, services providers, and one of the associated companies to participate in a materiality assessment survey during the Reporting Period.

In addition, during the outbreak of Coronavirus Disease 2019 (the "Coronavirus") pandemic, the Group has also adopted various e-channels to maintain our communications with various stakeholders.

Through our established engagement channels, we have reviewed the feedback from our stakeholders, identified relevant ESG issues and mapped out the prioritisation of their materiality to our business as well as to the stakeholders. The table below highlights the ESG issues which are determined to be material to the Group covered in this report:

HKE	x ESG Guide Reference	Mat	erial ESG issues	Level of importance
Gen	eral			
Gen	eral	1.	Compliance with relevant laws and regulations	Critical
		2.	Risk management	Highly important
		3.	Corporate governance	Highly important
Α.	Environmental			
A 1.	Emissions	4.	Air emissions and water discharge	Moderately important
		5.	Greenhouse gas emissions	Moderately important
		6.	Waste management	Moderately important
A2 .	Use of resources	7.	Energy consumption	Highly important
		8.	Water usage	Moderately important
		9.	Clean water source	Highly important
		10.	Packaging materials	Moderately important
۱3.	The environment and	11.	Environmental impact management	Highly important
	natural resources			
\4 .	Climate change	12.	Impact of climate change	Moderately important
В.	Social			
B1.	Employment	13.	Remunerations and benefits	Highly important
		14.	Equal opportunity and anti-discrimination	Critical
32.	Health & safety	15.	Workplace health and safety	Critical
33.	Development and training	16.	Employee development and training	Moderately important
34.	Labour standards	17.	Prevention of child and forced labour	Highly important
35.	Supply chain management	18.	Responsible procurement	Highly important
36.	Product responsibility	19.	Product and service quality	Highly important
		20.	Pharmaceutical product safety	Moderately important
B7.	Anti-corruption	21.	Anti-corruption and money laundering	Critical
B8.	Community investment	22.	Community programmes, donation and award	Moderately important

Note: The principal subsidiaries of the Group covered in this report are Tianjin TEDA Tsinlien Water Supply Co., Ltd. ("Water Company"), Tianjin TEDA Tsinlien Heat & Power Co., Ltd. ("Heat & Power Company"), Tianjin Tianfa Heavy Machinery & Hydro Power Equipment Manufacture Co., Ltd. ("Tianfa Equipment") and Tianjin Lisheng Pharmaceutical Co., Ltd. ("Lisheng").

GENERAL

Compliance with relevant laws and regulations

Compliance with relevant laws and regulations, anti-corruption and money laundering risk, equal opportunity and anti-discrimination, and workplace health and safety were identified as top material issues during the Reporting Period. To address the concerns of our stakeholders, our operating segments have established regulatory departments or equivalent to keep up with regulatory updates. We have also established written policies and procedures to govern the operational process of key business procedures, such as recruitment and payroll, workplace safety, customer compliant handling and expense policies. The Group has zero tolerance policy towards money laundering activities. Whistleblowing channels have been developed to enhance our ongoing scrutinising mechanism over daily operations. Any identified cases would be reported and investigated in accordance with the established procedures promptly.

As a responsible employer, it is our primary responsibility to alleviate workplace hazards to our employees. Employees are always encouraged to seek appropriate instructions from their supervisors whenever they have any uncertainty on the operations. Not only have we conducted routine safety inspections on our production lines, we have also provided refresher safety trainings to keep our employees alert to potential dangers in the surroundings.

A. ENVIRONMENTAL

A1 Emissions

In order to protect the environment, the Group takes an active role to manage our air and greenhouse gas emissions, discharges into water and land, and hazardous and non-hazardous waste from our business operations. We are committed to meeting the requirements as set out in the local environmental laws and regulations, including but not limited to the "Environmental Protection Law of the People's Republic of China" (中華人民共和國環境保護法), the "Law of the People's Republic of China on Prevention and Control of Water Pollution" (中華人民共和國水污染防治法), the "Law of the People's Republic of China on the Prevention and Control of Atmospheric Pollution" (中華人民共和國環境保護稅法), the "Environmental Protection Tax Law of the People's Republic of China" (中華人民共和國環境保護稅法), the "Emergency Response Law of the People's Republic of China" (中華人民共和國突發事件應對法), and the "Law of the People's Republic of China on the Prevention and Control of Solid Waste" (中華人民共和國固體廢物污染環境防治法).

We have taken into consideration the environmental sustainability into our business processes. Internal policies and procedures have been established to provide guidelines on the monitoring of our air emissions and water discharge, as well as on our waste handling processes. We have also dedicated teams to monitor our environmental performance regularly, and corresponding controls have been implemented on high consumption areas.

There were no material non-compliance cases noted in relation to environmental laws and regulations during the Reporting Period.

A. ENVIRONMENTAL (Continued)

A1 Emissions (Continued)

Air emissions and water discharge

Statistics of our material air emissions and water discharge during the Reporting Period together with the comparative figures for the corresponding year in FY2020 are summarised as follows:

Type of emissions	FY2021 Total (Tonnes)	FY2020 Total (Tonnes)
Chemical Oxygen Demand (COD)	15.84	15.43
Ammoniacal Nitrogen (NH ₃ -N)	0.96	1.72
Nitrogen Dioxide (NO ₂)	1.78	2.98
Suspended Solids (SS)	3.86	3.74
Biochemical Oxygen Demand (BOD)	4.39	4.48
Wastewater	250,712.00	325,646.00

Note: The above statistics cover the air emissions and water discharge from Water Company, Tianjin Tianduan Tianfa Equipment and Lisheng in FY2020 and excluded Tianjin Tianduan in FY2021 due to the disposal of business. Heat & Power Company did not produce material air emission and water discharge due to the business operation nature.

	FY2021
Total air emissions and water discharge	Total (Tonnes)
Total (Tonnes)	250,738.83
Intensity (per revenue in RMB'000)	0.15

During the Reporting Period, Lisheng has utilised the ultrafiltration concentrated water from the water production station, and aimed to saving up to 1,000 tonnes of water per month in order to reduce the emission of wastewater and aim to achieve our target on air emission and water discharge.

To ensure the Group meets relevant standards, in addition to regular assessments and controls of air emissions and water discharge, we have also adopted various initiatives to reduce our emission levels, including:

- Enclosed shot-blasting equipment(噴丸密閉設備) and fiberglass filter cotton(玻璃纖維過濾棉) with activated carbon have been installed to filter emissions generated from our operations.
- Welding fumes generated from factories have been collected by gas-collecting hood (集氣罩) to reduce the amount of dust emissions in the air.
- Fume purification facilities have been installed in the canteen.

EV0004

A. ENVIRONMENTAL (Continued)

A1 Emissions (Continued)

Air emissions and water discharge (Continued)

- Water treatment facilities have been put in place and licensed contractors have been engaged to collect and handle the sewage from operations.
- Thickening process has been adopted to reduce water composition in sewage and wastewater discharge, and improve water efficiency by reusing the effluent.
- On-going monitoring and adjusting the use of chemical dosage to enhance sedimentation during water purification process.
- COD online monitoring system has been established to ensure that the COD level met the regulatory standards before discharging. The system was interconnected with the government environmental monitoring platform to facilitate real-time data transmission and monitoring.
- Environmentally friendly coal-fired boilers have been deployed to replace the old ones for reducing the level of both air emission and industrial wastewater discharged.
- Collect the ultrafiltration concentrated water from the water production station for recirculating cooling water and water refill for water-sealing vacuum pump.

With the implementation of the abovementioned measures, both absolute air emissions and water discharge and consumption intensity have been reduced compared to FY2019.

Greenhouse gas emissions

The major source of our carbon emissions is from the energy consumption. There were 561,653.38 tonnes (FY2020: 565,033.91 tonnes) of the energy-related carbon dioxide equivalent (CO_2e) generated from our operations during the Reporting Period and we have implemented various energy-saving initiatives to help reduce our carbon footprint. Please refer to the "Energy Consumption" section below for our energy consumption data and reduction initiatives.

Greenhouse gas emission	FY 2021 (in tonnes)	Intensity (per revenue in RMB'000)
Direct emission (Scope 1)	5,465.98	0.0033
Indirect emission (Scope 2)	556,187.40	0.21

Note: The carbon emissions are calculated with reference to the "Greenhouse Gas Protocol" published by the World Business Council for Sustainable Development and the World Resources Institute, the "Environmental Key Performance Indicators Reporting Guide" of HKEx, the "Baseline Emission Factors for Regional Power Grids of China" published by the Ministry of Ecology and Environment of China and "The UK Government Conversion Factors for greenhouse gas reporting" published by the Department for Environment, Food & Rural Affairs of the United Kingdom. Heat & Power Company did not contribute to any direct emission (scope 1) due to the business operation nature.

A. ENVIRONMENTAL (Continued)

A1 Emissions (Continued)

Waste management

The major types of industrial waste for the Group are the commercial waste produced from the manufacturing processes of our electrical and mechanical segment and solid waste, including commercial waste and industrial waste, generated from our pharmaceutical segment. The total amount of non-hazardous waste produced by the above-mentioned segments was 1,139.00 tonnes (FY2020: 1,382.00 tonnes) during the Reporting Period. The overall decrease was caused by no major renovation projects at the factory of Lisheng in FY2021 which caused a significant decrease of construction dregs.

Non-hazardous waste in FY2021	Consumption (in tonnes)	Intensity (per revenue in RMB'000)
Total (Tonnes)	1,139.00	0.00082

Note: The above statistics only cover the non-hazardous waste produced by Tianfa Equipment and Lisheng as Water Company and Heat & Power Company did not produce material non-hazardous waste in the production process.

The utilities, electrical and mechanical and pharmaceutical segments had generated hazardous waste during their operation, which included used oil, scrap mica, oily waste, organic waste, toxic waste carbon and scraped drugs. During the Reporting Period, the total amount of hazardous waste produced by the above-mentioned segments was 226.65 tonnes (FY2020: 147.32 tonnes).

In terms of general commercial and industrial waste management, wastes have been disposed in accordance with the "Standard for Pollution Control on the Storage and Disposal Site for General Industrial Solid Wastes" (一般工業 固體廢物貯存、處置場污染控制標準). The standard provides guidelines on the storage of general industrial solid waste, as well as the design, operation, management, pollution control and monitoring requirements of the site selected for waste disposal.

Total hazardous waste	Total (Tonnes)
Total (Tappea)	226.65
Total (Tonnes) Intensity (per revenue in RMB'000)	0.00014

Note: The above statistics only cover the hazardous waste produced by Water Company, Tianfa Equipment and Lisheng as Heat & Power Company did not produce material hazardous waste in the production process.

A. ENVIRONMENTAL (Continued)

A1 Emissions (Continued)

Waste management (Continued)

In order to achieve our target on reducing the amount of waste generated, solid waste collection points have been established to centralise the storage of solid waste so as to avoid pollution. Recyclable solid wastes have been collected and recycled by designated departments. All hazardous wastes have been collected and handled by licensed service providers during the Reporting Period. During the Reporting Period, the hazardous waste intensity has increased comparing with FY2019 due to the trial production runs and experiments in pharmaceutical segment and scrap of drug recycling resulting in the higher waste acid generated. The waste acid are expected to be reduced after the development project is completed and thus, to achieve the target of by reducing the hazardous waste intensity.

The storage of hazardous waste has fulfilled the "Standard for Pollution Control on Hazardous Waste Storage"(危險 廢物貯存污染控制標準), which stipulates the requirements in handling, storage and disposal of hazardous waste, and trainings have been provided to our employees on hazardous waste management. The Group has no significant hazardous chemicals used in our operations.

A2 Use of Resources

The Group conserves resources for environmental and operating efficiency purposes. We closely monitor the utilisation of various resources and regularly report the related performance, as well as timely consider the appropriate remedial actions where necessary. The Group complies with the requirements set out in the "Law of the People's Republic of China on Energy Conservation" (中華人民共和國節約能源法) and encourages reuse and recycling practices in our operations.

Energy consumption

Statistics of our consumption of the direct and indirect energy during the Reporting Period together with the comparative figures for FY2020 are shown as below:

Consumption		Intensity		
			(per revenue in RMB'000)	
Туре	FY2021	FY2020	FY2021	FY2020
Petrol (Tonnes)	52.41	55.32	0.000032	0.000023
Diesel (Tonnes)	1.29	5.56	0.0000050	0.0000058
Natural gas (m³)	2,588,905.00	3,190,759.00	1.57	1.35
Electricity (kWh)	43,073,389.00	49,519,381.00	15.89	15.38
Heat (GJ)	5,712.00	5,327.00	0.022	0.021
Steam (Tonnes)	3,966,815.00	3,926,273.00	1.84	1.96

Note: The above statistics cover the major types of energy consumed by Water Company, Heat & Power Company, Tianjin Tianduan, Tianfa Equipment and Lisheng in FY2020 and excluded Tianjin Tianduan in FY2021 due to the disposal of business. The electricity consumption data has been revised in this report after a further review of the data reported by Tianfa Equipment in FY2020. The above intensity calculation has been revised from per employee to per revenue in RMB'000 due to a more reasonable comparative to the business operations.

A. ENVIRONMENTAL (Continued)

A2 Use of Resources (Continued)

Energy consumption (Continued)

We are committed to achieving our target to reduce the indirect energy used and we have assigned relevant personnel to conduct energy inspections by doing regular analysis of energy consumption in a timely manner in order to strengthen the management of energy use and inspect whether there is abuse of energy. The decrease of intensity in steam was mainly due to resumption of sales and production after the Coronavirus of Heat & Power Company in FY2021. The decrease of intensity in electricity was due to the decline of overall reduction of pharmaceuticals production of Lisheng in FY2021.

The Group has implemented energy reduction initiatives during the Reporting Period:

- Establishing energy management systems to monitor and control the use of energy.
- Deploying high-efficiency machines and equipment.
- Replacing halogen light bulbs with LED lighting in the warehouse.
- Implementing solar water heating systems and automated temperature control systems.
- Switching off non-essential lighting and reducing the use of air-conditioning.
- Controlling the use of corporate vehicles and performing regular maintenance to reduce the fuel consumption.
- Replacing coal-fired boiler with steam boiler.
- Transforming the thermal control system in pharmaceutical drying chamber from hot water to steam plate type heat exchanger (原板式換熱器).
- Engaging our staff through trainings and various activities to raise the awareness of energy saving.
- Installing automatic heating stations to self-regulate the secondary supply temperature (二次側供溫) based on the outdoor temperature.
- Setting limit for the use energy e.g. steam.
- Optimise air conditioning system according to the workshop environment by adjusting the fan speed to reduce power consumption.

With the implementation of the abovementioned measures, both absolute water consumption and consumption intensity have been reduced compared to FY2020 and we are expecting that the reduction would continue in order to achieve our target.

A. ENVIRONMENTAL (Continued)

A2 Use of Resources (Continued)

Water usage

During the Reporting Period, the aggregate amount of water consumed by Water Company, Heat & Power Company, Tianfa Equipment and Lisheng was 1,906,123.00 tonnes, with an intensity of 0.70 tonnes per revenue in RMB'000 (FY2020 Consumption: 1,736,532.00 tonnes; FY2020 Intensity: 0.54 tonnes per revenue in RMB'000).

Note: The above intensity calculation has been revised from per employee to per revenue in RMB due to a more reasonable comparative to the business operations. Water consumption has included Tianjin Tianduan in FY2020 and excluded in FY2021 due to the disposal of business.

Although the increase of water consumption is attributed to the out of use of groundwater resulting in an increase of water consumption by Heat & Power Company, we have implemented water saving measures. These include the following:

- Recycling and reusing the wastewater for lawn irrigation and flushing water.
- Implementing water circulation systems across the manufacturing process to reduce the consumption of steam, which is expected to save up to 2,500 tonnes of steam annually.
- Installing water efficient devices.
- Carrying out periodic inspection and replacement on water pipes to prevent leakages.
- Replacing wet cooling tower from open circuit to closed to reduce usage of water during circulation.

With the implementation of the abovementioned measures, both absolute water consumption and consumption intensity have been reduced compared to FY2019.

Packaging materials

Our pharmaceutical segment consumes packaging materials for containing and protecting our pharmaceutical products while Tianfa Equipment also consumes a small amount of packaging materials. Despite the fact that using packaging materials is inevitable, we strive to minimise the packaging materials by adopting simple design, as well as using recycled and recyclable materials as possible. We have also set up consumption quotas for each type of packaging materials, allowing us to closely monitor and evaluate the usage of packaging materials at the end of every production month. During the Reporting Period, our total packaging materials used for protecting our pharmaceutical products by Lisheng was 3,485.37 tonnes (FY2020: 2,619.31 tonnes) which have been increased compared to FY2020 due to the return of normal production levels after the Coronavirus.

A. ENVIRONMENTAL (Continued)

A3 The Environment and Natural Resources

Environmental impact management

The Group is devoted to minimising our environmental impact through performing regular assessments and continuous monitoring of the environmental risks in our operations. We continue to refine and advance our environmental initiatives to assimilate the green concept into our product lifecycles. Materials and production technologies that may cause substantial environmental pollutions are prohibited.

Apart from the emissions and use of resources described above, we are actively managing other key areas of impacts, including the noise generated from our transformers and construction works during the Reporting Period.

To better control and mitigate our environmental impact, we have developed environmental systems that meet the ISO 14000 Environmental Management System Standard with key features including:

- Developing operating procedures and maintenance schedules in relation to environmental facilities, in order to ensure that the facilities are in good working condition throughout the operations.
- Providing induction orientation and trainings to technicians to enhance their environmental knowledge and ensure the smooth operations of all environmental protection facilities.
- Engaging qualified consultants to conduct environmental assessment on development or renovating projects.
- Informing local environmental authorities regularly of the progress against environmental protection and pollution control and the respective results.
- Integrating environmental protection elements into performance evaluation to ensure that the environmental targets can be effectively implemented as appropriate.

A4 Climate Change

Impact of climate change

The Group has considered the climate change in our annual enterprise risk management process to evaluate if there has been any significant climate-related risks that may impact our business operations. Contingency business plans regarding the possible scenarios under various extreme weather conditions have been established, and we have purchased relevant insurance policies to protect our production, assets and employees. The management teams of principle operations actively monitor the climate conditions and are responsible in implementing various measures, such as flexible working arrangement to tackle with any unanticipated crisis brought by extreme weathers, and to eliminate potential hazards to our production as well as employees.

B. SOCIAL

B1 Employment

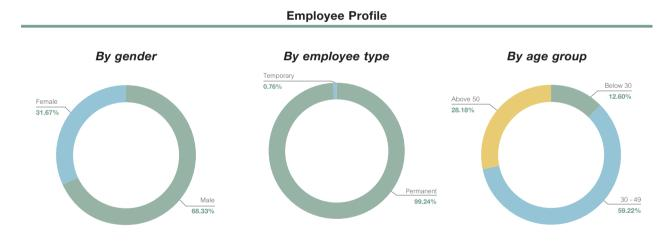
Remuneration and benefits

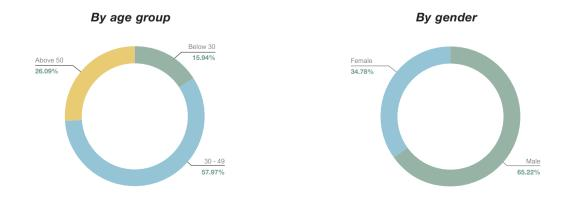
The Group promotes ethical and fair labour policies in the interest of our people. We value and respect the rights of our employees. To uphold the labour standards and fulfil our obligation as well as responsibilities as employer, our operating segments have established comprehensive guidelines with reference to the relevant labour laws and regulations to govern the employee compensation and dismissal, recruitment and promotion, working hours and leaves policy, equal opportunity and other welfares, which have been clearly communicated to relevant employees and are regularly reviewed where necessary to ensure proper execution.

Equal opportunity and anti-discrimination

The Group also promotes equal opportunity and other welfare, and we will consider hiring disabled persons where appropriate. The Group consistently follows the requirements as set out in the related law and regulations, including the "Labour Law of the People's Republic of China" (中華人民共和國勞動法), the "Labour Contract Law of the People's Republic of China" (中華人民共和國勞動合同法) and the "Trade Union Law of the People's Republic of China" (中華人民共和國工會法).

There were no material non-compliance issues noted regarding our labour practices during the Reporting Period. By the end of FY2021, the Group's principal operating segments have a total workforce of 2,381 employees (FY2020: 3,250 employees) based in Northern China region with a turnover rate of around 5.80% (FY2020: 4.33%).





Composition of turnover

B. SOCIAL (Continued)

B1 Employment (Continued)

Labour practices

	Turnover Rate				
	By gend	er	Ву	age group	
Reporting Year	Male	Female	Below 30	30-49	Above 50
FY2021	5.53%	6.37%	7.33%	5.67%	5.37%
FY2020	4.13%	4.00%	4.12%	3.35%	5.66%

B2 Health and Safety

Workplace health and safety

Health and safety of each and every employee is of paramount importance to us. The Group has compelling responsibility to protect the well-being of workers and minimise the possibility of accidents which may lead to immeasurable and irreparable workplace injuries. We strictly follow the "State Administration of Work Safety Act" (國家安全生產法), the "Fire Control Law of the People's Republic of China" (中華人民共和國消防法), the "Provisions on the Administration of Occupational Health at Workplaces" (工作場所職業衛生監督管理規定), the "Law of the People's Republic of China on the Prevention and Treatment of Occupational Diseases" (中華人民共和國職業病防治法), the "Regulations on Safety Supervision over Special Equipment" (特種設備安全監察條例), the "Regulations on the Safety Administration of Dangerous Chemicals" (危險化學品安全管理條例), the "Measures for the Supervision and Administration of Employers' Occupational Health Surveillance" (職業健康監護管理辦法), the "Regulation on Work-Related Injury Insurances" (工傷保險條例), and have obtained the "The National Standard of Occupational Health and Safety Management Systems" (職業健康安全管理體系認證) to provide a safe and healthy working environment to our employees.

In order to nurture and enhance a workplace safety culture and awareness of our employees, we have established employees' handbooks and safety guidelines for productions to clearly set out working procedures and specify the responsibilities of employees regarding workplace health and safety. Monitoring and management mechanisms are in place for operations with related risks identified to eliminate workplace safety hazards. We also provide safety equipment which are in conformity with the required standards and body check-up to our employees. We have also set safety targets and contingency plans, and have performed evaluations of historical safety records.

In face of the outbreak of Coronavirus, all employees are required to oblige with various mandatory travel restrictions and quarantines introduced by the local governments. We have gradually resumed our business activities in cautious and implemented a series of precautionary measures to prevent our employees from getting infected. Protective gears, such as face masks and protective suits, are provided in our factories and office areas. We have also enhanced our regular cleaning and disinfection in our working premises. All offices are required to report any suspected and confirmed cases to the Group immediately.

There were 326 and 646 lost days due to work injury during the Reporting Period and FY2020 respectively. The decrease in reporting lost days during the Reporting Period was due to the increase in self-protection awareness of employees on work related accident. No work-related fatalities nor material non-compliance cases noted in relation to health and safety laws and regulations during the Reporting Period.

B. SOCIAL (Continued)

B2 Health and Safety (Continued)

Workplace health and safety (Continued)

Reporting Year	Work-related fatalities
FY2021	0
FY2020	0
FY2019	0

B3 Development and Training

Employee development and training

We value the development of our employees and aim at assisting employees to achieve their career goals while meeting our business objectives. Training initiatives have been established to cater our employees' development needs according to their roles and responsibilities as well as our operational requirements. Tianfa Equipment has adopted an apprenticeship system not only can it help nurture future leaders from current practitioners, but it also allows our employees to develop their professional network throughout on-the-job training. In order to strengthen and expand the domain of knowledge of our professional technicians in pharmaceutical segment, we have also launched online continuing education program to introduce the latest industry advancements. Furthermore, to equip our employees with technical knowledge and skills as well as personal development, we offer both internal and external training opportunities for various levels of employees such as international conference, exhibitions. During the Reporting Period, the Group has provided 57,675 hours (FY2020: 48,025 hours) of training to 2,189 employees (FY2020: 2,353 employees). The increase in training hours during the Reporting Period was due to the increase of training arranged by the entities in order to enhance the employee's knowledge. Statistics in relation to development and training in FY2021 are as shown below:

	Percentage of employees trained		Average training hours completed per employee	
	FY2021	FY2020	FY2021	FY2020
Overall training proportion				
Per total employee number	91.94%	72.49%	24.22	14.78
By Gender				
Male	71.40%	69.49%	23.30	13.30
Female	28.60%	30.51%	26.22	18.50
By Employee Category				
General staff	93.06%	94.14%	25.25	12.43
Middle management	5.44%	4.76%	12.33	50.52
Senior management	1.51%	1.10%	20.25	40.00

Note: The percentage of employees trained and average training hours has been revised in this report after a further review of the data in FY2020.

B. SOCIAL (Continued)

B4 Labour Standards

Prevention of child and forced labour

The Group strictly prohibits the use of child and forced labour with reference to the "Underage Workers Special Protection Provisions"(未成年工特殊保護規定), "Prohibition of Child Labour Provisions"(禁止使用童工規定), the "Law on the Protection of Women's Rights and Interests"(中華人民共和國婦女權益保障法), and the "Special Rules on the Labor Protection of Female Employees"(女職工勞動保護特別規定) by adopting a comprehensive screening and recruitment process, as well as by conducting regular reviews and inspections to detect the employment of any child or forced labour situation in our operations.

There were no material non-compliance issues noted regarding labour standards as required by related laws and regulations during the Reporting Period.

B5 Supply Chain Management

Responsible procurement

In the supplier selection process, the Group takes suppliers' social and environmental protection responsibilities into consideration, in addition to product or service quality and commercial factors. Our suppliers must comply with the national requirements and acquire relevant licenses and qualifications. We also regularly review the status of selected suppliers so as to ensure they meet the requirements.

Number of suppliers by region	FY2021	FY2020
Northern China	350	473
Northeast China	37	283
Eastern China	101	266
Southern China	24	50
Southwest China	6	30
Northwest China	11	23
Others	16	34

B6 Product Responsibility

Product and service quality

We embrace the philosophy of "Safety First, Customer Foremost"(安全第一、用戶至上). We strive to provide quality products and services and make continuous improvement to achieve a higher standard. We are introducing a barrier-free "sell-to-home"(入戶售水服務) business model to simplify the purchase process for disabilities and elderly. The supply of water also meets the national standards including but not limited to the "Sanitary Standard for Drinking Water"(生活飲用水衛生標準), the "Water Quality Standards for Urban Water Supply"(城市供水水質標準), the "Technical Specification for Operation, Maintenance and Safety of City and Town Waterworks"(城鎮供水廠運行、維護及安全技術規程) to ensure the provision of a reliable and clean water supply.

Environmental, Social and Governance Report

B. SOCIAL (Continued)

B6 Product Responsibility (Continued)

Product and service quality (Continued)

For supply of Heat & Power, we govern our services in accordance with policies such as the "Tianjin Heat Supply Standard, Regulations and Specification"(天津市供熱規範、規章、文件及技術標準彙編), the "Regulations on Supply and Use of Heat in Tianjin"(天津市供熱用熱條例), and the "Tianjin Administrative Measures on Pricing for Heat Supply"(天津市供熱採暖收費管理辦法).

Our electrical and mechanical segment has developed a comprehensive quality control system in accordance with the ISO 9000 Quality Management Standard which sets out the required procedures addressing including but not limited to product design and development, procurement, production, quality controls.

Pharmaceutical product safety

For our pharmaceutical segment, we are in strict compliance with the "Good Manufacturing Practice" ("GMP") (藥品 生產和質量管理規範), "Pharmaceutical Administration Law"(藥品管理法), "Provisions on the Administration of Pharmaceutical Directions and Labels" (藥品説明書和標籤管理規定), "Advertising Law of the People's Republic of China" (中華人民共和國廣告法), "Measures for the Administration on Report and Monitoring of the Side Effect of Pharmaceuticals"(藥品不良反應報告和監測管理辦法), "Administrative Measures for Drug Recalls"(藥品召回辦法), the "Product Quality Law of the People's Republic of China" (中華人民共和國產品質量法), the "Tort Law of the People's Republic of China"(中華人民共和國侵權責任法), and other relevant laws and regulations. Along with the compliances, the Group has formulated relevant procedures for product return and pharmaceutical recall, which aim to ensure product quality and marketing ethics to our customers. Throughout our procurement and service processes, we assure the quality and transparency of products with our "Policy & Procedure of Customer rights"(客 戶權益政策) to prevent any potential infringement and harm to our customers' rights, health and safety. Lisheng seeks to safeguard the rights of the customers and does not tolerate any potential mislead, cheat or behaviours that could damage the trust of our customers. To promote better quality control, Lisheng has established quality management systems comprised of regular self-inspection and quality audit by independent quality control team, for the production as well as sales and marketing functions. Understanding the importance of intellectual property rights, we strictly follow the labelling requirements of our partners and ensure the accuracy and authenticity of the information published in relevant marketing activities. All internal documents relating to patents and intellectual property are encrypted and kept securely.

During the Reporting Period, no written complaints were received by Lisheng in relation to the product packaging and quality. There were no material non-compliance issues noted and product recalled regarding product responsibilities.

Environmental, Social and Governance Report

B. SOCIAL (Continued)

B7 Anti-corruption

Anti-corruption and money laundering

The Group is committed to complying with laws regarding anti-corruption and anti-money laundering including but not limited to the "Criminal Law of The People's Republic of China" (中華人民共和國刑法), the "Anti-Unfair Competition Law of the People's Republic of China" (中華人民共和國反不正當競爭法), the "Interim Provisions on Banning Commercial Bribery" (關於禁止商業賄賂行為的暫行規定), and the "Law of the People's Republic of China on Anti-money Laundering" (中華人民共和國反洗錢法). We strive to maintain high standard of ethical, personal and professional conduct among all our employees. We do not tolerate corruption, bribery, extortion, money-laundering and other fraudulent activities in connection with any of our business operations. As a result, we have a number of internal policies addressing anti-corruption and anti-money laundering as well as employee code of conducts in place. These policies provide guidelines on expenditure management, whistleblowing channels, as well as bribery acts. On the other hand, the Group strives to promote business ethics and raise awareness through regular trainings and communications to our management and employees. Moreover, whistleblowing channels are provided to stakeholders to report issues identified to us. All reported cases are investigated by independent disciplinary committee and reported to the Board.

During the Reporting Period, there were no material non-compliance issues noted regarding corruption and money laundering.

B8 Community Investment

Community programmes, donation and award

Besides providing quality products and services to meet the needs of our users and development of the society, we also care for the community through various volunteer activities and monetary donation to the underserved. The Group encourages our employees to participate in various internal and external community programmes.

The Group has always cared for the poor and the community as a whole. During the Reporting Period, our community investment focused on assisting the underprivileged, through organising and participating in a great variety of social activities with various charity institutions. For instance, we have visited the child welfare home and nursing home to show our care and concern to underprivileged children. We have also held free movie screenings in rural areas to enhance cohesion amongst local communities.

In terms of financial support, Lisheng has made donations to the underprivileged and has provided sponsorships to promote health and higher living standards.

During the Reporting Period, considering the actual drug use of Tibetan patients, Lisheng donated indapamide tablets, vitamin C tablets, aspirin paracetamol caffeine tablets, and isoniazid to Tibet Qamdo Tibetan Hospital totally approximately RMB20,000 for the patients in the hospital. Lisheng has also received the 11th Role Model of Responsible Corporation of Tianjin Award (第十一屆榜樣天津最具社會責任企業), which demonstrated that our efforts in the fields of corporate governance and social responsibility have been highly recognised. On the other hand, 48 employees of the Water Company this year also participated in urban civilization building activities, voluntary service activities for epidemic prevention and control, and provided door-to-door water sales for the elderly with disabilities in the community as well as promoting the knowledge of the good use of water.

CORPORATE GOVERNANCE PRACTICES

The Company is committed to maintaining a high standard of corporate governance in the interests of shareholders and devotes considerable efforts to formalizing the best corporate governance practices. This Corporate Governance Report describes the way the Company has applied the principles of the Corporate Governance Code in force during 2021 (the "CG Code") as set out in Appendix 14 of the Rules Governing the Listing of Securities (the "Listing Rules") on The Stock Exchange of Hong Kong Limited (the "Stock Exchange"). Throughout the year, the Company has complied with the code provisions as set out in the CG Code except for the deviation from code provisions A.2.7 and E.1.2.

The code provision A.2.7 of the CG Code stipulates that the chairman should at least annually hold meetings with the independent non-executive directors without the presence of other directors. Due to tight schedules, formal meeting between Mr. Zhang Bingjun, former chairman of the Company, and the independent non-executive directors had not been arranged. However, the independent non-executive directors may share their view on the Company's affairs with him at any time through other communication channels.

The code provision E.1.2 of the CG Code stipulates that the chairman of the board should attend the annual general meeting. Due to other business engagements, Mr. Zhang Bingjun was unable to attend the annual general meeting of the Company held on 24 June 2021. Dr. Li Xiaoguang, executive director and general manager of the Company, took the chair of the annual general meeting pursuant to the articles of association of the Company (the "Articles of Association").

The Board will continue to monitor and review the Company's corporate governance practices and procedures and make necessary changes when it considers appropriate.

BOARD OF DIRECTORS

The overall management of the Company is vested in the Board. The executive directors are responsible for the day-to-day management of the Company's businesses and conducting regular meetings with the senior management of the Company. The Board focuses its attention on matters affecting the Company's strategic policies which include future growth and development, financial statements, dividend policy, annual budget, significant changes in accounting policy, major financing arrangements and investments, risk management strategies and treasury policies. The abovementioned matters are monitored and approved by the Board and decisions relating to such matters are made by the Board. Matters not specifically reserved to the Board and necessary for the daily operations of the Company are delegated to the management under the supervision of the Board.

The Company has a formal schedule of matters specifically reserved to the Board for its decision, which include the matters referred to in the above paragraph. When the Board delegates aspects of its management and administration functions to management, it gives clear directions as to the scope of powers of management, in particular, with respect to the circumstances where management should report back and obtain prior approval from the Board before making decisions or entering into any commitments on behalf of the Company.

The Company has formalized the functions reserved to the Board and those delegated to management. It reviews those arrangements on a periodic basis to ensure that they remain appropriate to the needs of the Company.

Board Composition

As at 31 December 2021, the Board consists of ten members, comprising three executive directors, being Mr. Zhang Bingjun (Chairman), Dr. Li Xiaoguang (General Manager), Mr. Zhuang Qifei, two non-executive directors, being Mr. Cui Xiaofei, Mr. Cheung Wing Yui, Edward and five independent non-executive directors, being Dr. Cheng Hon Kwan, Mr. Mak Kwai Wing, Alexander, Ms. Ng Yi Kum, Estella, Mr. Wong Shiu Hoi, Peter and Dr. Loke Yu.

On 7 January 2022, Mr. Zhang Bingjun resigned as chairman and executive director, chairman of the nomination committee, member of each of the remuneration committee and the investment committee of the Company due to other work engagements and Mr. Wang Gang was appointed in place of Mr. Zhang Bingjun.

Coming from different professional backgrounds, all directors have distinguished themselves in their fields of expertise, and have exhibited high standards of personal and professional ethics and integrity. The non-executive directors have brought their valuable experience to the Board for promoting the best interests of the Company and its shareholders. The independent non-executive directors contribute by ensuring that the interests of all shareholders of the Company are taken into account by the Board. The biographical details of each director are disclosed on pages 15 to 19 of this Annual Report.

The Company has received from each independent non-executive director an annual confirmation of his/her independence pursuant to Rule 3.13 of the Listing Rules and the Company continues to consider each of them independent.

Non-executive directors are appointed for a specific term of three years and subject to retirement by rotation and re-election at the general meeting in accordance with the Articles of Association. A letter of appointment has been entered into between the Company and each of the non-executive directors and independent non-executive directors.

According to the Articles of Association, at each annual general meeting of the Company one-third of the directors for the time being (or, if their number is not a multiple of three, then the number nearest to but not less than one-third) shall retire from office by rotation provided that every director (including those appointed for a specific term) shall be subject to retirement by rotation at least once every three years. In addition, any director appointed by the Board during the year shall hold office only until the next following general meeting of the Company (in the case of filling a casual vacancy) or until the next following annual general meeting of the Company (in the case of an addition to the existing Board) immediately following his or her appointment, and shall then be eligible for re-election at such relevant meetings.

To the best knowledge of the Company and save for the directorships as disclosed in the section headed "Biographical Details of Directors and Senior Management" of this Annual Report, there is no other relationship (including financial, business, family or other material/relevant relationship(s)) between members of the Board and in particular, between the Chairman and the General Manager.

The Company has arranged appropriate insurance cover in respect of directors' and officers' liabilities for members of the Board.

Chairman and General Manager

The code provision A.2.1 of the CG Code provides that the roles of chairman and chief executive should be separate and should not be performed by the same individual.

Mr. Wang Gang, Chairman of the Company, is responsible for deciding the agenda of Board meetings taking into account, where appropriate, matters proposed by other directors for inclusion in the agenda, and has an overall responsibility for providing leadership, vision and direction in the development of the business of the Company. Apart from ensuring that adequate information about the Company's business is provided to the Board on a timely basis, he also ensures that the non-executive directors make contribution at the Board meetings.

Dr. Li Xiaoguang, General Manager of the Company, assisted by other executive directors, is responsible to the Board for the day-to-day management of the Company, and attends to formulation and successful implementation of policies. Working with the executive management team of each core business division, he ensures smooth operations and development of the Company and keeps all directors fully informed of all major business developments and issues. He is also responsible for building and maintaining an effective team to support him in managing the business of the Company.

Such division of responsibilities allows a balance of power between the Board and the management of the Company and ensures their independence and accountability. Their responsibilities are clearly segregated and have been set out in writing.

Board Responsibilities

The Company views well-developed and timely reporting systems and internal controls as essential, and the Board plays a key role in the implementation and monitoring of internal financial controls.

The Board is responsible for performing the corporate governance duties and has adopted a set of corporate governance guidelines with reference to the CG Code.

In the course of discharging their duties, the directors act in good faith with due diligence and care and in the best interests of the Company and its shareholders. Their responsibilities include:

- regular board meetings focusing on business strategy, operational issues and financial performance;
- active participation on the boards of subsidiaries and associates;
- monitoring the quality, punctuality, relevance and reliability of internal and external reporting;
- monitoring and managing potential conflicts of interest of management, board members and shareholders, including
 misuse of corporate assets and abuse in connected transaction; and
- ensuring the overall integrity of the Company, including financial statements, relationships with suppliers, customers and other stakeholders, and compliance with all relevant laws and professional ethics.

Board Proceedings

All members of the Board meet in person regularly and have full and timely access to relevant information. Moreover, the Board has established procedures to enable directors, upon reasonable request, to seek independent professional advice in appropriate circumstances at the Company's expense, if necessary. All directors are required to declare their interests, if any, in any transaction, or proposal to be considered at Board meetings and to abstain from voting on any related resolutions.

The Articles of Association contain description of responsibilities and operation procedures of the Board. Board meetings include regular meetings and other meetings.

Due notice and board papers were given to all directors prior to the Board meetings in accordance with the Articles of Association and the CG Code. The minutes of the Board meetings are prepared by the Company Secretary with details of the matters considered by the Board and decisions reached, including any concerns raised by the members of the Board or views expressed.

In 2021, the Company held nine Board meetings. The attendance records of each member of the Board are set out below:

Name of Director		Attended/Eligible to Attend
Formation Birmston		
Executive Directors		
Mr. Wang Gang (Chairman)	(appointed on 7 January 2022)	0/0
Dr. Li Xiaoguang (General Manager)		9/9
Mr. Zhuang Qifei		5/9
Mr. Zhang Bingjun	(resigned on 7 January 2022)	0/9
Mr. Chen Yanhua	(resigned on 22 December 2021)	3/9
Non-Executive Directors		
Mr. Cui Xiaofei	(re-designated on 22 December 2021)	2/9
Mr. Cheung Wing Yui, Edward		8/9
Independent Non-Executive Directors	5	
Dr. Cheng Hon Kwan		9/9
Mr. Mak Kwai Wing, Alexander		9/9
Ms. Ng Yi Kum, Estella		9/9
Mr. Wong Shiu Hoi, Peter		9/9
Dr. Loke Yu		8/9

Continuous Professional Development

Directors are encouraged to participate in continuous professional development to refresh their knowledge and skills. In October 2021, the Company has arranged the directors to attend a webinar on the topic of "Forum on the Latest Developments of Hong Kong's Capital Markets" with speakers including Mr. Zhou Zhaoping, Senior Vice President of Fixed Income and Currency Development at the Hong Kong Stock Exchange. Further, monthly updates on the Company's performance, position and prospects are also provided to the directors. The types of continuous professional development activities undertaken by the directors during the year are summarised as below:

Name of Director

Types of Continuous Professional Development Activities

Executive Directors

Mr. Wang Gang (Chairman)	(appointed on 7 January 2022)	N/A
Dr. Li Xiaoguang (General Manager)		Α
Mr. Zhuang Qifei		Α
Mr. Zhang Bingjun	(resigned on 7 January 2022)	Α
Mr. Chen Yanhua	(resigned on 22 December 2021)	Α

Non-Executive Directors

Mr. Cui Xiaofei	(re-designated on 22 December 2021)	Α
Mr. Cheung Wing Yui, Edward		A & B

Independent Non-Executive Directors

Dr. Cheng Hon Kwan	Α
Mr. Mak Kwai Wing, Alexander	А
Ms. Ng Yi Kum, Estella	A & B
Mr. Wong Shiu Hoi, Peter	А
Dr. Loke Yu	A, B & C

notes:

A: attending in-house training session

B: attending relevant conferences/seminars/workshops

C: reading relevant materials/e-training

BOARD COMMITTEES

As a part of good corporate governance, the Board has established the Remuneration Committee, Audit Committee, Investment Committee and Nomination Committee to oversee the particular aspect of the Company's affairs. These committees have been formed with specific written terms of reference which deal clearly with the committees' authority and duties. Copies of these terms of reference are available at the websites of the Company and the Stock Exchange.

Remuneration Committee

The Remuneration Committee was established in 2005 and currently consists of two independent non-executive directors, Dr. Cheng Hon Kwan and Mr. Mak Kwai Wing, Alexander and one executive director, Mr. Wang Gang. It is chaired by Dr. Cheng Hon Kwan. A written terms of reference of the Remuneration Committee, which describes the authority and duties of the Remuneration Committee, are reviewed and updated by the Board from time to time to comply with the provision of the CG Code.

The principal responsibilities of the Remuneration Committee are to review and consider the Company's policy for the remuneration of directors and senior management and make recommendations to the Board on the remuneration packages of individual directors and senior management. The Remuneration Committee considers several factors such as time commitment, experience and responsibilities of the individual and the prevailing market condition before determining the remuneration packages including benefits in kind, pension rights and compensation payments. It also recommends to the Board on the remuneration of non-executive directors.

During the year, the Remuneration Committee held six meetings. The attendance of committee members is recorded below:

Dr. Cheng Hon Kwan (Chairman) Mr. Mak Kwai Wing, Alexander Mr. Wang Gang (appointed on 7 January 2022) Mr. Zhang Bingjun Attended/Eligible to Attend 6/6 Mr. Wang Gang (resigned on 7 January 2022) 0/6

In 2021, the Remuneration Committee reviewed and made recommendation to the Board on remuneration matters including bonus for the year 2020 and the remuneration packages for the year 2021 of the Company's directors and senior management. In February 2022, the Remuneration Committee reviewed and made recommendation to the Board on the bonus for the year 2021 of the Company's directors and senior management.

Details of the emoluments of the directors for the year ended 31 December 2021 are set out in Note 11 to the consolidated financial statements.

Audit Committee

The Audit Committee currently consists of five independent non-executive directors, namely Ms. Ng Yi Kum, Estella, Dr. Cheng Hon Kwan, Mr. Mak Kwai Wing, Alexander, Mr. Wong Shiu Hoi, Peter and Dr. Loke Yu. It is chaired by Ms. Ng Yi Kum, Estella. The Audit Committee reports directly to the Board and reviews matters relating to the work of the external auditor, financial statements, risk management and internal control systems. The Audit Committee meets with the Company's external auditor to discuss the audit process and the accounting and internal control issues. A written terms of reference, which describes the authority and duties of the Audit Committee, are reviewed and updated by the Board from time to time to comply with the provision of the CG Code.

Set out below is a summary of work performed by the Audit Committee in 2021:

- reviewed the financial statements for the year ended 31 December 2020 and for the six months ended 30 June 2021;
- reviewed the Group's continuing connected transactions;
- reviewed risk management and internal control matters with external consultant;
- reviewed the external auditor's statutory audit plan and letters to the management; and
- considered 2021 audit fees and audit work.

The Audit Committee held two meetings in 2021. At the meetings, the members of the Audit Committee have executed the major duties and responsibilities described above. They also discussed material uncertainties which may be brought about by the global economic crisis, reviewed the internal audit function of the Company, and reported a summary of their work to the Board for discussion. The attendance of committee members is recorded below:

Ms. Ng Yi, Kum, Estella (Chairman) Dr. Cheng Hon Kwan Mr. Mak Kwai Wing, Alexander Mr. Wong Shiu Hoi, Peter Dr. Loke Yu Attended/Eligible to Attend 2/2 2/2 2/2 2/2

Investment Committee

The Investment Committee was established in April 2010 and currently consists of two independent non-executive directors, Mr. Mak Kwai Wing, Alexander and Mr. Wong Shiu Hoi, Peter and one executive director, Mr. Wang Gang. It is chaired by Mr. Mak Kwai Wing, Alexander.

The Investment Committee reports directly to the Board and reviews matters in relation to evaluation of business plans, formulation of proper procedures for investment projects as well as the adequacy of controls and monitoring ongoing risk factors. A written terms of reference, which describes the authority and duties of the Investment Committee, are reviewed and updated by the Board from time to time to comply with the provision of the CG Code.

No meeting has been held by the Investment Committee during the year. The members of the Investment Committee will meet as, and when required.

Nomination Committee and Appointment of Directors

The Nomination Committee was established in December 2011 and currently consists of three independent non-executive directors, Dr. Cheng Hon Kwan, Mr. Mak Kwai Wing, Alexander and Ms. Ng Yi Kum, Estella and one executive director, Mr. Wang Gang. It is chaired by Mr. Wang Gang.

The principal responsibilities of the Nomination Committee are to review the structure, size and composition of the Board, identify individuals suitably qualified to become Board members, assess the independence of independent non-executive directors, make recommendations to the Board on relevant matters relating to the appointment or re-appointment of directors and succession planning for directors and review the board diversity policy as appropriate. A written terms of reference, which describes the authority and duties of the Nomination Committee, are reviewed and updated by the Board from time to time to comply with the provision of the CG Code.

The Board has adopted a board diversity policy. When determining the composition of the Board, the Nomination Committee seeks to achieve board diversity through the consideration of a number of factors, including but not limited to gender, age, cultural and educational background, ethnicity, professional experience, skills, knowledge and length of service. All Board appointments will be based on meritocracy, and candidates will be considered against objective criteria, having due regard for the benefits of diversity to the Board. The ultimate decision will be based on merits and contribution the selected candidates will bring to the Board.

Nomination Committee and Appointment of Directors (Continued)

During the year, the Nomination Committee held two meetings. At the meetings, the eligibility of the directors seeking for re-election at the annual general meeting and the independence of the independent non-executive directors had been reviewed and assessed. Succession planning for the general manager and the existing structure, size and composition of the Board has also been discussed and reviewed. The attendance of committee members is recorded below:

Name of Director		Attended/Eligible to Attend
Mr. Wang Gang (Chairman)	(appointed on 7 January 2022)	0/0
Dr. Cheng Hon Kwan		2/2
Mr. Mak Kwai Wing, Alexander		1/2
Ms. Ng Yi, Kum, Estella		2/2
Mr. Zhang Bingjun	(resigned on 7 January 2022)	0/2

According to the Articles of Association, the Board has the power at any time to appoint any person as a director either to fill a casual vacancy or as an addition to the Board. Prospective candidates are first considered by the Nomination Committee, candidates found to be suitable are then recommended to the Board for decision. In assessing the suitability of the proposed candidate, the Nomination Committee will take into consideration the candidate's qualification, ability and potential contributions to the Company. The following provisions set out in the terms of reference of the Nomination Committee are regarded as the key nomination criteria and principles of the Company for the nomination of directors:

- review the structure, size and composition (including but not limited to the skills, knowledge, experience and diversity) of the Board at least annually and make recommendations on any proposed changes to the Board to complement the Company's corporate strategy;
- identify individuals suitably qualified to become Board members and select or make recommendations to the Board
 on the selection of individuals nominated for directorships, with due regard for the benefits of diversity to the Board;
- make recommendations to the Board on the appointment or re-appointment of directors and succession planning for directors, in particular the Chairman and the chief executive.

Directors who are appointed by the Board shall hold office only until the next following general meeting (in the case of filling a casual vacancy) or until the next annual general meeting of the Company (in the case of an addition to the existing Board), and shall then be eligible for re-election. At each annual general meeting, one-third of the directors for the time being shall retire from office by rotation provided that every director shall be subject to retirement by rotation at least once every three years.

Each of the directors on appointment to the Board is provided with a package of orientation materials setting out the duties and responsibilities of directors under the Listing Rules and other applicable statutory and regulatory requirements. The orientation meeting with newly appointed director(s) will be held for briefing on business and operations of the Company.

DIRECTORS' SECURITIES TRANSACTIONS

The Company has adopted the Model Code for Securities Transactions by Directors of Listed Issuers (the "Model Code") as set out in Appendix 10 of the Listing Rules as its own code of conduct for directors' securities transactions. Having made specific enquiry, all the directors confirmed that they have complied with the required standard as set out in the Model Code throughout the year.

The Company has also established written guidelines regarding securities transactions on no less exacting terms than the Model Code for senior management and specific individuals who may have access to price-sensitive information in relation to the securities of the Company.

EXTERNAL AUDITOR

Deloitte Touche Tohmatsu ("**Deloitte**") has been appointed as independent auditors of the Group. The Audit Committee has reviewed Deloitte's proposal in respect of their scope of work and fees for the audit of 2021. Deloitte has carried out statutory audit in relation to the Company's financial statements prepared under the Hong Kong Financial Reporting Standards ("**HKFRSs**"), Hong Kong Accounting Standards and the Hong Kong Companies Ordinance for the year 2021 and also reviewed the 2021 unaudited interim financial statements of the Company in accordance with the HKFRSs.

During the year, the fees paid to Deloitte in respect of audit services amounted to approximately HK\$5,250,000 and non-audit services in relation to consultancy and review services amounted to approximately HK\$2,825,000.

RISK MANAGEMENT AND INTERNAL CONTROL

The Board is responsible for maintaining an adequate system of risk management and internal control of the Group and constantly reviewing its effectiveness while the Audit Committee assists the Board in fulfilling its supervision responsibility through annual review and evaluation. The system of risk management and internal control is designed to facilitate effective and efficient operations, to safeguard assets and to ensure the quality of internal and external reporting and compliance with applicable laws and regulations. It is also designed to manage rather than eliminate the risk of failure to achieve business objectives, and can only provide reasonable and not absolute assurance against material misstatement or loss.

The Group has established a clear risk management framework with defined levels of responsibility and reporting lines to identify, evaluate and manage significant risks. Operating units of the Group identify potential risks during their day-to-day operations and initiate actions to mitigate such risks. In addition, management of the operating units perform risk assessment exercise periodically by conducting questionnaire and interviews, significant findings and associated action plans are recorded to the Group's risk register for monitoring and to ensure appropriate controls and mitigation actions are in place.

The Company appoints external consultant to perform internal audit function. External consultant conducts independent review twice a year on the adequacy and effectiveness of the Group's risk management and internal control systems and submits internal audit report to the Audit Committee half-yearly with findings and recommendations. The Audit Committee will, by taking into consideration the control issues identified by the external auditor in the course of statutory audit, formulate their opinion and report to the Board at the regular meetings.

RISK MANAGEMENT AND INTERNAL CONTROL (Continued)

The Group conducts its affairs with regard to the "Guidelines on Disclosure of Inside Information" issued by the Securities and Futures Commission in June 2012. The Group has also established business ethics guidelines for all employees which includes prohibition on using or disseminating inside information.

During the year, the Board has engaged RSM Nelson Wheeler Consulting Limited ("**RSM Nelson Wheeler**") to perform two internal audit reviews to assess the effectiveness of the Group's risk management and internal control systems. The assessments cover all material controls, including financial, operational and compliance controls of the Company and its major subsidiaries on a rotation basis.

The internal audit reports prepared by RSM Nelson Wheeler in accordance with the risk-based internal audit plan for the year 2021 have been reviewed and discussed at the Audit Committee meetings held on 20 August 2021 and 24 March 2022, respectively. The Board together with the senior management have respectively on 30 August 2021 and 30 March 2022, reviewed, considered and discussed all the findings in relation to the internal control system and recommendations thereto, and have concluded that the overall internal control system of the Group has been effectively exercised and no material control failure or significant areas of concern which might affect shareholders' interest were identified during the reviews.

GOING CONCERN

The directors, having made appropriate enquiries, consider that the Company has adequate resources to continue in operational existence for the foreseeable future and that, for this reason, it is appropriate to adopt the going concern basis in preparing the financial statements.

COMMUNICATION WITH SHAREHOLDERS

The objective of shareholder communication is to provide our shareholders with detailed information about the Company so that they can exercise their rights as shareholders in an informed manner.

The Company uses a range of communication tools to ensure that shareholders are well informed of its business development. These include general meetings, annual reports, various notices, announcements and circulars. The Company has established a shareholders' communication policy and will review it on a regular basis to ensure its effectiveness. Shareholders may make enquiries to the Board in writing for the attention of the Company Secretary at Suites 7-13, 36th Floor, China Merchants Tower, Shun Tak Centre, 168-200 Connaught Road Central, Hong Kong or via email at ir@tianjindev.com.

COMMUNICATION WITH SHAREHOLDERS (Continued)

The general meetings provide a useful forum for the shareholders of the Company to express their views and comments and the shareholders are encouraged to attend the general meetings of the Company to exchange views with the Board. The Chairman, directors, board committees' members and external auditor, where appropriate, are available to answer questions at the meetings. An annual general meeting and an extraordinary general meeting of the Company were held on 24 June 2021 and 22 December 2021 respectively, and detailed procedures for conducting a poll have been explained by the chairman during the meetings. The attendance of each Board member is recorded below:

		Attendance of	
		Annual	Extraordinary
		General	General
Name of Director		Meeting	Meeting
Executive Directors			
Mr. Wang Gang (Chairman)	(appointed on 7 January 2022)	0/0	0/0
Dr. Li Xiaoguang (General Manager)		1/1	1/1
Mr. Zhuang Qifei		1/1	0/1
Mr. Zhang Bingjun	(resigned on 7 January 2022)	0/1	0/1
Mr. Chen Yanhua	(resigned on 22 December 2021)	0/1	0/1
Non-Executive Directors			
Mr. Cui Xiaofei	(re-designated on 22 December 2021)	1/1	1/1
Mr. Cheung Wing Yui, Edward		1/1	1/1
Independent Non-Executive Direct	ors		
Dr. Cheng Hon Kwan		1/1	1/1
Mr. Mak Kwai Wing, Alexander		1/1	1/1
Ms. Ng Yi Kum, Estella		1/1	1/1
Mr. Wong Shiu Hoi, Peter		1/1	1/1
Dr. Loke Yu		1/1	1/1

Procedures for Convening Extraordinary General Meeting on Requisition

Pursuant to section 566 of the Companies Ordinance (Chapter 622 of the Laws of Hong Kong), shareholders holding at the date of the deposit of the requisition at least 5% of the total voting rights of all shareholders having a right to vote at general meetings, may request the Company to convene an extraordinary general meeting ("**EGM**"). The request: (i) must state the general nature of the business to be dealt with at the EGM; (ii) may include the text of a resolution that may properly be moved and is intended to be moved at the EGM; (iii) may consist of several documents in like form; (iv) may be sent to the Company in hard copy form at the registered office of the Company, or in electronic form via email at ir@tianjindev.com; and (v) must be authenticated by the person or persons making it.

If the directors of the Company do not within 21 days after the date on which they become subject to the requirement proceed duly to convene an EGM on a day not more than 28 days after the date of the notice convening the EGM is given, the shareholders concerned, or any of them representing more than one-half of the total voting rights of all of them, may themselves convene an EGM, but any EGM so convened shall be held not more than 3 months after the date on which the directors of the Company become subject to the requirement.

Procedures for Putting Forward Proposals at General Meetings

Pursuant to sections 580 and 615 of the Companies Ordinance (Chapter 622 of the Laws of Hong Kong), shareholders may request the Company to circulate a resolution that may properly be moved and is intended to be moved at an annual general meeting, accompanied by a statement of not more than 1,000 words with respect to the matter mentioned in the proposed resolution. The request must be made by: (a) shareholders representing at least 2.5% of the total voting rights of all shareholders who have a right to vote on the resolution at the annual general meeting to which the request relates; or (b) at least 50 shareholders who have a right to vote on the resolution at the annual general meeting to which the request relates.

The request: (i) may be sent to the Company in hard copy form at the registered office of the Company, or in electronic form via email at ir@tianjindev.com; (ii) must identify the resolution of which notice is to be given; (iii) must be authenticated by the person or persons making it; and (iv) must be received by the Company no later than 6 weeks before the annual general meeting to which the request relates, or if later, the time at which notice is given of that annual general meeting.

CONSTITUTIONAL DOCUMENT

During the year, there was no change in the constitutional document of the Company. Such document is available on the websites of the Company and the Stock Exchange.

DIRECTORS' RESPONSIBILITY IN PREPARING THE FINANCIAL STATEMENTS

The directors acknowledge that it is their responsibility in preparing the financial statements. The responsibilities of the external auditor with respect to financial reporting are set out in the Independent Auditor's Report on pages 63 to 67 of this Annual Report.

The board of directors of the Company (the "**Board**") herein present their report and the audited consolidated financial statements of the Company and its subsidiaries (collectively the "**Group**") for the year ended 31 December 2021.

PRINCIPAL ACTIVITIES

The Company is an investment holding company. The principal activities of its subsidiaries, associates and joint ventures are set out in Notes 46 and 47 to the consolidated financial statements respectively.

BUSINESS REVIEW

A review of the business of the Group for the year as required by Schedule 5 to the Companies Ordinance (Chapter 622 of the Laws of Hong Kong) (the "Companies Ordinance"), including description of the principal risks and uncertainties facing the Group, particulars of important events affecting the Group that have occurred since the end of this financial year and indication of likely future development in the Group's business are set out in the sections headed "Chairman's Statement", "Management Discussion and Analysis", "Environmental, Social and Governance Report" and "Corporate Governance Report" of this Annual Report, which form part of this report of the directors.

RESULTS AND DIVIDENDS

The results of the Group for the year ended 31 December 2021 are set out in the consolidated statement of profit or loss on page 68.

An analysis of the Group's performance for the year by business and geographical segments is set out in Note 4 to the consolidated financial statements.

An interim dividend of HK3.45 cents per share (2020: HK3.00 cents per share) was paid on 29 October 2021. The Board recommends the payment of a final dividend of HK5.50 cents per share (2020: HK4.78 cents per share). Details are set out in Note 12 to the consolidated financial statements.

DIVIDEND POLICY

The Company has adopted a dividend policy pursuant to which the declaration and payment of dividends shall be determined by the Board and subject to all applicable requirements under the Companies Ordinance and the articles of association of the Company.

In determining an appropriate basis for dividend payment, the Board will take into account, inter alia, the Group's financial performance, earnings and distributable reserves, future prospects, legal and tax considerations and other factors the Board considers appropriate.

The Board will continually review the dividend policy and reserves the right to update, amend and/or modify the dividend policy at any time in its sole and absolute discretion, and the dividend policy shall in no way constitute a legally binding commitment by the Company that dividends will be paid in any particular amount. The Company has no obligation to declare the distribution of dividends at any or from time to time.

FINANCIAL SUMMARY

A summary of the results and of the assets and liabilities of the Group for the last five financial years is set out on page 186.

RESERVES

Movements in the reserves of the Group and the Company during the year are set out in the consolidated statement of changes in equity and Notes 32 and 50 to the consolidated financial statements respectively.

PROPERTY, PLANT AND EQUIPMENT

Details of the movements in property, plant and equipment of the Group during the year are set out in Note 14 to the consolidated financial statements.

SHARE CAPITAL

Details of the movements in the share capital of the Company during the year are set out in Note 31 to the consolidated financial statements.

EQUITY-LINKED AGREEMENTS

No equity-linked agreements entered into by the Group were subsisting as at 31 December 2021 and the Group did not enter into any equity-linked agreements during the year.

BORROWINGS

Particulars of the borrowings of the Group as at 31 December 2021 are set out in Note 33 to the consolidated financial statements.

DISCLOSURE PURSUANT TO RULE 13.18 OF THE LISTING RULES

On 3 December 2019, the Company entered into a facility agreement (the "Facility Agreement") with a syndicate of banks as lender (the "Lenders") in respect of a HK\$2,000 million term loan facility for a period of 36 months commencing from the date of utilisation.

Pursuant to the Facility Agreement, it will be an event of default, inter alia, if: (i) the State-owned Assets Supervision and Administration Commission of the Tianjin Municipal People's Government ceases to maintain a majority shareholding ownership directly or indirectly in the Company of more than 50%, or (ii) the Company ceases to be under the direct or indirect management control of Tsinlien Group Company Limited (津聯集團有限公司) ("Tsinlien").

If any of the abovementioned events of default occurs, the Lenders may by notice to the Company: (a) cancel the total commitments or any part thereof; (b) declare that the loan or any part relevant thereof together with accrued interest, and all other amounts accrued or outstanding be immediately due and payable; and/or (c) declare that the loan or any relevant part thereof be payable on demand.

PURCHASE, SALE OR REDEMPTION OF SHARES

Neither the Company nor any of its subsidiaries had purchased, sold or redeemed any of the Company's shares during the year ended 31 December 2021.

DIRECTORS

The directors of the Company during the year and up to the date of this report were:

Executive Directors

Mr. Wang Gang (Chairman) (appointed on 7 January 2022)

Dr. Li Xiaoguang (General Manager)

Mr. Zhuang Qifei

Mr. Zhang Bingjun (resigned on 7 January 2022)
Mr. Chen Yanhua (resigned on 22 December 2021)

Non-Executive Directors

Mr. Cui Xiaofei (re-designated on 22 December 2021)

Mr. Cheung Wing Yui, Edward

Independent Non-Executive Directors

Dr. Cheng Hon Kwan

Mr. Mak Kwai Wing, Alexander

Ms. Ng Yi Kum, Estella

Mr. Wong Shiu Hoi, Peter

Dr. Loke Yu

In accordance with Article 92 of the Company's articles of association, Mr. Wang Gang will hold office until the forthcoming annual general meeting and, being eligible, offer himself for re-election.

In accordance with Article 101 of the Company's articles of association, Dr. Li Xiaoguang, Mr. Zhuang Qifei, Mr. Cui Xiaofei and Mr. Wong Shiu Hoi, Peter will retire from office by rotation at the forthcoming annual general meeting and, being eligible, offer themselves for re-election.

The biographical details of the directors who will offer themselves for re-election are set out in the section headed "Biographical Details of Directors and Senior Management" on pages 15 to 19.

A list of directors who have served on the boards of the subsidiaries of the Company during the year and up to the date of this report is available on the Company's website (www.tianjindev.com).

DIRECTORS' SERVICE CONTRACT

None of the directors has a service contract with the Company or any of its subsidiaries which is not determinable by the Group within one year without payment of compensation (other than statutory compensation).

PERMITTED INDEMNITY PROVISION

Pursuant to the Company's articles of association, subject to the provisions of the Companies Ordinance and so far as may be permitted by the Companies Ordinance, every director of the Company shall be entitled to be indemnified out of the assets of the Company against all losses or liabilities which he may sustain or incur in or about the execution of the duties of his office or otherwise in relation thereto. The Company has arranged appropriate insurance cover in respect of directors' and officers' liabilities for the directors of the Company.

DIRECTORS' INTERESTS IN COMPETING BUSINESS

During the year, Mr. Zhang Bingjun and Mr. Chen Yanhua were directors of Tianjin TEDA Industrial Group Co., Ltd. (天津泰達實業集團有限公司) (formerly Tianjin Tsinlien Investment Holdings Co., Ltd. (天津津聯投資控股有限公司)) ("**TEDA Industrial**") which, through certain of its subsidiaries, is partly engaged in the businesses of pharmaceutical including manufacture and sale of medicinal raw materials, food additive and medical disinfecting products.

As these businesses are of different types and/or different sales regions, the Group is capable of carrying on its businesses independently of, and at arm's length from, the businesses of TEDA Industrial.

Save as disclosed above, during the year and up to the date of this report, none of the directors was considered to have interests in any business which competes or is likely to compete, either directly or indirectly, with the business of the Group pursuant to Rule 8.10 of the Listing Rules.

DIRECTORS' INTERESTS IN TRANSACTIONS, ARRANGEMENTS OR CONTRACTS OF SIGNIFICANCE

No transactions, arrangements or contracts of significance in relation to the Company's business to which the Company, its subsidiaries, or its holding company was a party and in which a director of the Company or an entity connected with him had a material interest, whether directly or indirectly, subsisted at the end of the year or at any time during the year.

DIRECTORS' INTERESTS IN SHARES

As at 31 December 2021, none of the directors or chief executive of the Company had any interests or short positions in the shares, underlying shares and debentures of the Company or any of its associated corporations (within the meaning of Part XV of the Securities and Futures Ordinance (the "SFO")) as recorded in the register required to be kept under section 352 of the SFO; or as otherwise notified to the Company and the Stock Exchange pursuant to the Model Code for the Securities Transactions by Directors of Listed Issuers.

DIRECTORS' RIGHT TO ACQUIRE SHARES OR DEBENTURES

At no time during the year ended 31 December 2021 was the Company or any of its holding companies, subsidiaries or fellow subsidiaries a party to any arrangements that would enable the directors of the Company to acquire benefits by means of the acquisition of shares in, or debentures of, the Company or any other body corporate.

SUBSTANTIAL SHAREHOLDERS' INTERESTS IN SHARES

As at 31 December 2021, the following persons or corporations, other than the directors or chief executive of the Company as disclosed above, had interests or short positions, in the shares or underlying shares of the Company as recorded in the register required to be kept under section 336 of the SFO:

				Approximate percentage
			Number of	of total
Name of shareholder	notes	Capacity	shares held	issued shares
Tianjin TEDA Investment Holding Co., Ltd. (天津泰達投資控股有限公司) (" TEDA Holding ")	1&2	Interest of controlled corporation	673,759,143	62.81%
TEDA Industrial	1&2	Interest of controlled corporation	673,759,143	62.81%
Tianjin Bohai State-owned Assets Management Co., Ltd. (天津渤海國有資產經營管理有限公司) (" Bohai ")	1&2	Interest of controlled corporation	673,759,143	62.81%
Tsinlien	1&3	Direct beneficial interest and interest of controlled corporation	673,759,143	62.81%

notes:

- 1. All interests stated above represent long positions.
- 2. Tsinlien is a direct wholly-owned subsidiary of Bohai, which in turn is a direct wholly-owned subsidiary of TEDA Industrial and an indirect wholly-owned subsidiary of TEDA Holding. By virtue of the SFO, TEDA Holding, TEDA Industrial and Bohai are deemed to be interested in the same parcel of shares of the Company in which Tsinlien is interested.
- 3. As at 31 December 2021, Tsinlien directly held 22,960,000 shares of the Company and its wholly-owned subsidiaries, namely Tianjin Investment Holdings Limited, Tsinlien Venture Capital Company Limited and Tsinlien Investment Limited held 568,017,143 shares, 2,022,000 shares and 80,760,000 shares of the Company respectively. By virtue of the SFO, Tsinlien is deemed to have an interest in the shares of the Company in which Tianjin Investment Holdings Limited, Tsinlien Venture Capital Company Limited and Tsinlien Investment Limited are interested.

Save as disclosed above, as at 31 December 2021, the Company had not been notified by any person or corporation, other than the directors or chief executive of the Company, who had interests or short positions in the shares and underlying shares of the Company as recorded in the register required to be kept under section 336 of the SFO.

MANAGEMENT CONTRACTS

No contracts concerning the management and administration of the whole or any substantial part of the business of the Group were entered into or existed during the year.

CONNECTED TRANSACTIONS

During the year, the Group entered into the following connected transaction and continuing connected transactions with connected persons (as defined in the Listing Rules):

Connected Transaction

On 26 August 2021, Tianjin Tai Kang Investment Co., Ltd. (天津泰康投資有限公司) ("Tianjin Tai Kang"), a 82.74%-owned subsidiary of the Company, as vendor, entered into an equity transfer agreement (the "Agreement") with Tianjin Jinzhi State-owned Assets Capital Investment Operation Co., Ltd. (天津津智國有資本投資運營有限公司) ("Tianjin Jinzhi"), as purchaser, in relation to the disposal of 78.45% equity interest in Tianjin Tianduan Press Co., Ltd. (天津市天 鍛壓力機有限公司) at a consideration of RMB510,019,699.60 (the "Disposal").

Tianjin BENEFO Machinery Equipment Group Co., Ltd. (天津百利機械裝備集團有限公司) ("**Tianjin Benefo**") holds approximately 17.26% equity interest in Tianjin Tai Kang. As Tianjin Benefo is a direct wholly-owned subsidiary of Tianjin Jinzhi, Tianjin Jinzhi is therefore an associate of Tianjin Benefo and a connected person of the Company at the subsidiary level. Accordingly, the Disposal constituted a connected transaction of the Company.

Given that (i) Tianjin Jinzhi is a connected person of the Company at the subsidiary level; (ii) the Board has approved the Agreement and the Disposal; and (iii) all the independent non-executive directors have confirmed that the terms of the Agreement are fair and reasonable, and that the Disposal is on normal commercial terms and in the interests of the Company and the Shareholders as a whole, the Disposal is only subject to the reporting and announcement requirements, and is exempt from the circular, independent financial advice and shareholders' approval requirements under Rule 14A.101 of the Listing Rules.

Since one or more of the applicable percentage ratios calculated in accordance with Rule 14.07 of the Listing Rules in respect of the Disposal is more than 25% but all of them are less than 75%, the Disposal also constituted a major transaction of the Company and is subject to the reporting, announcement, circular and shareholders' approval requirements under Chapter 14 of the Listing Rules.

As no Shareholder is required to abstain from voting if the Company were to convene a general meeting for approval of the Agreement and the Disposal. Tsinlien, being the controlling shareholder directly and indirectly holds approximately 62.81% of the total number of issued shares of the Company, has given its written approval for the Agreement and the Disposal. Accordingly, such written approval is accepted in lieu of holding a general meeting pursuant to Rule 14.44 of the Listing Rules.

Details of the Disposal were disclosed in the Company's announcements dated 11 June 2020 and 26 August 2021 and the circular dated 24 September 2021.

CONNECTED TRANSACTIONS (Continued)

Continuing Connected Transactions

(i) Master Sales Agreement

On 6 December 2018, the Company entered into a master sales agreement (the "Master Sales Agreement") with Tianjin Pharmaceutical Group Co., Ltd. (天津市醫藥集團有限公司) ("Tianjin Pharmaceutical") in relation to the sales of various chemical drug products and pharmaceutical printing and packaging products (the "Products") by members of the Group to members of Tianjin Pharmaceutical and its subsidiaries (the "Tianjin Pharmaceutical Group") for a term commencing from 1 January 2019 to 31 December 2021. The price of the Products shall be determined in accordance with the following principles:

- (a) the price shall be that which members of the Group charge their independent third party customers in respect of the same Products under the same conditions;
- (b) where there is no reference price available (e.g. in the case of the launch of new Products), the costs incurred by members of the Group in producing the new Products plus a profit margin ranging from 5% to 90%, and taking into account, among others, market conditions and the price of similar products offered by independent third party suppliers in the same region; and
- (c) the Group may, based on the transaction quantity and payment terms, offer to the Tianjin Pharmaceutical Group the same discount which the Group offers to its independent third party customers.

For the year ended 31 December 2021, the total amount received by the Group from the Tianjin Pharmaceutical Group under the Master Sales Agreement was RMB58,916,000 (equivalent to HK\$70,984,000), which is within the annual cap of RMB119,000,000 (equivalent to HK\$134,009,000).

On 17 November 2021, the Company entered into a new master sales agreement with Tianjin Pharmaceutical to continue the transactions for a further term commencing from 1 January 2022 to 31 December 2024.

(ii) Entrusted Processing Master Agreement

On 19 January 2021, the Company entered into an entrusted manufacturing and processing master agreement (the "Entrusted Processing Master Agreement") with Tianjin Pharmaceutical, pursuant to which members of the Tianjin Pharmaceutical Group may entrust members of the Group with the manufacturing, processing and the carrying out of other related work of certain drugs (other than those the manufacturing and processing of which are prohibited to be entrusted to qualified contract manufacturing organisation under the Drug MAH System of the PRC) for a term commencing from 19 January 2021 to 31 December 2021. The fees receivable shall be determined in accordance with the following principles:

- (a) the members of the Group shall, in accordance with the following pricing policies which are equally applicable to both independent third-party customers and the Tianjin Pharmaceutical Group, and with reference to other factors including market conditions and fees charged by independent third parties for the manufacturing and processing of similar drugs, charge the members of the Tianjin Pharmaceutical Group manufacturing and processing fees:
 - (i) for raw materials and packaging materials: the relevant procurement costs;
 - (ii) for production inputs other than raw materials and packaging materials and for work done including entrusted manufacturing and processing: total costs plus a profit margin of approximately 20% to 45%; and

CONNECTED TRANSACTIONS (Continued)

Continuing Connected Transactions (Continued)

(ii) Entrusted Processing Master Agreement (Continued)

(b) the members of the Group may, based on the production quantity and payment terms, offer to the members of the Tianjin Pharmaceutical Group the same discount which the Group would offer to its independent third party customers.

For the period from 19 January 2021 to 31 December 2021, the total amount received by the Group from the Tianjin Pharmaceutical Group under the Entrusted Processing Master Agreement was RMB11,784,000 (equivalent to HK\$14,198,000), which is within the cap amount of RMB55,000,000 (equivalent to approximately HK\$65,947,000).

On 17 November 2021, the Company entered into a new entrusted manufacturing and processing master agreement with Tianjin Pharmaceutical to continue the transactions for a further term commencing from 1 January 2022 to 31 December 2024.

(iii) Master Purchase Agreement

On 17 November 2021, the Company entered into a master purchase agreement with Tianjin Pharmaceutical in relation to the purchasing of pharmaceutical product(s) or raw materials from members of the Tianjin Pharmaceutical Group to members of the Group for a term commencing from 1 January 2022 to 31 December 2024. The price of the pharmaceutical product(s) or raw materials shall be determined in accordance with the following principles:

- (a) depending on the type of pharmaceutical product or raw material to be purchased under the individual contract, if governmental-prescribed price is applicable to such type of drug or raw material, such pharmaceutical product or raw material shall be supplied at the applicable governmental-prescribed price;
- (b) if governmental-prescribed price is not available for the particular type of pharmaceutical product or raw material but a governmental-guided pricing standard is available, the price will fall within the range of the government-guided price; and
- (c) where no pricing standard is available as aforesaid, the price shall be determined through arm's length basis by parties with reference to the then prevailing market price and taking into account the quantity and quality of the relevant pharmaceutical product or raw material, and the Group will evaluate the fairness and reasonableness of the price by obtaining at least two other quotations for the relevant pharmaceutical product or raw material with similar quality and quantity from independent third party suppliers.

CONNECTED TRANSACTIONS (Continued)

Pre-existing Continuing Transactions subsequently become Connected

(i) Water Transmission Pipeline Lease Agreement

On 1 January 2016, Tianjin TEDA Tsinlien Water Supply Co., Ltd. (天津泰達津聯自來水有限公司) (a subsidiary of the Company) (as lessee) and Tianjin TEDA Water Industry Co., Ltd. (天津泰達水業有限公司) ("Tianjin TEDA Water Industry") (a wholly-owned subsidiary of TEDA Holding) (as lessor) entered into a water transmission pipelines lease agreement (as amended by a supplemental agreement dated 4 December 2020) (the "Water Transmission Pipeline Lease Agreement") in relation to the lease of the water transmission pipelines for the term of six years from 1 January 2016 to 31 December 2021. The monthly leasing fee shall be calculated based on 115% of the monthly depreciation charges of the relevant pipelines plus the relevant loan interest payable in relation to the water transmission pipelines incurred by Tianjin TEDA Water Industry, and payable in cash yearly in arrears before 31 March of the following year.

For the period from 28 April 2021 to 31 December 2021, the total amount paid by the Group to TEDA Holding and its subsidiaries (other than members of the Group) (the "**TEDA Holding Group**") in respect of the transactions carried out under the Water Transmission Pipeline Lease Agreement was RMB7,919,000 (equivalent to HK\$9.541.000).

On 17 November 2021, the Company entered into a water transmission pipelines lease master agreement with TEDA Holding in relation to the lease of the water transmission pipelines and the relevant ancillary facilities (the "Water Transmission Facilities") by members of the TEDA Holding Group to members of the Group for a term commencing from 1 January 2022 to 31 December 2024. The leasing fee shall be determined in accordance with the following principles:

- (a) the monthly leasing fee shall be calculated based on 115% of (i) the monthly depreciation costs of the relevant Water Transmission Facilities plus (ii) the relevant loan interest attributable to the costs of construction of the Water Transmission Facilities incurred by relevant members of the TEDA Holding Group; and
- (b) in case the lessee is unable to use any Water Transmission Facilities due to any maintenance work necessitated by natural damage or causes unrelated to the lessee, the leasing fee for the relevant year will be adjusted to exempt the lessee from paying the leasing fee for the affected period.

(ii) Heat and Power Network and Facilities Lease Agreement

On 1 December 2012, Tianjin TEDA Tsinlien Heat & Power Co., Ltd. (天津泰達津聯熱電有限公司) ("Tianjin TEDA Tsinlien Heat & Power") (a subsidiary of the Company) (as lessee) and Tianjin TEDA Heat & Power Energy Management Co., Ltd. (天津泰達熱電能源管理有限公司) ("Tianjin TEDA Heat & Power Energy Management") (a wholly-owned subsidiary of TEDA Holding) (as lessor) entered into a heat and power networks and facilities lease agreement (as amended by a supplemental agreement dated 4 December 2020) (the "Heat and Power Network and Facilities Lease Agreement") in relation to the lease of heat and power networks and related facilities for the term from 1 December 2021 to 31 December 2021. The monthly leasing fee shall be calculated based on 115% of the total monthly depreciation charges of the relevant heat and power networks and related facilities incurred by Tianjin TEDA Heat & Power Energy Management, and payable in cash yearly in arrears before the end of the third month of the following year.

For the period from 28 April 2021 to 31 December 2021, the total amount paid by the Group to the TEDA Holding Group in respect of the transactions carried out under the Heat and Power Network and Facilities Lease Agreement was RMB5,825,000 (equivalent to HK\$7,018,000).

CONNECTED TRANSACTIONS (Continued)

Pre-existing Continuing Transactions subsequently become Connected (Continued)

(ii) Heat and Power Network and Facilities Lease Agreement (Continued)

On 17 November 2021, the Company entered into a heat and power networks and facilities lease master agreement with TEDA Holding in relation to the lease of heat and power networks and related facilities by members of the TEDA Holding Group to members of the Group for a term commencing from 1 January 2022 to 31 December 2024. The monthly leasing fee shall be calculated based on 115% of the monthly depreciation costs of the relevant heat and power networks and related facilities incurred by the relevant members of the TEDA Holding Group.

(iii) Steam Purchase Agreements

On 31 December 2020, Tianjin TEDA Energy Development Co., Ltd. (天津泰達能源發展有限責任公司) (a wholly-owned subsidiary of TEDA Holding) (as supplier) and Tianjin TEDA Tsinlien Heat & Power (as purchaser) entered into a steam purchase agreement (as amended by a supplemental agreement dated 31 March 2021) (the "Tianjin TEDA Energy Development Steam Purchase Agreement") in relation to provision of steam and heat power for the term of one year from 1 January 2021 to 31 December 2021. The price of gas-fired steam shall be RMB189.66 per tonne (including tax). The price payable for steam shall be the quantity of gas supplied (by tonne) multiplied by the price of the relevant type of steam, and is payable in cash monthly in arrears before the 15th day of the following month.

On 31 December 2020, Guohua Energy Development (Tianjin) Co., Ltd. (國華能源發展 (天津) 有限公司) (a wholly-owned subsidiary of TEDA Holding) (as supplier) and Tianjin TEDA Tsinlien Heat & Power (as purchaser) entered into another steam purchase agreement (as amended by a supplemental agreement dated 31 March 2021) ("Guohua Energy Development Steam Purchase Agreement") in relation to the provision of steam and heat power for the term of one year from 1 January 2021 to 31 December 2021. The price of gas-fired steam shall be RMB299.75 per tonne (including tax). The price of coal-fired steam shall be RMB189.66 per tonne (including tax). The price payable for steam shall be the quantity of gas supplied (by tonne) multiplied by the price of the relevant type of steam, and is payable in cash monthly in arrears before the 15th day of the following month.

For the period from 28 April 2021 to 31 December 2021, the total amount paid by the Group to the TEDA Holding Group in respect of the transactions carried out under the Tianjin TEDA Energy Development Steam Purchase Agreement and the Guohua Energy Development Steam Purchase Agreement (collectively the "Steam Purchase Agreements") was RMB284,403,000 (equivalent to HK\$342,655,000) and RMB183,107,000 (equivalent to HK\$220,611,000) respectively.

On 17 November 2021, the Company entered into a steam purchase master agreement with TEDA Holding in relation to the purchasing of steam and heat power products from members of the TEDA Holding Group to members of the Group for a term commencing from 1 January 2022 to 31 December 2024. The price of the steam and heat power products shall be determined in accordance with the government guidance prices, the rate of return and the standard of quality of products, and in particular with reference to the followings:

- (a) guidance prices of the prices of natural gas for industrial use as announced by the Tianjin Municipal Development and Reform Commission of the PRC(中國天津市發展和改革委員會) from time to time and the current transacted coal prices of local coal exchange or market in the PRC;
- (b) the rate of return of capital (with reference to the rate of return of capital as stipulated in the Energy Products Subsidy Plan in TEDA(天津開發區能源產品補貼方案) issued by the TEDA Finance Bureau from time to time); and
- (c) the standard of quality of the Steam and Heat Power Products as specified in the individual purchase contract(s).

As of 28 April 2021, TEDA Holding became a controlling shareholder of the Company, through certain wholly-owned subsidiaries including Bohai, indirectly holds approximately 62.81% of the total issued shares of the Company, TEDA Holding and its subsidiaries are therefore connected persons of the Company as defined in the Listing Rules, hence the respective transactions contemplated under the Water Transmission Pipeline Lease Agreement, the Heat and Power Network and Facilities Lease Agreement and the Steam Purchase Agreements became continuing connected transactions of the Company.

In addition, Bohai directly holds 33% equity interest in Tianjin Pharmaceutical, Tianjin Pharmaceutical is therefore an associate of Bohai and also a connected person of the Company as defined in the Listing Rules. Accordingly, the entering into of the above agreements and the respective transactions contemplated thereunder therefore constituted continuing connected transactions of the Company under Chapter 14A of the Listing Rules.

Details of the above transactions were disclosed in the Company's announcements dated 6 December 2018, 19 January 2021, 30 April 2021 and 17 November 2021 and the circular dated 3 December 2021.

The Company's auditor was engaged to report on the Group's continuing connected transactions in accordance with Hong Kong Standard on Assurance Engagements 3000 "Assurance Engagements Other Than Audits or Reviews of Historical Financial Information" and with reference to Practice Note 740 "Auditor's Letter on Continuing Connected Transactions under the Hong Kong Listing Rules" issued by the Hong Kong Institute of Certified Public Accountants. The auditor has issued an unqualified letter containing its findings and conclusions in respect of the continuing connected transactions disclosed above in accordance with Rule 14A.56 of the Listing Rules. The Company's auditor emphasised that since no annual cap was set in respect of the pre-existing continuing transactions which subsequently became connected for the period from 28 April 2021 to 31 December 2021, therefore, procedures in regard to Rule 14A.56(4) of the Listing Rules have not been performed. A copy of the auditor's letter has been provided by the Company to the Stock Exchange.

The independent non-executive directors of the Company have reviewed the continuing connected transactions and confirmed that the transactions contemplated under the Master Sales Agreement, the Entrusted Processing Master Agreement, the Water Transmission Pipeline Lease Agreement, the Heat and Power Network and Facilities Lease Agreement and the Steam Purchase Agreements as disclosed above have been entered into: (1) in the ordinary and usual course of business of the Group; (2) on normal commercial terms or better; and (3) according to the agreement governing them on terms that are fair and reasonable and in the interests of the shareholders of the Company as a whole.

MAJOR CUSTOMERS AND SUPPLIERS

The aggregate sales attributable to the Group's five largest customers accounted for less than 11% of the total sales for the year.

The percentage of the Group's purchases for the year attributable to the Group's major suppliers are as follows:

- the largest supplier 24%

five largest suppliers in aggregation

None of the directors, or any of their associates or any shareholder (which, to the knowledge of the directors, owns more than 5% of the Company's share capital) had any interest in the Group's major suppliers noted above.

48%

COMPLIANCE WITH THE CORPORATE GOVERNANCE CODE

The Company has complied with the code provisions as set out in the Corporate Governance Code in force during 2021 contained in Appendix 14 to the Listing Rules throughout the year ended 31 December 2021, except for the deviations as disclosed in the Corporate Governance Report as set out on page 38.

SUFFICIENCY OF PUBLIC FLOAT

Based on the information that is publicly available to the Company and to the knowledge of the directors, at least 25% of the Company's total issued share capital was held by the public at all times during the year.

INDEPENDENT AUDITOR

The financial statements have been audited by Deloitte Touche Tohmatsu who will retire and, being eligible, offer themselves for re-appointment.

By Order of the Board

Wang Gang

Chairman and Executive Director

Hong Kong, 30 March 2022

Deloitte.

德勤

TO THE MEMBERS OF TIANJIN DEVELOPMENT HOLDINGS LIMITED

天津發展控股有限公司

(incorporated in Hong Kong with limited liability)

OPINION

We have audited the consolidated financial statements of Tianjin Development Holdings Limited (the "Company") and its subsidiaries (collectively referred to as the "Group") set out on pages 68 to 185, which comprise the consolidated statement of financial position as at 31 December 2021, and the consolidated statement of profit or loss and the consolidated statement of profit or loss and other comprehensive income, consolidated statement of changes in equity and consolidated statement of cash flows for the year then ended, and notes to the consolidated financial statements, including a summary of significant accounting policies.

In our opinion, the consolidated financial statements give a true and fair view of the consolidated financial position of the Group as at 31 December 2021, and of its consolidated financial performance and its consolidated cash flows for the year then ended in accordance with Hong Kong Financial Reporting Standards ("HKFRSs") issued by the Hong Kong Institute of Certified Public Accountants (the "HKICPA") and have been properly prepared in compliance with the Hong Kong Companies Ordinance.

BASIS FOR OPINION

We conducted our audit in accordance with Hong Kong Standards on Auditing ("HKSAs") issued by the HKICPA. Our responsibilities under those standards are further described in the Auditor's Responsibilities for the Audit of the Consolidated Financial Statements section of our report. We are independent of the Group in accordance with the HKICPA's Code of Ethics for Professional Accountants (the "Code"), and we have fulfilled our other ethical responsibilities in accordance with the Code. We believe that the audit evidence we have obtained is sufficient and appropriate to provide a basis for our opinion.

KEY AUDIT MATTERS

Key audit matters are those matters that, in our professional judgement, were of most significance in our audit of the consolidated financial statements of the current period. These matters were addressed in the context of our audit of the consolidated financial statements as a whole, and in forming our opinion thereon, and we do not provide a separate opinion on these matters.

KEY AUDIT MATTERS (Continued)

Kev audit matter

How our audit addressed the key audit matter

Impairment assessment of an investment accounted for using the equity method -Tianjin Port Development Holdings Limited ("Tianjin Port")

Tianjin Port as a key audit matter due to the fact that Tianjin Port included: the carrying value of the Group's interest therein, including goodwill, exceeded the market value at the • end of the reporting period.

In estimating the value in use of the Group's interest, significant judgement has been exercised in the preparation of the discounted cash flows which require the estimation of key assumptions and inputs including discount rate, growth rate and expected dividend income.

Further details of the impairment assessment are set out in Note 21(a) to the consolidated financial • statements.

We identified the impairment assessment of an Our procedures in relation to the impairment assessment investment accounted for using the equity method - of an investment accounted for using the equity method -

- Obtaining an understanding of the process over the impairment assessment and evaluating the appropriateness of the key assumptions in the discounted cash flows including the discount rate, growth rate and expected dividend income by discussing with management about Tianjin Port's business prospects and with reference to the future outlook and relevant industry growth forecast and historical dividend pay-out pattern of Tianjin Port and performing sensitivity analysis; and
- Evaluating the historical accuracy of the cash flow forecast by comparing historical financial performance of Tianjin Port to the actual result and obtaining explanation from management for any significant exceptions.

OTHER INFORMATION

The directors of the Company are responsible for the other information. The other information comprises the information included in the annual report, but does not include the consolidated financial statements and our auditor's report thereon.

Our opinion on the consolidated financial statements does not cover the other information and we do not express any form of assurance conclusion thereon.

In connection with our audit of the consolidated financial statements, our responsibility is to read the other information and, in doing so, consider whether the other information is materially inconsistent with the consolidated financial statements or our knowledge obtained in the audit or otherwise appears to be materially misstated. If, based on the work we have performed, we conclude that there is a material misstatement of this other information, we are required to report that fact. We have nothing to report in this regard.

RESPONSIBILITIES OF DIRECTORS AND THOSE CHARGED WITH GOVERNANCE FOR THE CONSOLIDATED FINANCIAL STATEMENTS

The directors of the Company are responsible for the preparation of the consolidated financial statements that give a true and fair view in accordance with HKFRSs issued by the HKICPA and the Hong Kong Companies Ordinance, and for such internal control as the directors determine is necessary to enable the preparation of consolidated financial statements that are free from material misstatement, whether due to fraud or error.

In preparing the consolidated financial statements, the directors are responsible for assessing the Group's ability to continue as a going concern, disclosing, as applicable, matters related to going concern and using the going concern basis of accounting unless the directors either intend to liquidate the Group or to cease operations, or have no realistic alternative but to do so.

Those charged with governance are responsible for overseeing the Group's financial reporting process.

AUDITOR'S RESPONSIBILITIES FOR THE AUDIT OF THE CONSOLIDATED FINANCIAL STATEMENTS

Our objectives are to obtain reasonable assurance about whether the consolidated financial statements as a whole are free from material misstatement, whether due to fraud or error, and to issue an auditor's report that includes our opinion solely to you, as a body, in accordance with section 405 of the Hong Kong Companies Ordinance, and for no other purpose. We do not assume responsibility towards or accept liability to any other person for the contents of this report. Reasonable assurance is a high level of assurance, but is not a guarantee that an audit conducted in accordance with HKSAs will always detect a material misstatement when it exists. Misstatements can arise from fraud or error and are considered material if, individually or in the aggregate, they could reasonably be expected to influence the economic decisions of users taken on the basis of these consolidated financial statements.

As part of an audit in accordance with HKSAs, we exercise professional judgement and maintain professional skepticism throughout the audit. We also:

- Identify and assess the risks of material misstatement of the consolidated financial statements, whether due to fraud or error, design and perform audit procedures responsive to those risks, and obtain audit evidence that is sufficient and appropriate to provide a basis for our opinion. The risk of not detecting a material misstatement resulting from fraud is higher than for one resulting from error, as fraud may involve collusion, forgery, intentional omissions, misrepresentations, or the override of internal control.
- Obtain an understanding of internal control relevant to the audit in order to design audit procedures that are appropriate in the circumstances, but not for the purpose of expressing an opinion on the effectiveness of the Group's internal control.
- Evaluate the appropriateness of accounting policies used and the reasonableness of accounting estimates and related disclosures made by the directors.
- Conclude on the appropriateness of the directors' use of the going concern basis of accounting and, based on the audit evidence obtained, whether a material uncertainty exists related to events or conditions that may cast significant doubt on the Group's ability to continue as a going concern. If we conclude that a material uncertainty exists, we are required to draw attention in our auditor's report to the related disclosures in the consolidated financial statements or, if such disclosures are inadequate, to modify our opinion. Our conclusions are based on the audit evidence obtained up to the date of our auditor's report. However, future events or conditions may cause the Group to cease to continue as a going concern.

AUDITOR'S RESPONSIBILITIES FOR THE AUDIT OF THE CONSOLIDATED FINANCIAL STATEMENTS (Continued)

- Evaluate the overall presentation, structure and content of the consolidated financial statements, including the disclosures, and whether the consolidated financial statements represent the underlying transactions and events in a manner that achieves fair presentation.
- Obtain sufficient appropriate audit evidence regarding the financial information of the entities or business activities within the Group to express an opinion on the consolidated financial statements. We are responsible for the direction, supervision and performance of the group audit. We remain solely responsible for our audit opinion.

We communicate with those charged with governance regarding, among other matters, the planned scope and timing of the audit and significant audit findings, including any significant deficiencies in internal control that we identify during our audit.

We also provide those charged with governance with a statement that we have complied with relevant ethical requirements regarding independence, and to communicate with them all relationships and other matters that may reasonably be thought to bear on our independence, and where applicable, actions taken to eliminate threats or safeguards applied.

From the matters communicated with those charged with governance, we determine those matters that were of most significance in the audit of the consolidated financial statements of the current period and are therefore the key audit matters. We describe these matters in our auditor's report unless law or regulation precludes public disclosure about the matter or when, in extremely rare circumstances, we determine that a matter should not be communicated in our report because the adverse consequences of doing so would reasonably be expected to outweigh the public interest benefits of such communication.

The engagement partner on the audit resulting in the independent auditor's report is K.W. Yim.

Deloitte Touche Tohmatsu

Certified Public Accountants

Hong Kong 30 March 2022

Consolidated Statement of Profit or Loss For the year ended 31 December 2021

	Notes	2021 HK\$'000	2020 HK\$'000 (restated)
Continuing or systicms			
Continuing operations Revenue	4	2 540 057	0.060.107
	4	3,540,957	2,960,187
Cost of sales		(2,525,599)	(2,061,544)
Cross profit		1 015 250	200 642
Gross profit	_	1,015,358	898,643
Other income	5 6	305,433	269,549
Other gains and losses, net	O	15,343	(47,192)
Selling and distribution expenses		(441,660)	(489,569)
General and administrative expenses Other operating expenses		(558,918)	(464,355) (140,360)
Finance costs	7	(161,238) (48,977)	(70,814)
	1	(40,977)	(70,014)
Share of net profit of associates and joint ventures accounted for using the equity method	17	555,655	505,760
accounted for using the equity method	17	555,655	303,760
Drafit before toy		690,006	461 660
Profit before tax	0	680,996	461,662
Tax expense	9	(41,717)	(76,461)
Profit for the year from continuing operations		639,279	385,201
Train for the year norm continuing operations		000,210	000,201
Presses and mechanical equipment business			
Gain on disposal of subsidiaries	8(a)	12,665	_
Loss for the year	8(a)	(58,977)	(83,478)
•	- (-)	(11,111)	(,)
Loss for the year from presses and mechanical equipment business		(46,312)	(83,478)
Profit for the year	10	592,967	301,723

Consolidated Statement of Profit or Loss For the year ended 31 December 2021

Note	2021 HK\$'000	2020 HK\$'000 (restated)
Draft (loca) for the year attributable to gurare of the Company		
Profit (loss) for the year attributable to owners of the Company – from continuing operations	496,882	349,355
- from presses and mechanical equipment business	(26,503)	(54,877)
Tiom process and most amount equipment business	(20,000)	(01,011)
Profit for the year attributable to owners of the Company	470,379	294,478
Profit (loss) for the year attributable to non-controlling interests		
- from continuing operations	142,397	35,846
- from presses and mechanical equipment business	(19,809)	(28,601)
Profit for the year attributable to non-controlling interests	122,588	7,245
	592,967	301,723
	HK cents	HK cents
Earnings per share 13		
Basic		
- continuing operations and presses and mechanical equipment business	43.85	27.45
- continuing operations	46.32	32.57
Diluted		
- continuing operations and presses and mechanical equipment business	43.85	27.45
- continuing operations	46.32	32.57

Consolidated Statement of Profit or Loss and Other Comprehensive Income For the year ended 31 December 2021

		2021	2020
	Note	HK\$'000	HK\$'000
Profit for the year		592,967	301,723
Other comprehensive income (expense)			
Items that will not be reclassified to profit or loss:			
Change in fair value of equity instruments at fair value			
through other comprehensive income	19	17,349	3,973
Deferred taxation on fair value change of equity instruments at fair value			
through other comprehensive income		775	(4,679)
Share of other comprehensive (expense) income of			
investments accounted for using the equity method			
- fair value through other comprehensive income reserve, net of tax		(20,682)	681
Currency translation differences			
- the Group		221,046	598,521
- investments accounted for using the equity method		175,731	384,265
Other comprehensive income for the year		394,219	982,761
Total comprehensive income for the year		987,186	1,284,484
Attributable to:			
		700 670	000 001
Owners of the Company Non-controlling interests		708,679 278,507	983,281 301,203
Non-controlling interests		210,507	301,203
			1 00 1 (5)
		987,186	1,284,484

Consolidated Statement of Financial Position As at 31 December 2021

		2021	2020
	Notes	HK\$'000	HK\$'000
ASSETS			
Non-current assets			
Property, plant and equipment	14	2,654,028	2,879,745
Land use rights	15	524,336	627,448
Investment properties	16	242,054	237,542
Investments accounted for using the equity method	17	7,238,272	6,832,237
Intangible assets	18	1,448	16,345
Finance lease receivables	20	121,822	89,273
Deposits paid for acquisition of property, plant and equipment		1,775	7,644
Deferred tax assets	34	62,285	56,236
Equity instruments at fair value through other comprehensive income	19	1,859,691	1,791,755
		12,705,711	12,538,225
Current assets			
Inventories	22	444,339	1,031,580
Amounts due from investments accounted for using the equity method	23	14,602	12,715
Amount due from ultimate holding company	23	181	235
Amounts due from related companies	24	197,433	80,530
Contract assets	25	66,760	191,650
Finance lease receivables	20	97,372	35,567
Trade receivables	26	1,123,831	1,286,637
Other receivables, deposits and prepayments	26	742,623	225,767
Financial assets at fair value through profit or loss	27	401,047	594,246
Structured deposits	28	401,047	119,952
Entrusted deposits	29	702,016	1,175,772
Restricted bank balances	30	118,993	140,570
	30	2,844,265	2,115,271
Time deposits with maturity over three months Cash and cash equivalents	30	3,998,814	4,330,691
		10,752,276	11,341,183
Total assets		23,457,987	23,879,408
EQUITY			
Owners of the Company			
Share capital	31	5,136,285	5,136,285
Reserves	32	7,762,408	7,125,373
		12,898,693	12,261,658
Non-controlling interests		4,976,965	4,779,123
Total equity		17,875,658	17,040,781

Consolidated Statement of Financial Position

As at 31 December 2021

		2021	2020
	Notes	HK\$'000	HK\$'000
LIABILITIES			
Non-current liabilities			
Lease liabilities	38	8,909	12,386
Bank borrowings	33	-	1,990,417
Deferred tax liabilities	34	242,610	254,339
		251,519	2,257,142
Current liabilities			
Trade payables	35	569,826	1,406,540
Other payables and accruals	36	1,303,046	1,058,579
Amounts due to related companies	24	167,961	236,339
Contract liabilities	37	897,184	1,411,007
Lease liabilities	38	4,500	7,258
Bank borrowings	33	2,302,263	339,304
Current tax liabilities		86,030	122,458
		5,330,810	4,581,485
Total liabilities		5,582,329	6,838,627
Total equity and liabilities		23,457,987	23,879,408
Net current assets		5,421,466	6,759,698
Total assets less current liabilities		18,127,177	19,297,923

The consolidated financial statements on pages 68 to 185 were approved and authorised for issue by the board of directors of the Company on 30 March 2022 and are signed on its behalf by:

Wang Gang
Director

Li Xiaoguang

Director

Consolidated Statement of Changes in Equity

For the year ended 31 December 2021

		Owners of the Company			_		
No	tes	Share capital HK\$'000	Other reserves HK\$'000 (Note 32)	Retained earnings HK\$'000	Sub-total HK\$'000	Non- controlling interests HK\$'000	Total HK\$'000
At 1 January 2020		5,136,285	(167,360)	6,393,489	11,362,414	4,529,398	15,891,812
Profit for the year Other comprehensive income for the year		- -	- 688,803	294,478 -	294,478 688,803	7,245 293,958	301,723 982,761
Total comprehensive income for the year		-	688,803	294,478	983,281	301,203	1,284,484
Dividends 1 Disposal of a subsidiary 8(Transfer between reserves Others		- - - -	3,678 31,656 (576)	(83,461) (3,678) (31,656)	(83,461) - - (576)	(51,441) - - (37)	(134,902) - - (613)
			34,758	(118,795)	(84,037)	(51,478)	(135,515)
At 31 December 2020		5,136,285	556,201	6,569,172	12,261,658	4,779,123	17,040,781
Profit for the year Other comprehensive income for the year		-	238,300	470,379 -	470,379 238,300	122,588 155,919	592,967 394,219
Total comprehensive income for the year			238,300	470,379	708,679	278,507	987,186
Dividends 1 Disposal of subsidiaries 8(Transfer between reserves Others		- - -	- (19,123) 39,913 16,645	(88,289) 19,123 (39,913) –	(88,289) - - 16,645	(20,418) (69,894) – 9,647	(108,707) (69,894) – 26,292
		-	37,435	(109,079)	(71,644)	(80,665)	(152,309)
At 31 December 2021		5,136,285	831,936	6,930,472	12,898,693	4,976,965	17,875,658

	Notes	2021 HK\$'000	2020 HK\$'000
OPERATING ACTIVITIES			
Cash (used in) generated from operations	42	(257,954)	380,586
PRC income tax paid	72	(89,414)	(49,829)
Interest paid		(48,613)	(70,488)
The rest paid		(40,010)	(10,400)
NET CASH (USED IN) GENERATED FROM OPERATING ACTIVITIES		(395,981)	260,269
INVESTING ACTIVITIES			
Proceeds from redemption of entrusted deposits		1,138,191	1,277,390
Dividends received from associates and joint ventures		323,725	322,588
Interest received		252,671	203,168
Proceeds from redemption of structured deposits		206,868	33,746
Disposal of subsidiaries	8(a) & 8(b)	84,720	161,756
Proceeds from disposal of property, plant and equipment	0(a) & 0(b)	6,519	3,011
		0,519	3,011
Dividend received from equity instruments at fair value through		0.400	0.400
other comprehensive income		6,136	2,103
Net cash outflows arising from capital reduction of an associate		-	(103,746)
Additions of equity instruments at fair value through other comprehensive income			(844)
(Increase) decrease in time deposits with maturity over three months		(728,994)	142,682
Additions of entrusted deposits		(626,506)	(1,179,742)
Purchases of property, plant and equipment		(187,582)	(122,524)
Additions of structured deposits		(351,388)	(120,216)
(Additions) release of restricted bank balances		(35,352)	189,099
Purchases of intangible assets		(9,452)	(13,903)
Advances to investments accounted for using the equity method		(1,492)	(6,555)
NET CASH FROM INVESTING ACTIVITIES		78,064	788,013
		·	
FINANCING ACTIVITIES			
Dividends paid		(108,707)	(134,902)
Repayment of bank borrowings		(96,017)	(374,150)
Repayment of lease liabilities		(7,396)	(8,581)
Drawdown of bank borrowings		54,217	321,366
NET CASH USED IN FINANCING ACTIVITIES		(157,903)	(196,267)
		, , ,	
NET (DECREASE) INCREASE IN CASH AND CASH EQUIVALENTS		(475,820)	852,015
CASH AND CASH EQUIVALENTS AT BEGINNING OF THE YEAR		4,330,691	3,097,288
EFFECT OF FOREIGN EXCHANGE RATE CHANGES		143,943	381,388
CASH AND CASH EQUIVALENTS AT END OF THE YEAR		3,998,814	4,330,691
Represented by:			
Cash and cash equivalents		3,998,814	4,330,691

For the year ended 31 December 202

1. GENERAL INFORMATION

Tianjin Development Holdings Limited (the "Company") and its subsidiaries (together the "Group") are principally engaged in (i) utilities including supply of electricity, water and heat and thermal power; (ii) pharmaceutical including manufacture and sale of chemical drugs, and research and development of new medicine technology and new products, as well as design, manufacture and printing for pharmaceutical packaging and sale of other paper-based packaging materials; (iii) hotel; (iv) electrical and mechanical including the manufacture and sale of presses, mechanical and hydroelectric equipment and large scale pump units; and (v) strategic and other investments including investments accounted for using the equity method which are principally engaged in the manufacture and sale of elevators and escalators and provision of port services in Tianjin, the People's Republic of China (the "PRC"). During the year, the Group disposed of a subsidiary, Tianjin Tianduan Press Co., Ltd. (天津市天鍛壓力機有限公司) ("Tianjin Tianduan"), therefore, discontinued its presses and mechanical business, further details of which are set out in Note 8(a).

The Company is a limited liability company incorporated in Hong Kong. The address of its registered office is Suites 7-13, 36/F, China Merchants Tower, Shun Tak Centre, 168-200 Connaught Road Central, Hong Kong.

The Company's shares are listed on the Main Board of The Stock Exchange of Hong Kong Limited (the "Stock Exchange") (Stock Code: 882). The directors of the Company consider Tsinlien Group Company Limited ("Tsinlien"), a company incorporated in Hong Kong, as the Company's ultimate holding company. Further details of Tsinlien are set out in Note 45(b).

2. BASIS OF PREPARATION OF CONSOLIDATED FINANCIAL STATEMENTS AND SIGNIFICANT ACCOUNTING POLICIES

Basis of preparation of consolidated financial statements

The significant accounting policies adopted in the preparation of these consolidated financial statements are set out below. These policies have been consistently applied to the years presented, unless otherwise stated.

The consolidated financial statements have been prepared in accordance with Hong Kong Financial Reporting Standards ("HKFRSs") issued by the Hong Kong Institute of Certified Public Accountants (the "HKICPA"). For the purpose of preparation of the consolidated financial statements, information is considered material if such information is reasonably expected to influence decisions made by primary users. In addition, the consolidated financial statements include applicable disclosures required by the Rules Governing the Listing of Securities on the Stock Exchange (the "Listing Rules") and by the Hong Kong Companies Ordinance (the "Companies Ordinance").

The consolidated financial statements have been prepared on the historical cost basis except for certain properties and financial instruments that are measured at fair values at the end of each reporting period, as explained in the accounting policies set out below.

For The Year Ended 31 December 2021

2. BASIS OF PREPARATION OF CONSOLIDATED FINANCIAL STATEMENTS AND SIGNIFICANT ACCOUNTING POLICIES (Continued)

Basis of preparation of consolidated financial statements (Continued)

Historical cost is generally based on the fair value of the consideration given in exchange for goods and services.

Fair value is the price that would be received to sell an asset or paid to transfer a liability in an orderly transaction between market participants at the measurement date, regardless of whether that price is directly observable or estimated using another valuation technique. In estimating the fair value of an asset or a liability, the Group takes into account the characteristics of the asset or liability if market participants would take those characteristics into account when pricing the asset or liability at the measurement date. Fair value for measurement and/or disclosure purposes in these consolidated financial statements is determined on such a basis, except for share-based payment transactions that are within the scope of HKFRS 2 "Share-based Payment" ("HKFRS 2"), leasing transactions that are accounted for in accordance with HKFRS 16 "Leases" ("HKFRS 16"), and measurements that have some similarities to fair value but are not fair value, such as net realisable value in HKAS 2 "Inventories" or value in use in HKAS 36 "Impairment of Assets" ("HKAS 36").

A fair value measurement of a non-financial asset takes into account a market participant's ability to generate economic benefits by using the asset in its highest and best use or by selling it to another market participant that would use the asset in its highest and best use.

For financial instruments and investment properties which are transacted at fair value and a valuation technique that unobservable inputs are to be used to measure fair value in subsequent periods, the valuation technique is calibrated so that at initial recognition the results of the valuation technique equals the transaction price.

The preparation of financial statements requires the use of certain critical accounting estimates. It also requires management to exercise its judgement in the process of applying the Group's accounting policies. The areas involving a higher degree of judgement or complexity, or areas where assumptions and estimates are significant to the consolidated financial statements, are disclosed in Note 3.

2. BASIS OF PREPARATION OF CONSOLIDATED FINANCIAL STATEMENTS AND SIGNIFICANT ACCOUNTING POLICIES (Continued)

Basis of preparation of consolidated financial statements (Continued)

Amendments to HKFRSs that are mandatorily effective for the current year

In the current year, the Group has applied the following amendments to HKFRSs issued by the HKICPA for the first time, which are mandatorily effective for the annual period beginning on or after 1 January 2021 for the preparation of the consolidated financial statements:

Amendment to HKFRS 16 Amendments to HKFRS 9, HKAS 39 and HKFRS 7, HKFRS 4 and HKFRS 16

Covid-19-Related Rent Concessions Interest Rate Benchmark Reform - Phase 2

In addition, the Group applied the agenda decision of the IFRS Interpretations Committee (the "Committee") of the International Accounting Standards Board issued in June 2021 which clarified the costs an entity should include as "estimated costs necessary to make the sale" when determining the net realisable value of inventories.

The application of the amendments to HKFRSs in the current year has had no material impact on the Group's financial positions and performance for the current and prior years and/or on the disclosures set out in these consolidated financial statements.

New and amendments to HKFRSs in issue but not yet effective

The Group has not early applied the following new and amendments to HKFRSs that have been issued but are not yet effective:

HKFRS 17

Amendments to HKFRS 3

Amendments to HKFRS 10 and HKAS 28

Amendment to HKFRS 16 Amendments to HKAS 1

Amendments to HKAS 1 and HKFRS Practice Statement 2

Amendments to HKAS 8 Amendments to HKAS 12

Amendments to HKAS 16

Amendments to HKAS 37 Amendments to HKFRSs

Insurance Contracts and the related Amendments³

Reference to the Conceptual Framework²

Sale or Contribution of Assets between an Investor and its

Associate or Joint Venture⁴

Covid-19-Related Rent Concessions beyond 30 June 2021¹ Classification of Liabilities as Current or Non-current and related amendments to Hong Kong Interpretation 5 (2020)3

Disclosure of Accounting Policies³

Definition of Accounting Estimates³

Deferred Tax related to Assets and Liabilities arising from a Single

Transaction³

Property, Plant and Equipment - Proceeds before Intended Use²

Onerous Contracts - Cost of Fulfilling a Contract² Annual Improvements to HKFRSs 2018 - 20202

- Effective for annual periods beginning on or after 1 April 2021
- Effective for annual periods beginning on or after 1 January 2022
- Effective for annual periods beginning on or after 1 January 2023
- Effective for annual periods beginning on or after a date to be determined

For The Year Ended 31 December 2021

2. BASIS OF PREPARATION OF CONSOLIDATED FINANCIAL STATEMENTS AND SIGNIFICANT ACCOUNTING POLICIES (Continued)

Basis of preparation of consolidated financial statements (Continued)

New and amendments to HKFRSs in issue but not yet effective (Continued)

Except for the new and amendments to HKFRSs mentioned below, the directors of the Company anticipate that the application of all other new and amendments to HKFRSs will have no material impact on the consolidated financial statements in the foreseeable future.

Amendments to HKAS 1 and HKFRS Practice Statement 2 "Disclosure of Accounting Policies"

HKAS 1 is amended to replace all instances of the term "significant accounting policies" with "material accounting policy information". Accounting policy information is material if, when considered together with other information included in an entity's financial statements, it can reasonably be expected to influence decisions that the primary users of general purpose financial statements make on the basis of those financial statements. The amendments also clarify that accounting policy information may be material because of the nature of the related transactions, other events or conditions, even if the amounts are immaterial. However, not all accounting policy information relating to material transactions, other events or conditions is itself material. If an entity chooses to disclose immaterial accounting policy information, such information must not obscure material accounting policy information.

HKFRS Practice Statement 2 Making Materiality Judgements (the "**Practice Statement**") is also amended to illustrate how an entity applies the "four-step materiality process" to accounting policy disclosures and to judge whether information about an accounting policy is material to its financial statements. Guidance and examples are added to the Practice Statement.

The application of the amendments is not expected to have significant impact on the financial position or performance of the Group but may affect the disclosures of the Group's significant accounting policies. The impacts of application, if any, will be disclosed in the Group's future consolidated financial statements.

Amendments to HKAS 8 "Definition of Accounting Estimates"

The amendments define accounting estimates as "monetary amounts in financial statements that are subject to measurement uncertainty". An accounting policy may require items in financial statements to be measured in a way that involves measurement uncertainty – that is, the accounting policy may require such items to be measured at monetary amounts that cannot be observed directly and must instead be estimated. In such a case, an entity develops an accounting estimate to achieve the objective set out by the accounting policy. Developing accounting estimates involves the use of judgements or assumptions based on the latest available, reliable information. In addition, the concept of changes in accounting estimates in HKAS 8 "Accounting Policies, Changes in Accounting Estimates and Errors" ("HKAS 8") is retained with additional clarifications.

The application of the amendments is not expected to have significant impact on the Group's consolidated financial statements.

For the year ended 31 December 202

2. BASIS OF PREPARATION OF CONSOLIDATED FINANCIAL STATEMENTS AND SIGNIFICANT ACCOUNTING POLICIES (Continued)

Basis of preparation of consolidated financial statements (Continued)

New and amendments to HKFRSs in issue but not yet effective (Continued)

Amendments to HKAS 12 "Deferred Tax related to Assets and Liabilities arising from a Single Transaction"

The amendments narrow the scope of the recognition exemption of deferred tax liabilities and deferred tax assets in paragraphs 15 and 24 of HKAS 12 "Income Taxes" ("**HKAS 12**") so that it no longer applies to transactions that, on initial recognition, give rise to equal taxable and deductible temporary differences.

As disclosed in Note 2(o) to the consolidated financial statements, for leasing transactions in which the tax deductions are attributable to the lease liabilities, the Group applies HKAS 12 requirements to the relevant assets and liabilities as a whole. Temporary differences relating to relevant assets and liabilities are assessed on a net basis.

Upon the application of the amendments, the Group will recognise a deferred tax asset (to the extent that it is probable that taxable profit will be available against which the deductible temporary difference can be utilised) and a deferred tax liability for all deductible and taxable temporary differences associated with the right-of-use assets and the lease liabilities.

The amendments are effective for annual reporting periods beginning on or after 1 January 2023, with early application permitted. As at 31 December 2021, the carrying amounts of right-of-use assets and lease liabilities which are subject to the amendments amounted to HK\$13,115,000 and HK\$13,409,000, respectively. The Group is in the process of assessing the full impact of the application of the amendments.

Significant accounting policies

The principal accounting policies are set out below.

(a) Group accounting

The consolidated financial statements incorporate the financial statements of the Company and entities controlled by the Company and its subsidiaries made up to 31 December.

Profit or loss and each component of other comprehensive income are attributed to the owners of the Company and to the non-controlling interests. Total comprehensive income of subsidiaries is attributed to the owners of the Company and to the non-controlling interests even if this results in the non-controlling interests having a deficit balance.

All intragroup assets and liabilities, equity, income, expenses and cash flows relating to transactions between members of the Group are eliminated in full on consolidation. Unrealised losses are also eliminated. Accounting policies of subsidiaries have been changed where necessary in the consolidated financial statements to ensure consistency with the policies adopted by the Group.

For The Year Ended 31 December 2021

2. BASIS OF PREPARATION OF CONSOLIDATED FINANCIAL STATEMENTS AND SIGNIFICANT ACCOUNTING POLICIES (Continued)

Significant accounting policies (Continued)

(a) Group accounting (Continued)

(i) Acquisition method of accounting for non-common control combination

Acquisitions of businesses, other than business combination under common control, are accounted for using the acquisition method. The consideration transferred in a business combination is measured at fair value, which is calculated as the sum of the acquisition-date fair values of the assets transferred by the Group, liabilities incurred by the Group to the former owners of the acquiree and the equity interests issued by the Group in exchange for control of the acquiree. Acquisition-related costs are generally recognised in profit or loss as incurred.

Except for certain recognition exemptions, the identifiable assets acquired and liabilities assumed must meet the definitions of an asset and a liability in the *Framework for the Preparation and Presentation of Financial Statements* (replaced by the *Conceptual Framework for Financial Reporting* issued in October 2010).

At the acquisition date, the identifiable assets acquired and the liabilities assumed are recognised at their fair value, except that:

- deferred tax assets or liabilities, and assets or liabilities related to employee benefit arrangements are recognised and measured in accordance with HKAS 12 and HKAS 19 "Employee Benefits", respectively;
- liabilities or equity instruments related to share-based payment arrangements of the acquiree or share-based payment arrangements of the Group entered into to replace share-based payment arrangements of the acquiree are measured in accordance with HKFRS 2 at the acquisition date (see the accounting policy below);
- assets (or disposal groups) that are classified as held for sale in accordance with HKFRS 5
 "Non-current Assets Held for Sale and Discontinued Operations" ("HKFRS 5") are measured in
 accordance with that standard; and
- lease liabilities are recognised and measured at the present value of the remaining lease payments (as defined in HKFRS 16) as if the acquired leases were new leases at the acquisition date, except for leases for which (a) the lease term ends within 12 months of the acquisition date; or (b) the underlying asset is of low value. Right-of-use assets are recognised and measured at the same amount as the relevant lease liabilities, adjusted to reflect favourable or unfavourable terms of the lease when compared with market terms.

For the year ended 31 December 202

2. BASIS OF PREPARATION OF CONSOLIDATED FINANCIAL STATEMENTS AND SIGNIFICANT ACCOUNTING POLICIES (Continued)

Significant accounting policies (Continued)

(a) Group accounting (Continued)

(i) Acquisition method of accounting for non-common control combination (Continued)

Goodwill is measured as the excess of the sum of the consideration transferred, the amount of any non-controlling interests in the acquiree, and the fair value of the acquirer's previously held equity interest in the acquiree (if any) over the net amount of the identifiable assets acquired and the liabilities assumed as at acquisition date. If, after re-assessment, the net amount of the identifiable assets acquired and liabilities assumed exceeds the sum of the consideration transferred, the amount of any non-controlling interests in the acquiree and the fair value of the acquirer's previously held interest in the acquiree (if any), the excess is recognised immediately in profit or loss as a bargain purchase gain.

Non-controlling interests that are present ownership interests and entitle their holders to a proportionate share of the relevant subsidiary's net assets in the event of liquidation are initially measured at the non-controlling interests' proportionate share of the recognised amounts of the acquiree's identifiable net assets or at fair value. The choice of measurement basis is made on a transaction-by-transaction basis. Other types of non-controlling interests are measured at their fair value.

(ii) Subsidiaries

The consolidated financial statements incorporate the financial statements of the Company and entities controlled by the Company and its subsidiaries. Control is achieved when the Company:

- has power over the investee;
- is exposed, or has rights, to variable returns from its involvement with the investee; and
- has the ability to use its power to affect its returns.

The Group reassesses whether or not it controls an investee if facts and circumstances indicate that there are changes to one or more of the three elements of control listed above.

Consolidation of a subsidiary begins when the Group obtains control over the subsidiary and ceases when the Group loses control of the subsidiary. Specifically, income and expenses of a subsidiary acquired or disposed of during the year are included in the consolidated statement of profit or loss from the date the Group gains control until the date when the Group ceases to control the subsidiary.

For The Year Ended 31 December 2021

2. BASIS OF PREPARATION OF CONSOLIDATED FINANCIAL STATEMENTS AND SIGNIFICANT ACCOUNTING POLICIES (Continued)

Significant accounting policies (Continued)

(a) Group accounting (Continued)

(ii) Subsidiaries (Continued)

Changes in the Group's interests in subsidiaries that do not result in the Group losing control over the subsidiaries are accounted for as equity transactions. The carrying amounts of the Group's relevant components of equity and the non-controlling interests are adjusted to reflect the changes in their relative interests in the subsidiaries, including re-attribution of relevant reserves between the Group and the non-controlling interests according to the Group's and the non-controlling interests' proportionate interests.

Any difference between the amount by which the non-controlling interests are adjusted, and the fair value of the consideration paid or received is recognised directly in equity and attributed to owners of the Company.

When the Group loses control of a subsidiary, the assets and liabilities of that subsidiary and non-controlling interests (if any) are derecognised. A gain or loss is recognised in profit or loss and is calculated as the difference between (i) the aggregate of the fair value of the consideration received and the fair value of any retained interest; and (ii) the carrying amount of the assets (including goodwill), and liabilities of the subsidiary attributable to the owners of the Company. All amounts previously recognised in other comprehensive income in relation to that subsidiary are accounted for as if the Group had directly disposed of the related assets or liabilities of the subsidiary (i.e. reclassified to profit or loss or transferred to another category of equity as specified/permitted by applicable HKFRSs). The fair value of any investment retained in the former subsidiary at the date when control is lost is regarded as the fair value on initial recognition for subsequent accounting under HKFRS 9 "Financial Instruments" ("HKFRS 9") or, when applicable, the cost on initial recognition of an investment in an associate or a joint venture.

(iii) Associates and joint ventures

An associate is an entity over which the Group has significant influence. Significant influence is the power to participate in the financial and operating policy decisions of the investee but is not control or joint control over those policies.

A joint venture is a joint arrangement whereby the parties that have joint control of the arrangement have rights to the net assets of the joint arrangement. Joint control is the contractually agreed sharing of control of an arrangement, which exists only when decisions about the relevant activities require unanimous consent of the parties sharing control.

For the year ended 31 December 202

2. BASIS OF PREPARATION OF CONSOLIDATED FINANCIAL STATEMENTS AND SIGNIFICANT ACCOUNTING POLICIES (Continued)

Significant accounting policies (Continued)

- (a) Group accounting (Continued)
 - (iii) Associates and joint ventures (Continued)

The results and assets and liabilities of associates and joint ventures are incorporated in these consolidated financial statements using the equity method of accounting. The financial statements of associates and joint ventures used for equity accounting purposes are prepared using uniform accounting policies as those of the Group for like transactions and events in similar circumstances. Under the equity method, an investment in an associate or a joint venture is initially recognised in the consolidated statement of financial position at cost and adjusted thereafter to recognise the Group's share of the profit or loss and other comprehensive income of the associate or joint venture. Changes in net assets of the associate or joint venture other than profit or loss and other comprehensive income are not accounted for unless such changes resulted in changes in ownership interest held by the Group. When the Group's share of losses of an associate or joint venture exceeds the Group's interest in that associate or joint venture (which includes any long-term interests that, in substance, form part of the Group's net investment in the associate or joint venture), the Group discontinues recognising its share of further losses. Additional losses are recognised only to the extent that the Group has incurred legal or constructive obligations or made payments on behalf of the associate or joint venture.

An investment in an associate or a joint venture is accounted for using the equity method from the date on which the investee becomes an associate or a joint venture. On acquisition of the investment in an associate or a joint venture, any excess of the cost of the investment over the Group's share of the net fair value of the identifiable assets and liabilities of the investee is recognised as goodwill, which is included within the carrying amount of the investment. Any excess of the Group's share of the net fair value of the identifiable assets and liabilities over the cost of the investment, after reassessment, is recognised immediately in profit or loss in the period in which the investment is acquired.

The Group assesses whether there is an objective evidence that the interest in an associate or a joint venture may be impaired. When any objective evidence exists, the entire carrying amount of the investment (including goodwill) is tested for impairment in accordance with HKAS 36 as a single asset by comparing its recoverable amount (higher of value in use and fair value less costs of disposal) with its carrying amount. Any impairment loss recognised is not allocated to any asset, including goodwill, that forms part of the carrying amount of the investment. Any reversal of that impairment loss is recognised in accordance with HKAS 36 to the extent that the recoverable amount of the investment subsequently increases.

For The Year Ended 31 December 2021

2. BASIS OF PREPARATION OF CONSOLIDATED FINANCIAL STATEMENTS AND SIGNIFICANT ACCOUNTING POLICIES (Continued)

Significant accounting policies (Continued)

(a) Group accounting (Continued)

(iii) Associates and joint ventures (Continued)

When the Group ceases to have significant influence over an associate or joint control over a joint venture, it is accounted for as a disposal of the entire interest in the investee with a resulting gain or loss being recognised in profit or loss. When the Group retains an interest in the former associate or joint venture and the retained interest is a financial asset within the scope of HKFRS 9, the Group measures the retained interest at fair value at that date and the fair value is regarded as its fair value on initial recognition. The difference between the carrying amount of the associate or joint venture and the fair value of any retained interest and any proceeds from disposing the relevant interest in the associate or joint venture is included in the determination of the gain or loss on disposal of the associate or joint venture. In addition, the Group accounts for all amounts previously recognised in other comprehensive income in relation to that associate or joint venture on the same basis as would be required if that associate or joint venture had directly disposed of the related assets or liabilities. Therefore, if a gain or loss previously recognised in other comprehensive income by that associate or joint venture would be reclassified to profit or loss on the disposal of the related assets or liabilities, the Group reclassifies the gain or loss from equity to profit or loss (as a reclassification adjustment) upon disposal/partial disposal of the relevant associate or joint venture.

The Group continues to use the equity method when an investment in an associate becomes an investment in a joint venture or an investment in a joint venture becomes an investment in an associate. There is no remeasurement to fair value upon such changes in ownership interests.

When the Group reduces its ownership interest in an associate or a joint venture but the Group continues to use the equity method, the Group reclassifies to profit or loss the proportion of the gain or loss that had previously been recognised in other comprehensive income relating to that reduction in ownership interest if that gain or loss would be reclassified to profit or loss on the disposal of the related assets or liabilities.

When a group entity transacts with an associate or a joint venture of the Group, profits and losses resulting from the transactions with the associate or joint venture are recognised in the Group's consolidated financial statements only to the extent of interests in the associate or joint venture that are not related to the Group.

For the year ended 31 December 202

2. BASIS OF PREPARATION OF CONSOLIDATED FINANCIAL STATEMENTS AND SIGNIFICANT ACCOUNTING POLICIES (Continued)

Significant accounting policies (Continued)

(a) Group accounting (Continued)

(iv) Non-controlling interests

Non-controlling interests in subsidiaries are presented separately from the Group's equity therein.

Non-controlling interests in subsidiaries are presented separately from the Group's equity therein, which represent present ownership interests entitling their holders to a proportionate share of net assets of the relevant subsidiaries upon liquidation.

(v) Goodwill

Goodwill arising on an acquisition of a business is carried at cost as established at the date of acquisition of the business (see the accounting policy above) less accumulated impairment losses, if any.

For the purposes of impairment testing, goodwill is allocated to each of the Group's cash-generating units ("CGU") (or group of CGUs) that is expected to benefit from the synergies of the combination, which represent the lowest level at which the goodwill is monitored for internal management purposes and not larger than an operating segment.

A CGU (or group of CGUs) to which goodwill has been allocated is tested for impairment annually or more frequently when there is indication that the unit may be impaired. For goodwill arising on an acquisition in a reporting period, the CGU (or groups of CGUs) to which goodwill has been allocated is tested for impairment before the end of that reporting period. If the recoverable amount is less than its carrying amount, the impairment loss is allocated first to reduce the carrying amount of any goodwill and then to the other assets on a pro-rata basis based on the carrying amount of each asset in the unit (or group of CGUs).

On disposal of the relevant CGU (or group of CGUs) or any of the CGU within the group of CGUs, the attributable amount of goodwill is included in the determination of the amount of profit or loss on disposal. When the Group disposes of an operation within the CGU (or a CGU within a group of CGUs), the amount of goodwill disposed of is measured on the basis of the relative values of the operation (or the CGU) disposed of and the portion of the CGU (or the group of CGUs) retained.

The Group's policy for goodwill arising on the acquisition of an associate and a joint venture is described above.

For The Year Ended 31 December 2021

2. BASIS OF PREPARATION OF CONSOLIDATED FINANCIAL STATEMENTS AND SIGNIFICANT ACCOUNTING POLICIES (Continued)

Significant accounting policies (Continued)

(b) Segment reporting

It requires a "management approach" under which segment information is presented on the same basis as that used for internal reporting purposes. Operating segments are reported in a manner consistent with the internal reporting provided to the chief operating decision-maker who is responsible for allocating resources and assessing performance of the operating segments. The chief operating decision-maker has been identified as the executive directors who makes strategic decisions.

(c) Foreign currency translation

(i) Functional and presentation currency

Items included in the financial statements of each of the group entities are measured using the currency of the primary economic environment in which the group entity operates (the "functional currency"). The consolidated financial statements are presented in Hong Kong dollar ("HK\$"), which is the Group's presentation currency. The functional currency of the Company and the Group's principal subsidiaries in the PRC is Renminbi ("RMB").

The directors of the Company consider that presentation of the consolidated financial statements in Hong Kong dollar will facilitate analysis of the financial information of the Group.

(ii) Transactions and balances

Foreign currency transactions are translated into the functional currency using the exchange rates prevailing at the dates of the transactions or revaluation where items are remeasured. Foreign exchange gains and losses resulting from the settlement of such transactions and from the retranslation at year-end exchange rates of monetary assets and liabilities denominated in foreign currencies are recognised in the consolidated statement of profit or loss.

Translation differences on non-monetary financial assets at fair value through profit or loss ("**FVTPL**") is reported as part of the fair value gain or loss. Translation differences on non-monetary equity instruments at fair value through other comprehensive income ("**FVTOCI**") are included in equity.

For the year ended 31 December 202

2. BASIS OF PREPARATION OF CONSOLIDATED FINANCIAL STATEMENTS AND SIGNIFICANT ACCOUNTING POLICIES (Continued)

Significant accounting policies (Continued)

(c) Foreign currency translation (Continued)

(iii) Group companies

The results and financial position of all the group entities (none of which has the currency of a hyperinflationary economy) that have a functional currency different from the presentation currency are translated into the presentation currency as follows:

- assets and liabilities for each statement of financial position presented are translated at the closing rate at the date of that statement of financial position;
- income and expenses for each statement of profit or loss are translated at average exchange rates
 (unless this average is not a reasonable approximation of the cumulative effect of the rates
 prevailing on the transaction dates, in which case income and expenses are translated at the dates
 of the transactions); and
- all resulting exchange differences are recognised as a separate component of equity.

On consolidation, exchange differences arising from the translation of the net investment in foreign operations are taken to equity. When a foreign operation is disposed of that resulted in loss of control, exchange differences that were recorded in equity are recognised in the consolidated statement of profit or loss as part of the gain or loss on disposal.

Goodwill and fair value adjustments arising on the acquisition of a foreign entity are treated as assets and liabilities of the foreign entity and translated at the closing rates at the end of each reporting period.

(d) Property, plant and equipment

Buildings comprise mainly factories, hotel, office premises and warehouses. All property, plant and equipment other than construction in progress are stated in the consolidated statement of financial position at cost less subsequent accumulated depreciation and subsequent accumulated impairment losses, if any. Historical cost includes expenditure that is directly attributable to the acquisition of the assets.

Construction in progress in the course of construction for production, supply or administrative purposes are carried at cost, less any recognised impairment loss. Costs include any costs directly attributable to bring the asset to the location and condition necessary for it to be capable of operating in the manner intended by the management and, for qualifying assets, borrowing costs capitalised in accordance with the Group's accounting policy. Such construction in progress is classified to the appropriate categories of property, plant and equipment when completed and ready for intended use. Depreciation of these assets, on the same basis as other property assets, commences when the assets are ready for their intended use.

For The Year Ended 31 December 2021

2. BASIS OF PREPARATION OF CONSOLIDATED FINANCIAL STATEMENTS AND SIGNIFICANT ACCOUNTING POLICIES (Continued)

Significant accounting policies (Continued)

(d) Property, plant and equipment (Continued)

Subsequent costs are included in the asset's carrying amount or recognised as a separate asset, as appropriate, only when it is probable that future economic benefits associated with the item will flow to the Group and the cost of the item can be measured reliably. The carrying amount of the replaced part is derecognised. All other repairs and maintenance expenses are recognised in profit or loss during the financial period in which they are incurred.

The assets' depreciation method, residual values and estimated useful lives are reviewed, and adjusted if appropriate, at the end of each reporting period, with the effect of any changes in estimate accounted for on a prospective basis.

An asset's carrying amount is written down immediately to its recoverable amount if the asset's carrying amount is greater than its estimated recoverable amount.

An item of property, plant and equipment is derecognised upon disposal or when no future economic benefits are expected to arise from the continued use of the asset. Any gain or loss arising on the disposal or retirement of an item of property, plant and equipment is determined as the difference between the sales proceeds and the carrying amount of the asset and is recognised in profit or loss.

(e) Land use rights

When a lease includes both land and building elements, the entire lease payments is allocated between the leasehold land and building elements in proportion to the relative fair values at initial recognition.

To the extent the allocation of the lease payments can be made reliably, interest in leasehold land that is accounted for as an operating lease is classified as right-of-use assets and is presented as "land use rights" in the consolidated statement of financial position except for those that are classified and accounted for as investment properties under the fair value model. When the lease payments cannot be allocated reliably between the leasehold land and building elements, the entire lease is generally classified as property, plant and equipment.

For the year ended 31 December 202

2. BASIS OF PREPARATION OF CONSOLIDATED FINANCIAL STATEMENTS AND SIGNIFICANT ACCOUNTING POLICIES (Continued)

Significant accounting policies (Continued)

(f) Investment properties

Investment properties are properties held to earn rentals and/or for capital appreciation.

Investment properties are initially measured at cost, including any directly attributable expenditure. Subsequent to initial recognition, investment properties are measured at their fair values. Gains or losses arising from changes in the fair value of investment properties are included in profit or loss for the period in which they arise.

An investment property is derecognised upon disposal or when the investment property is permanently withdrawn from use and no future economic benefits are expected from its disposals. Any gain or loss arising on derecognition of the property (calculated as the difference between the net disposal proceeds and the carrying amount of the asset) is included in profit or loss in the period in which the property is derecognised.

If an investment property became own-occupied property because its use has changed, it transfers to property, plant and equipment and right-of-use assets (included in the land use rights), respectively, which are stated at their respective fair value at the date of change in use. Any increase or decrease in the fair value of that item (including the relevant leasehold land) at the date of transfer is recognised in profit or loss.

(g) Intangible assets

Internally-generated intangible assets - research and development expenditure

Expenditure on research activities is recognised as an expense in the period in which it is incurred.

An internally-generated intangible asset arising from development activities (or from the development phase of an internal project) is recognised if, and only if, all of the following have been demonstrated:

- the technical feasibility of completing the intangible asset so that it will be available for use or sale;
- the intention to complete the intangible asset and use or sell it;
- the ability to use or sell the intangible asset;
- how the intangible asset will generate probable future economic benefits;
- the availability of adequate technical, financial and other resources to complete the development and to
 use or sell the intangible asset; and
- the ability to measure reliably the expenditure attributable to the intangible asset during its development.

For The Year Ended 31 December 2021

2. BASIS OF PREPARATION OF CONSOLIDATED FINANCIAL STATEMENTS AND SIGNIFICANT ACCOUNTING POLICIES (Continued)

Significant accounting policies (Continued)

(g) Intangible assets (Continued)

Internally-generated intangible assets - research and development expenditure (Continued)

The amount initially recognised for internally-generated intangible asset is the sum of the expenditure incurred from the date when the intangible asset first meets the recognition criteria listed above. Where no internally-generated intangible asset can be recognised, development expenditure is recognised in profit or loss in the period in which it is incurred.

Subsequent to initial recognition, internally-generated intangible assets are reported at cost less accumulated amortisation and accumulated impairment losses (if any), on the same basis as intangible assets that are acquired separately.

Intangible assets acquired in a business combination

Intangible assets acquired in a business combination are recognised separately from goodwill and are initially recognised at their fair value at the acquisition date (which is regarded as their cost).

Subsequent to initial recognition, intangible assets acquired in a business combination with finite useful lives are reported at costs less accumulated amortisation and any accumulated impairment losses. Amortisation for intangible assets with finite useful lives is provided on a straight-line basis over their estimated useful lives.

An intangible asset is derecognised on disposal, or when no future economic benefits are expected from use or disposal. Gains and losses arising from derecognition of an intangible asset, measured as the difference between the net disposal proceeds and the carrying amount of the asset, are recognised in profit or loss when the asset is derecognised.

(h) Impairment losses on property, plant and equipment, right-of-use assets, land use rights and intangible assets other than goodwill

At the end of the reporting period, the Group reviews the carrying amounts of its property, plant and equipment, right-of-use assets, land use rights and intangible assets with finite useful lives to determine whether there is any indication that those assets have suffered an impairment loss. If any such indication exists, the recoverable amount of the relevant asset is estimated in order to determine the extent of the impairment loss (if any).

For the year ended 31 December 202

2. BASIS OF PREPARATION OF CONSOLIDATED FINANCIAL STATEMENTS AND SIGNIFICANT ACCOUNTING POLICIES (Continued)

Significant accounting policies (Continued)

(h) Impairment losses on property, plant and equipment, right-of-use assets, land use rights and intangible assets other than goodwill (Continued)

The recoverable amount of property, plant and equipment, right-of-use assets, land use rights and intangible assets are estimated individually. When it is not possible to estimate the recoverable amount individually, the Group estimates the recoverable amount of the cash-generating unit to which the asset belongs.

In testing a CGU for impairment, corporate assets are allocated to the relevant CGU when a reasonable and consistent basis of allocation can be established, or otherwise they are allocated to the smallest group of CGUs for which a reasonable and consistent allocation basis can be established. The recoverable amount is determined for the CGU or group of CGUs to which the corporate asset belongs, and is compared with the carrying amount of the relevant CGU or group of CGUs.

Recoverable amount is the higher of fair value less costs of disposal and value in use. In assessing value in use, the estimated future cash flows are discounted to their present value using a pre-tax discount rate that reflects current market assessments of the time value of money and the risks specific to the asset (or a CGU) for which the estimates of future cash flows have not been adjusted.

If the recoverable amount of an asset (or a CGU) is estimated to be less than its carrying amount, the carrying amount of the asset (or a CGU) is reduced to its recoverable amount. For corporate assets or portion of corporate assets which cannot be allocated on a reasonable and consistent basis to a CGU, the Group compares the carrying amount of a group of CGUs, including the carrying amounts of the corporate assets or portion of corporate assets allocated to that group of CGUs, with the recoverable amount of the group of CGUs. In allocating the impairment loss, the impairment loss is allocated first to reduce the carrying amount of any goodwill (if applicable) and then to the other assets on a pro-rata basis based on the carrying amount of each asset in the unit or the group of CGUs. The carrying amount of an asset is not reduced below the highest of its fair value less costs of disposal (if measurable), its value in use (if determinable) and zero. The amount of the impairment loss that would otherwise have been allocated to the asset is allocated pro rata to the other assets of the unit or the group of CGUs. An impairment loss is recognised immediately in profit or loss.

Where an impairment loss subsequently reverses, the carrying amount of the asset (or CGU or a group of CGUs) is increased to the revised estimate of its recoverable amount, but so that the increased carrying amount does not exceed the carrying amount that would have been determined had no impairment loss been recognised for the asset (or CGU or a group of CGUs) in prior years. A reversal of an impairment loss is recognised immediately in profit or loss.

For The Year Ended 31 December 2021

2. BASIS OF PREPARATION OF CONSOLIDATED FINANCIAL STATEMENTS AND SIGNIFICANT ACCOUNTING POLICIES (Continued)

Significant accounting policies (Continued)

(i) Financial instruments

Financial assets and financial liabilities are recognised when a group entity becomes a party to the contractual provisions of the instrument. All regular way purchases or sales of financial assets are recognised and derecognised on a trade date basis. Regular way purchases or sales are purchases or sales of financial assets that require delivery of assets within the time frame established by regulation or convention in the market place.

Financial assets and financial liabilities are initially measured at fair value except for trade receivables arising from contracts with customers which are initially measured in accordance with HKFRS 15 "Revenue from Contracts with Customers" ("**HKFRS 15**"). Transaction costs that are directly attributable to the acquisition or issue of financial assets and financial liabilities (other than financial assets or financial liabilities at FVTPL) are added to or deducted from the fair value of the financial assets or financial liabilities, as appropriate, on initial recognition. Transaction costs directly attributable to the acquisition of financial assets or financial liabilities at FVTPL are recognised immediately in profit or loss.

The effective interest method is a method of calculating the amortised cost of a financial asset or financial liability and of allocating interest income and interest expense over the relevant period. The effective interest rate is the rate that exactly discounts estimated future cash receipts and payments (including all fees and points paid or received that form an integral part of the effective interest rate, transaction costs and other premiums or discounts) through the expected life of the financial asset or financial liability, or, where appropriate, a shorter period, to the net carrying amount on initial recognition.

Financial assets

Classification and subsequent measurement of financial assets

Financial assets that meet the following conditions are subsequently measured at amortised cost:

- the financial asset is held within a business model whose objective is to hold financial assets in order to collect contractual cash flows; and
- the contractual terms of the financial asset give rise on specified dates to cash flows that are solely payments of principal and interest on the principal amount outstanding.

For the year ended 31 December 202

2. BASIS OF PREPARATION OF CONSOLIDATED FINANCIAL STATEMENTS AND SIGNIFICANT ACCOUNTING POLICIES (Continued)

Significant accounting policies (Continued)

(i) Financial instruments (Continued)

Financial assets (Continued)

Classification and subsequent measurement of financial assets (Continued)

Financial assets that meet the following conditions are subsequently measured at FVTOCI:

- the financial asset is held within a business model whose objective is achieved by both selling and collecting contractual cash flows; and
- the contractual terms give rise on specified dates to cash flows that are solely payments of principal and interest on the principal amount outstanding.

All other financial assets are subsequently measured at FVTPL, except that at initial recognition of a financial asset the Group may irrevocably elect to present subsequent changes in fair value of an equity investment in other comprehensive income if that equity investment is neither held for trading nor contingent consideration recognised by an acquirer in a business combination to which HKFRS 3 "Business Combinations" applies.

A financial asset is held for trading if:

- it has been acquired principally for the purpose of selling in the near term; or
- on initial recognition it is a part of a portfolio of identified financial instruments that the Group manages together and has a recent actual pattern of short-term profit-taking; or
- it is a derivative that is not designated and effective as a hedging instrument.

In addition, the Group may irrevocably designate a financial asset that are required to be measured at the amortised cost or FVTOCI as measured at FVTPL if doing so eliminates or significantly reduces an accounting mismatch.

(a) Amortised cost and interest income

Interest income is recognised using the effective interest method for financial assets measured subsequently at amortised cost. Interest income is calculated by applying the effective interest rate to the gross carrying amount of a financial asset, except for financial assets that have subsequently become credit-impaired (see below). For financial assets that have subsequently become credit-impaired, interest income is recognised by applying the effective interest rate to the amortised cost of the financial asset from the next reporting period. If the credit risk on the credit-impaired financial instrument improves so that the financial asset is no longer credit-impaired, interest income is recognised by applying the effective interest rate to the gross carrying amount of the financial asset from the beginning of the reporting period following the determination that the asset is no longer credit impaired.

For The Year Ended 31 December 2021

2. BASIS OF PREPARATION OF CONSOLIDATED FINANCIAL STATEMENTS AND SIGNIFICANT ACCOUNTING POLICIES (Continued)

Significant accounting policies (Continued)

(i) Financial instruments (Continued)

Financial assets (Continued)

Classification and subsequent measurement of financial assets (Continued)

(b) Equity instruments designated as at FVTOCI

Investments in equity instruments at FVTOCI are initially measured at fair value plus transaction costs. Subsequently, they are measured at fair value with gains and losses arising from changes in fair value recognised in other comprehensive income and accumulated in the FVTOCI reserve (included in FVTOCI reserve); and are not subject to impairment assessment. The cumulative gain or loss will not be reclassified to profit or loss on disposal of the equity investments, and will be transferred to retained earnings.

Dividends on these investments in equity instruments are recognised in profit or loss when the Group's right to receive the dividends is established, unless the dividends clearly represent a recovery of part of the cost of the investment. Dividends are included in the "other income" line item in profit or loss.

(c) Financial assets at FVTPL

Financial assets that do not meet the criteria for being measured at amortised cost or FVTOCI or designated as FVTOCI are measured at FVTPL.

Financial assets at FVTPL are measured at fair value at the end of each reporting period, with any fair value gains or losses recognised in profit or loss. The net gain or loss recognised in profit or loss excludes any dividend or interest earned on the financial asset and is included in the "other losses, net" line item.

Impairment of financial assets and other items subject to impairment assessment under HKFRS 9

The Group performs impairment assessment under expected credit losses ("**ECL**") model on financial assets (including amounts due from investments accounted for using the equity method, amount due from ultimate holding company, amounts due from related companies, finance lease receivables, trade and other receivables, restricted bank balances, time deposits with maturity over three months and bank balances) and other items (contract assets) subject to impairment assessment under HKFRS 9. The amount of ECL is updated at each reporting date to reflect changes in credit risk since initial recognition.

For the year ended 31 December 202

2. BASIS OF PREPARATION OF CONSOLIDATED FINANCIAL STATEMENTS AND SIGNIFICANT ACCOUNTING POLICIES (Continued)

Significant accounting policies (Continued)

(i) Financial instruments (Continued)

Financial assets (Continued)

Impairment of financial assets and other items subject to impairment assessment under HKFRS 9 (Continued)

Lifetime ECL represents the ECL that will result from all possible default events over the expected life of the relevant instrument. In contrast, 12-month ECL represents the portion of lifetime ECL that is expected to result from default events that are possible within twelve months after the reporting date. Assessments are done based on the Group's historical credit loss experience, adjusted for factors that are specific to the debtors, general economic conditions and an assessment of both the current conditions at the reporting date as well as the forecast of future conditions.

The Group always recognises lifetime ECL for trade receivables, contract assets and finance lease receivable. Assessments are made collectively based on a provision matrix with appropriate groupings with reference to the Group's historical credit loss experience. The provision matrix is also adjusted for factors including general economic conditions and an assessment of both the current conditions at the reporting date as well as the forecast of future conditions.

For all other instruments, the Group measures the loss allowance equal to 12-month ECL, unless when there has been a significant increase in credit risk since initial recognition, the Group recognises lifetime ECL. The assessment of whether lifetime ECL should be recognised is based on significant increases in the likelihood or risk of a default occurring since initial recognition.

(a) Significant increase in credit risk

In assessing whether the credit risk has increased significantly since initial recognition, the Group compares the risk of a default occurring on the financial instrument as at the reporting date with the risk of a default occurring on the financial instrument as at the date of initial recognition. In making this assessment, the Group considers both quantitative and qualitative information that is reasonable and supportable, including historical experience and forward-looking information that is available without undue cost or effort.

For The Year Ended 31 December 2021

2. BASIS OF PREPARATION OF CONSOLIDATED FINANCIAL STATEMENTS AND SIGNIFICANT ACCOUNTING POLICIES (Continued)

Significant accounting policies (Continued)

(i) Financial instruments (Continued)

Financial assets (Continued)

Impairment of financial assets and other items subject to impairment assessment under HKFRS 9 (Continued)

(a) Significant increase in credit risk (Continued)

In particular, the following information is taken into account when assessing whether credit risk has increased significantly:

- an actual or expected significant deterioration in the financial instrument's external (if available) or internal credit rating;
- significant deterioration in external market indicators of credit risk, e.g. a significant increase in the credit spread, the credit default swap prices for the debtor;
- existing or forecast adverse changes in business, financial or economic conditions that are expected to cause a significant decrease in the debtor's ability to meet its debt obligations;
- an actual or expected significant deterioration in the operating results of the debtor; or
- an actual or expected significant adverse change in the regulatory, economic, or technological
 environment of the debtor that results in a significant decrease in the debtor's ability to meet its
 debt obligations.

Irrespective of the outcome of the above assessment, the Group presumes that the credit risk has increased significantly since initial recognition when contractual payments are more than 30 days past due, unless the Group has reasonable and supportable information that demonstrates otherwise.

Despite the aforegoing, the Group assumes that the credit risk on financial assets have not increased significantly since initial recognition if the debt instrument is determined to have low credit risk at the reporting date. A debt instrument is determined to have low credit risk if (i) it has a low risk of default, (ii) the borrower has a strong capacity to meet its contractual cash flow obligations in the near term and (iii) adverse changes in economic and business conditions in the longer term may, but will not necessarily, reduce the ability of the borrower to fulfil its contractual cash flow obligations. The Group considers a debt instrument to have low credit risk when it has an internal or external credit rating of "investment grade" as per globally understood definitions.

The Group regularly monitors the effectiveness of the criteria used to identify whether there has been a significant increase in credit risk and revises them as appropriate to ensure that the criteria are capable of identifying significant increase in credit risk before the amount becomes past due.

For the year ended 31 December 202

2. BASIS OF PREPARATION OF CONSOLIDATED FINANCIAL STATEMENTS AND SIGNIFICANT ACCOUNTING POLICIES (Continued)

Significant accounting policies (Continued)

(i) Financial instruments (Continued)

Financial assets (Continued)

Impairment of financial assets and other items subject to impairment assessment under HKFRS 9 (Continued)

(b) Definition of default

For internal credit risk management, the Group considers an event of default occurs when information developed internally or obtained from external sources indicates that the debtor is unlikely to pay its creditors, including the Group, in full (without taking into account any collaterals held by the Group).

Irrespective of the above, the Group considers that default has occurred when a financial asset is more than 90 days past due unless the Group has reasonable and supportable information to demonstrate that a more lagging default criterion is more appropriate.

(c) Credit-impaired financial assets

A financial asset is credit-impaired when one or more events of default that have a detrimental impact on the estimated future cash flows of that financial asset have occurred. Evidence that a financial asset is credit- impaired includes observable data about the following events:

- (a) significant financial difficulty of the issuer or the borrower;
- (b) a breach of contract, such as a default or past due event;
- (c) the lender(s) of the borrower, for economic or contractual reasons relating to the borrower's financial difficulty, having granted to the borrower a concession(s) that the lender(s) would not otherwise consider; or
- (d) it is becoming probable that the borrower will enter bankruptcy or other financial reorganisation.

(d) Write-off policy

The Group writes off a financial asset when there is information indicating that the counterparty is in severe financial difficulty and there is no realistic prospect of recovery, for example, when the counterparty has been placed under liquidation or has entered into bankruptcy proceedings. Financial assets written off may still be subject to enforcement activities under the Group's recovery procedures, taking into account legal advice where appropriate. A write-off constitutes a derecognition event. Any subsequent recoveries are recognised in profit or loss.

For The Year Ended 31 December 2021

2. BASIS OF PREPARATION OF CONSOLIDATED FINANCIAL STATEMENTS AND SIGNIFICANT ACCOUNTING POLICIES (Continued)

Significant accounting policies (Continued)

(i) Financial instruments (Continued)

Financial assets (Continued)

Impairment of financial assets and other items subject to impairment assessment under HKFRS 9 (Continued)

(e) Measurement and recognition of ECL

The measurement of ECL is a function of the probability of default, loss given default (i.e. the magnitude of the loss if there is a default) and the exposure at default. The assessment of the probability of default and loss given default is based on historical data adjusted by forward-looking information. Estimation of ECL reflects an unbiased and probability-weighted amount that is determined with the respective risks of default occurring as the weights. The Group uses a practical expedient in estimating ECL on trade receivables using a provision matrix taking into consideration historical credit loss experience, adjusted for forward looking information that is available without undue cost or effort.

Generally, the ECL are estimated as the difference between all contractual cash flows that are due to the Group in accordance with the contract and all the cash flows that the Group expects to receive, discounted at the effective interest rate determined at initial recognition.

Where ECL are measured on a collective basis or cater for cases where evidence at the individual instrument level may not yet be available, the financial instruments are grouped on the collective basis:

- Nature of assets (i.e. the Group's trade receivables and contract assets are each assessed as a separate group);
- Past-due status;
- Nature, size and industry of debtors; and
- External credit ratings where available.

The grouping is regularly reviewed by management to ensure the constituents of each group continue to share similar credit risk characteristics.

Interest income is calculated based on the gross carrying amount of the financial asset unless the financial asset is credit impaired, in which case interest income is calculated based on amortised cost of the financial asset.

The Group recognises an impairment gain or loss in profit or loss for all financial instruments by adjusting their carrying amount, with the exception of trade and other receivables, contract assets and finance lease receivables where the corresponding adjustment is recognised through a loss allowance account.

For the year ended 31 December 202

2. BASIS OF PREPARATION OF CONSOLIDATED FINANCIAL STATEMENTS AND SIGNIFICANT ACCOUNTING POLICIES (Continued)

Significant accounting policies (Continued)

(i) Financial instruments (Continued)

Financial assets (Continued)

Derecognition of financial assets

The Group derecognises a financial asset only when the contractual rights to the cash flows from the asset expire, or when it transfers the financial asset and substantially all the risks and rewards of ownership of the asset to another entity.

On derecognition of a financial asset measured at amortised cost, the difference between the asset's carrying amount and the sum of the consideration received and receivable is recognised in profit or loss.

On derecognition of an investment in equity instrument which the Group has elected on initial recognition to measure at FVTOCI, the cumulative gain or loss previously accumulated in the FVTOCI reserve is not reclassified to profit or loss, but is transferred to retained earnings.

(i) Inventories

Inventories are stated at the lower of cost and net realisable value. Cost comprises materials, direct labour and an appropriate portion of production overheads determined on a weighted average basis. Net realisable value represents the estimated selling price for inventories less all estimated costs of completion and costs necessary to make the sale. Costs necessary to make the sale include incremental costs directly attributable to the sale and non-incremental costs which the Group must incur to make the sale.

(k) Cash and cash equivalents

Cash and cash equivalents include cash in hand, deposits held at call with banks and other short-term highly liquid investments with original maturities of three months or less.

(I) Share capital

Ordinary shares are classified as equity. Incremental costs directly attributable to the issue of new shares are shown in equity as a deduction, net of tax, from the proceeds.

(m) Borrowings

Borrowings are recognised initially at fair value, net of transaction costs incurred. Borrowings are subsequently stated at amortised cost; any difference between the proceeds (net of transaction costs) and the redemption value is recognised in profit or loss over the period of the borrowings using the effective interest method.

Borrowings are classified as current liabilities unless the Group has an unconditional right to defer settlement of the liability for at least twelve months after the end of the reporting period.

For The Year Ended 31 December 2021

2. BASIS OF PREPARATION OF CONSOLIDATED FINANCIAL STATEMENTS AND SIGNIFICANT ACCOUNTING POLICIES (Continued)

Significant accounting policies (Continued)

(n) Trade and other payables, and amounts due to related companies

These amounts are recognised initially at fair value and subsequently measured at amortised cost using the effective interest method (as disclosed above).

The Group derecognises financial liabilities when, and only when, the Group's obligations are discharged, cancelled or have expired. The difference between the carrying amount of the financial liability derecognised and the consideration paid and payable is recognised in profit or loss.

(o) Current and deferred income tax

The tax expense for the period comprises current and deferred tax. Current and deferred tax are recognised in profit or loss, except when they relate to items that are recognised in other comprehensive income or directly in equity, in which case, the current and deferred tax are also recognised in other comprehensive income or directly in equity respectively. Where current tax or deferred tax arises from the initial accounting for a business combination, the tax effect is included in the accounting for the business combination.

The current income tax charge is calculated on the basis of the tax laws enacted or substantively enacted at the end of the reporting period in the countries where the Company, its subsidiaries, associates and joint ventures operate and generate taxable income. Management periodically evaluates positions taken in tax returns with respect to situations in which applicable tax regulation is subject to interpretation. It establishes provisions where appropriate on the basis of amounts expected to be paid to the tax authorities.

Deferred tax is recognised on temporary differences between the carrying amounts of assets and liabilities in the consolidated financial statements and the corresponding tax bases used in the computation of taxable profit. Deferred tax liabilities are generally recognised for all taxable temporary differences. Deferred tax assets are generally recognised for all deductible temporary differences to the extent that it is probable that taxable profits will be available against which those deductible temporary differences can be utilised. Such deferred tax assets and liabilities are not recognised if the temporary difference arises from the initial recognition (other than in a business combination) of assets and liabilities in a transaction that affects neither the taxable profit nor the accounting profit. In addition, deferred tax liabilities are not recognised if the temporary difference arises from the initial recognition of goodwill.

For the year ended 31 December 202

2. BASIS OF PREPARATION OF CONSOLIDATED FINANCIAL STATEMENTS AND SIGNIFICANT ACCOUNTING POLICIES (Continued)

Significant accounting policies (Continued)

(o) Current and deferred income tax (Continued)

Deferred tax liabilities are recognised for taxable temporary differences associated with investments in subsidiaries and associates, and interests in joint ventures, except where the Group is able to control the reversal of the temporary difference and it is probable that the temporary difference will not reverse in the foreseeable future. Deferred tax assets arising from deductible temporary differences associated with such investments and interests are only recognised to the extent that it is probable that there will be sufficient taxable profits against which to utilise the benefits of the temporary differences and they are expected to reverse in the foreseeable future.

The carrying amount of deferred tax assets is reviewed at the end of each reporting period and reduced to the extent that it is no longer probable that sufficient taxable profits will be available to allow all or part of the asset to be recovered.

Deferred tax assets and liabilities are measured at the tax rates that are expected to apply in the period in which the liability is settled or the asset is realised, based on tax rate (and tax laws) that have been enacted or substantively enacted by the end of the reporting period.

The measurement of deferred tax liabilities and assets reflects the tax consequences that would follow from the manner in which the Group expects, at the end of the reporting period, to recover or settle the carrying amount of its assets and liabilities.

For the purposes of measuring deferred tax for investment properties that are measured using the fair value model, the carrying amounts of such properties are presumed to be recovered entirely through sale, unless the presumption is rebutted. The presumption is rebutted when the investment property is depreciable and is held within a business model whose objective is to consume substantially all of the economic benefits embodied in the investment property over time, rather than through sale.

For The Year Ended 31 December 2021

2. BASIS OF PREPARATION OF CONSOLIDATED FINANCIAL STATEMENTS AND SIGNIFICANT ACCOUNTING POLICIES (Continued)

Significant accounting policies (Continued)

(o) Current and deferred income tax (Continued)

For the purposes of measuring deferred tax for leasing transactions in which the Group recognises the right-of-use assets and the related lease liabilities, the Group first determines whether the tax deductions are attributable to the right-of-use assets or the lease liabilities.

For leasing transactions in which the tax deductions are attributable to the lease liabilities, the Group applies HKAS 12 requirements to right-of-use assets and lease liabilities separately. Temporary differences on initial recognition of the relevant right-of-use assets and lease liabilities are not recognised due to application of the initial recognition exemption. Temporary differences arising from subsequent revision to the carrying amounts of right-of-use assets and lease liabilities, resulting from remeasurement of lease liabilities and lease modifications, that are not subject to initial recognition exemption are recognised on the date of remeasurement or modification.

Deferred tax assets and liabilities are offset when there is a legally enforceable right to set off current tax assets against current tax liabilities and when they relate to income taxes levied to the same taxable entity by the same taxation authority and the Group intends to settle its current tax assets and liabilities on a net basis.

(p) Employee benefits

(i) Retirement benefit costs

Employees of the Group's subsidiaries in the PRC are members of state-managed employee pension scheme operated by the Tianjin Municipal People's Government which undertakes to assume the retirement benefit obligations of all existing and future retired employees. The Group's obligation is to make the required contributions under the scheme. In addition, the Group also contributes to a mandatory provident fund scheme for all its employees in Hong Kong. Both schemes are defined contribution retirement benefit plans. All these contributions are based on a certain percentage of the staff's salary. Payments to defined contribution retirement benefit plans are recognised as an expense when employees have rendered service entitling them to the contributions.

For the year ended 31 December 202

2. BASIS OF PREPARATION OF CONSOLIDATED FINANCIAL STATEMENTS AND SIGNIFICANT ACCOUNTING POLICIES (Continued)

Significant accounting policies (Continued)

(p) Employee benefits (Continued)

(ii) Short-term employee benefits

Short-term employee benefits are recognised at the undiscounted amount of the benefits expected to be paid as and when employees rendered the services. All short-term employee benefits are recognised as an expense unless another HKFRS requires or permits the inclusion of the benefit in the cost of an asset.

A liability is recognised for benefits accruing to employees (such as wages and salaries, annual leave and sick leave) after deducting any amount already paid.

(iii) Share-based compensation

The Group operates an equity-settled share-based compensation plan, under which the Group receives services from employees as considerations for equity instruments (options) of the Company. The fair value of the equity-settled share-based payments determined at the grant date without taking into consideration all non-market vesting conditions is expensed on a straight-line basis over the vesting period, based on the Group's estimate of equity instruments that will eventually vest, with a corresponding increase in equity (share-based payments reserve). The total amount expensed is recognised in full when vested immediately on grant date or over the vesting period, which is the period over which all of the specified vesting conditions are to be satisfied. At the end of each reporting period, the Group revises its estimates of the number of options that are expected to ultimately vest based on the assessment of all relevant non-market vesting condition. It recognises the impact of the revision of original estimates, if any, in profit or loss with a corresponding adjustment to equity over the vesting period.

When the share options are forfeited after the vesting date or are still not exercised at the expiry date, the amount previously recognised in share-based payments reserve will be transferred to retained earnings.

The proceeds received net of any directly attributable transaction costs are credited to share capital when the options are exercised.

For The Year Ended 31 December 2021

2. BASIS OF PREPARATION OF CONSOLIDATED FINANCIAL STATEMENTS AND SIGNIFICANT ACCOUNTING POLICIES (Continued)

Significant accounting policies (Continued)

(q) Revenue from contracts with customers

Under HKFRS 15, the Group recognises revenue when (or as) a performance obligation is satisfied, i.e. when "control" of the goods or services underlying the particular performance obligation is transferred to the customer.

A performance obligation represents a good or service (or a bundle of goods or services) that is distinct or a series of distinct goods or services that are substantially the same.

Control is transferred over time and revenue is recognised over time by reference to the progress towards complete satisfaction of the relevant performance obligation if one of the following criteria is met:

- the customer simultaneously receives and consumes the benefits provided by the Group's performance as the Group performs;
- the Group's performance creates or enhances an asset that the customer controls as the Group performs; or
- the Group's performance does not create an asset with an alternative use to the Group and the Group has an enforceable right to payment for performance completed to date.

Otherwise, revenue is recognised at a point in time when the customer obtains control of the distinct good or service.

A contract asset represents the Group's right to consideration in exchange for goods or services that the Group has transferred to a customer that is not yet unconditional. It is assessed for impairment in accordance with HKFRS 9. In contrast, a receivable represents the Group's unconditional right to consideration, i.e. only the passage of time is required before payment of that consideration is due.

A contract liability represents the Group's obligation to transfer goods or services to a customer for which the Group has received consideration (or an amount of consideration is due) from the customer.

A contract asset and a contract liability relating to the same contract are accounted for and presented on a net basis.

For the year ended 31 December 202

2. BASIS OF PREPARATION OF CONSOLIDATED FINANCIAL STATEMENTS AND SIGNIFICANT ACCOUNTING POLICIES (Continued)

Significant accounting policies (Continued)

(a) Revenue from contracts with customers (Continued)

Over time revenue recognition: measurement of progress towards complete satisfaction of a performance obligation

Output method

The progress towards complete satisfaction of a performance obligation is measured based on output method, which is to recognise revenue on the basis of direct measurements of the value of the goods or services transferred to the customer to date relative to the remaining goods or services promised under the contract, that best depict the Group's performance in transferring control of goods or services.

As a practical expedient, if the Group has a right to consideration in an amount that corresponds directly with the value of the Group's performance completed to date, the Group recognises revenue in the amount to which the Group has the right to invoice.

Input method

The progress towards complete satisfaction of a performance obligation is measured based on input method, which is to recognise revenue on the basis of the Group's efforts or inputs to the satisfaction of a performance obligation relative to the total expected inputs to the satisfaction of that performance obligation, that best depict the Group's performance in transferring control of goods or services.

(r) Borrowing costs

Borrowing costs directly attributable to the acquisition, construction or production of qualifying assets, which are assets that necessarily take a substantial period of time to get ready for their intended use or sale, are added to the cost of those assets until such time as the assets are substantially ready for their intended use or sale.

Any specific borrowing that remain outstanding after the related asset is ready for its intended use or sale is included in the general borrowing pool for calculation of capitalisation rate on general borrowings. Investment income earned on the temporary investment of specific borrowings pending their expenditure on qualifying assets is deducted from the borrowing costs eligible for capitalisation.

All other borrowing costs are recognised in profit or loss in the period in which they are incurred.

For The Year Ended 31 December 2021

2. BASIS OF PREPARATION OF CONSOLIDATED FINANCIAL STATEMENTS AND SIGNIFICANT ACCOUNTING POLICIES (Continued)

Significant accounting policies (Continued)

(s) Leases

Definition of a lease

A contract is, or contains, a lease if the contract conveys the right to control the use of an identified asset for a period of time in exchange for consideration.

For contracts entered into or modified on or after the date of initial application or arising from business combinations, the Group assesses whether a contract is or contains a lease based on the definition under HKFRS 16 at inception or modification date. Such contract will not be reassessed unless the terms and conditions of the contract are subsequently changed.

As a lessee

Short-term leases

The Group applies the short-term lease recognition exemption to leases of motor vehicles and land and buildings that have a lease term of 12 months or less from the commencement date and do not contain a purchase option. It also applies the recognition exemption for lease of low-value assets. Lease payments on short-term leases are recognised as expense on a straight-line basis over the lease term.

Right-of-use assets

Except for short-term leases, the Group recognises right-of-use assets at the commencement date of the lease (i.e. the date the underlying asset is available for use). Right-of-use assets are measured at cost, less any accumulated depreciation and impairment losses, and adjusted for any remeasurement of lease liabilities.

The cost of right-of-use assets includes:

- the amount of the initial measurement of the lease liability;
- any lease payments made at or before the commencement date, less any lease incentives received;
- any initial direct costs incurred by the Group; and
- an estimate of costs to be incurred by the Group in dismantling and removing the underlying assets, restoring the site on which it is located or restoring the underlying asset to the condition required by the terms and conditions of the lease.

For the year ended 31 December 202

2. BASIS OF PREPARATION OF CONSOLIDATED FINANCIAL STATEMENTS AND SIGNIFICANT ACCOUNTING POLICIES (Continued)

Significant accounting policies (Continued)

(s) Leases (Continued)

As a lessee (Continued)

Right-of-use assets (Continued)

Right-of-use assets in which the Group is reasonably certain to obtain ownership of the underlying leased assets at the end of the lease term is depreciated from commencement date to the end of the useful life. Otherwise, right-of-use assets are depreciated on a straight-line basis over the shorter of its estimated useful life and the lease term.

The Group presents right-of-use assets for leased properties in "property, plant and equipment", the same line item as that within which the corresponding underlying assets would be presented if they were owned, and right-of-use assets for leasehold land as a separate line item "land use rights" on the consolidated statement of financial position.

Refundable rental deposits

Refundable rental deposits paid are accounted under HKFRS 9 and initially measured at fair value. Adjustments to fair value at initial recognition are considered as additional lease payments and included in the cost of right-of-use assets.

Lease liabilities

At the commencement date of a lease, the Group recognises and measures the lease liability at the present value of lease payments that are unpaid at that date. In calculating the present value of lease payments, the Group uses the incremental borrowing rate at the lease commencement date if the interest rate implicit in the lease is not readily determinable.

The lease payments include:

- fixed payments (including in-substance fixed payments) less any lease incentives receivable; and
- payments of penalties for terminating a lease, if the lease term reflects the Group exercising the option to terminate the lease.

After the commencement date, lease liabilities are adjusted by interest accretion and lease payments.

For The Year Ended 31 December 2021

2. BASIS OF PREPARATION OF CONSOLIDATED FINANCIAL STATEMENTS AND SIGNIFICANT ACCOUNTING POLICIES (Continued)

Significant accounting policies (Continued)

(s) Leases (Continued)

As a lessee (Continued)

Lease liabilities (Continued)

The Group remeasures lease liabilities (and makes a corresponding adjustment to the related right-of-use assets) whenever the lease term has changed or there is a change in the assessment of exercise of a purchase option, in which case the related lease liability is remeasured by discounting the revised lease payments using a revised discount rate at the date of reassessment.

The Group presents lease liabilities as a separate line item on the consolidated statement of financial position.

As a lessor

Classification and measurement of leases

Leases for which the Group is a lessor are classified as finance or operating leases. Whenever the terms of the lease transfer substantially all the risks and rewards incidental to ownership of an underlying asset to the lessee, the contract is classified as a finance lease. All other leases are classified as operating leases.

Amounts due from lessees under finance leases are recognised as receivables at commencement date at amounts equal to net investments in the leases, measured using the interest rate implicit in the respective leases. Initial direct costs are included in the initial measurement of the net investments in the leases. Interest income is allocated to accounting periods so as to reflect a constant periodic rate of return on the Group's net investment outstanding in respect of the leases.

Leases for which the Group is a lessor are operating leases.

Rental income from operating leases is recognised in profit or loss on a straight-line basis over the term of the relevant lease.

Refundable rental deposits

Refundable rental deposits received are accounted under HKFRS 9 and initially measured at fair value. Adjustments to fair value at initial recognition are considered as additional lease payments from lessees.

For the year ended 31 December 202

2. BASIS OF PREPARATION OF CONSOLIDATED FINANCIAL STATEMENTS AND SIGNIFICANT ACCOUNTING POLICIES (Continued)

Significant accounting policies (Continued)

(s) Leases (Continued)

Sale and leaseback transactions

The Group applies the requirements of HKFRS 15 to assess whether sale and leaseback transaction constitutes a sale by the Group.

The Group as a buyer-lessor

For a transfer of asset that does not satisfy the requirements of HKFRS 15 to be accounted for as a sale of asset, the Group as a buyer-lessor does not recognise the transferred asset and recognises a finance lease receivable equal to the transfer proceeds within the scope of HKFRS 9.

(t) Dividend distribution

Dividend distribution to the Company's owners is recognised as a liability in the consolidated financial statements in the period in which the dividends are approved by the Company's directors/shareholders, as appropriate.

(u) Contingent liabilities

A contingent liability is a present obligation arising from past events but is not recognised because it is not probable that an outflow of resources embodying economic benefits will be required to settle the obligation.

Where the Group is jointly and severally liable for an obligation, the part of the obligation that is expected to be met by other parties is treated as a contingent liability and it is not recognised in the consolidated financial statements.

The Group assesses continually to determine whether an outflow of resources embodying economic benefits has become probable. If it becomes probable that an outflow of future economic benefits will be required for an item previously dealt with as a contingent liability, a provision is recognised in the consolidated financial statements in the reporting period in which the change in probability occurs, except in the extremely rare circumstances where no reliable estimate can be made.

Provisions are recognised when the Group has a present obligation (legal or constructive) as a result of a past event, it is probable that the Group will be required to settle that obligation, and a reliable estimate can be made of the amount of the obligation.

The amount recognised as a provision is the best estimate of the consideration required to settle the present obligation at the end of the reporting period, taking into account the risks and uncertainties surrounding the obligation. When a provision is measured using the cash flows estimated to settle the present obligation, its carrying amount is the present value of those cash flows (when the effect of the time value of money is material).

For The Year Ended 31 December 2021

2. BASIS OF PREPARATION OF CONSOLIDATED FINANCIAL STATEMENTS AND SIGNIFICANT ACCOUNTING POLICIES (Continued)

Significant accounting policies (Continued)

(u) Contingent liabilities (Continued)

When some or all of the economic benefits required to settle a provision are expected to be recovered from a third party, a receivable is recognised as an asset if it is virtually certain that reimbursement will be received and the amount of the receivable can be measured reliably.

(v) Government grants

Government grants are not recognised until there is reasonable assurance that the Group will comply with the conditions attaching to them and that the grants will be received.

Government grants related to income are recognised in profit or loss on a systematic basis over the periods in which the Group recognises as expenses the related costs for which the grants are intended to compensate.

Government grants related to income that are receivable as compensation for expenses or losses already incurred or for the purpose of giving immediate financial support to the Group with no future related costs are recognised in profit or loss in the period in which they become receivable.

(w) Research and development expenditure

Expenditure on research activities is recognised as an expense in the period in which it is incurred.

An internally-generated intangible asset arising from development activities (or from the development phase of an internal project) is recognised if, and only if, all of the following have been demonstrated:

- the technical feasibility of completing the intangible asset so that it will be available for use or sale;
- the intention to complete the intangible asset and use or sell it;
- the ability to use or sell the intangible asset;
- how the intangible asset will generate probable future economic benefits;
- the availability of adequate technical, financial and other resources to complete the development and to use or sell the intangible asset; and
- the ability to measure reliably the expenditure attributable to the intangible asset during its development.

For the year ended 31 December 202

2. BASIS OF PREPARATION OF CONSOLIDATED FINANCIAL STATEMENTS AND SIGNIFICANT ACCOUNTING POLICIES (Continued)

Significant accounting policies (Continued)

(w) Research and development expenditure (Continued)

The amount initially recognised for internally-generated intangible asset is the sum of the expenditure incurred from the date when the intangible asset first meets the recognition criteria listed above. Where no internally-generated intangible asset can be recognised, development expenditure is recognised in profit or loss in the period in which it is incurred.

Subsequent to initial recognition, internally-generated intangible assets are reported at cost less accumulated amortisation and accumulated impairment losses (if any), on the same basis as intangible assets that are acquired separately.

3. CRITICAL JUDGEMENTS AND ACCOUNTING ESTIMATES

Judgements and estimates are continually evaluated and are based on historical experience and other factors, including expectations of future events that are believed to be reasonable under the circumstances. The estimates and assumptions that have a significant risk of causing a material adjustment to the carrying amounts of assets and liabilities of the Group are discussed below.

The estimates and underlying assumptions are reviewed on an on-going basis. Revisions to accounting estimates are recognised in the period in which the estimate is revised if the revision affects only that period, or in the period of the revision and future periods if the revision affects both current and future periods.

Critical judgement in applying accounting policies

The following are the critical judgements, apart from those involving estimations (see below), that the directors of the Company have made in the process of applying the Group's accounting policies and that have the most significant effect on the amounts recognised in the consolidated financial statements.

Revenue recognition from manufacture and sales of presses and mechanical equipment at a point in time

Under HKFRS 15, control of the asset is transferred over time when the Group's performance does not create an asset with an alternative use to the Group and the Group has an enforceable right to payment for performance completed to date. Significant judgement is required in determining whether the terms of the Group's contracts with customers in relation to manufacture and sales of presses and mechanical equipment create an enforceable right to payment for the Group. The Group has considered the relevant local laws that apply to those relevant contracts. Based on the assessment of the Group's management, the terms of the relevant sales contracts do not create an enforceable right to payment for the Group after taking into consideration indicators such as precedential cases. Accordingly, the manufacture and sales of presses and mechanical equipment is considered to be performance obligation satisfied at a point in time.

For The Year Ended 31 December 2021

3. CRITICAL JUDGEMENTS AND ACCOUNTING ESTIMATES (Continued)

Key sources of estimation uncertainty

(a) Interest in Tianjin Port Development Holdings Limited ("Tianjin Port")

The Group's interest in Tianjin Port carried at its share of net assets together with premium on its acquisition less impairment loss.

As at 31 December 2021, the carrying value of the Group's interest in Tianjin Port exceeded the market value (based on bid price quoted in an active market at 31 December 2021) of the Group's attributable holding therein by approximately HK\$3,059,985,000 (2020: approximately HK\$2,846,417,000). The carrying value of the Group's interest in Tianjin Port is approximately HK\$3,861,757,000, net of impairment loss of approximately HK\$300,000,000 (2020: approximately HK\$3,661,120,000, net of impairment loss of approximately HK\$300,000,000). Management has assessed the value in use of the Group's interest in Tianjin Port based on discounted cash flows. This assessment involves significant assumptions including discount rates, dividend growth rate and expected dividend income. When the value in use is less than expected, a further impairment loss would arise. Further details are set out in Note 21(a).

(b) Estimated impairment of non-current assets of the electrical and mechanical segment

The impairment assessments had been carried out for the non-current assets of the electrical and mechanical segment as at 31 December 2021. Determining whether the carrying amounts of the non-current assets (including the property, plant and equipment, land use rights and intangible assets) (where there are indicators of impairment) are impaired requires an estimation of the recoverable amount, which is the higher of value in use and fair value less costs of disposal.

The estimated recoverable amount of the non-current assets of the electrical and mechanical segment is measured at fair value less cost of disposal and assessed if any impairment would arise. Where the fair value less cost of disposal is less than expected, a material impairment loss may arise. Further details are set out in Note 21(b).

(c) Provision of ECL for trade receivables (excluding those backed by notes) and contract assets

The Group uses provision matrix to calculate ECL for trade receivables (excluding those backed by notes) and contract assets collectively. The provision rates are based on comparable default and recovery data from international credit-rating agencies and adjusted for forward-looking estimates that is reasonable and supportable without undue costs or effort. At every reporting date, the historical observed default rates are reassessed and changes in the forward-looking information are considered.

The provision of ECL are sensitive to changes in estimates. The information about the ECL and the Group's trade receivables (excluding those backed by notes) and contract assets are disclosed in Notes 25, 26 and 43.

For the year ended 31 December 2021

3. CRITICAL JUDGEMENTS AND ACCOUNTING ESTIMATES (Continued)

Key sources of estimation uncertainty (Continued)

(d) Fair value of investment properties

Investment properties are carried in the consolidated statement of financial position as at 31 December 2021 at their fair values, details of which are disclosed in Note 16. The fair values of the investment properties were determined by reference to valuations conducted on these properties by independent firms of property valuers using property valuation techniques which involve certain assumptions of prevailing market conditions. Favourable or unfavourable changes to these assumptions, including the potential risk of any market violation, policy, geopolitical and social changes or other unexpected incidents as a result of change in macroeconomic environment, travel restrictions implemented by many countries, increased complexity in international trade tensions geopolitics, changes in policy direction and/or mortgage requirements, or other unexpected incidents, may result in changes in the fair value of the Group's investment properties and corresponding adjustments to the changes in fair value reported in the consolidated statement of profit or loss and the carrying amounts of these properties included in the consolidated statement of financial position.

(e) Recognition of government supplemental income

The Group's heat entity in utilities business receives government supplemental income from the Finance Bureau of Tianjin Economic and Technological Development Area (the "**TEDA Finance Bureau**") on an annual basis whereby the amount of such income will only be finalised after the end of the financial year. For the purpose of these consolidated financial statements, the Group, after discussion with the TEDA Finance Bureau, has recognised an amount of such government supplemental income for the year ended 31 December 2021 (Note 4(i)) based on a notice issued by the relevant government authority of TEDA and certain operating data of the heat entity for the year ended 31 December 2021. While the directors of the Company are of the opinion that the government supplemental income for the year ended 31 December 2021 is reasonable and represents the best estimate of the Group's entitlement after taking all relevant factors into account, it may be different from the actual amount that will be finally determined and agreed with the TEDA Finance Bureau and subsequent adjustment may be necessary.

(f) Machinery construction contracts

The Group recognises revenue from manufacture and sales of hydroelectric equipment and large scale pump units according to the management's estimation of the final outcome of the projects as well as the progress of work. Notwithstanding that the management closely reviews and revises the estimates of both contract revenue and costs for the machinery construction contracts according to the contract progress, the actual outcome of the contracts in terms of their total revenue and/or costs may be higher or lower than the estimates and this will affect the amount of revenue and profit recognised in subsequent periods. During both years, the construction contract cost estimated adjustments which were charged to profit or loss for the corresponding year are not material.

For The Year Ended 31 December 2021

3. CRITICAL JUDGEMENTS AND ACCOUNTING ESTIMATES (Continued)

Key sources of estimation uncertainty (Continued)

(g) Fair value measurements and valuation processes

Certain of the Group's financial assets representing unquoted equity instruments amounting to HK\$1,751,252,000 as at 31 December 2021 (2020: HK\$1,703,873,000) (Note 19) are measured at fair values which are determined based on unobservable inputs using valuation techniques. Judgement and estimation are required in establishing the relevant valuation techniques and the relevant inputs thereof. Besides, some of the Group's other assets are also measured at fair value for financial reporting purposes. Management of the Group is responsible for determination of the appropriate valuation techniques and inputs for fair value measurements. Changes in assumptions relating to these factors could affect the reported fair values of these instruments. Further details are disclosed in Note 43.

4. SEGMENT INFORMATION

The Group determines its operating segments based on the reports that are used to make strategic decisions and reviewed by the chief operating decision-makers (the "CODM"). The CODM assess the performance of the operating segments based on a measure of profit after tax.

The Group has six reportable segments. The segments are managed separately as each business offers different products and services. The accounting policies of the reportable segments are the same as those described in the basis of preparation and accounting policies. The following summary describes the operation in each of the Group's reportable segments.

(a) Utilities

This segment derives revenue from distribution of water, heat and thermal power to industrial, commercial and residential customers in the Tianjin Economic and Technological Development Area, the PRC, while the result of electricity business of this segment is contributed by Tianjin TEDA Electric Power Co., Ltd. (天津泰達電力有限公司) ("**TEDA Power**"), an investment accounted for using the equity method of the Group.

(b) Pharmaceutical

This segment derives revenue from manufacture and sales of pharmaceutical products as well as design, manufacture and printing for pharmaceutical packaging in the PRC, while the result of the provision of pharmaceutical research and development services of this segment is contributed by Tianjin Institute of Pharmaceutical Research Co. Ltd (天津藥物研究院有限公司) ("Research Institute"), an investment accounted for using the equity method of the Group.

(c) Hotel

This segment derives revenue from operation of a hotel in Hong Kong.

For the year ended 31 December 202

4. SEGMENT INFORMATION (Continued)

(d) Electrical and mechanical

This segment derives revenue from manufacture and sales of presses, mechanical and hydroelectric equipment as well as large scale pump units.

(e) Port services

The result of this segment is contributed by a listed investment accounted for using the equity method of the Group, Tianjin Port, which provides port services in Tianjin.

(f) Elevators and escalators

The result of this segment is contributed by an investment accounted for using the equity method of the Group, Otis Elevator (China) Investment Company Limited (奧的斯電梯(中國)投資有限公司) ("Otis China"), which manufactures and sells elevators and escalators.

For The Year Ended 31 December 2021

4. SEGMENT INFORMATION (Continued)

Disaggregation of revenue from contracts with customers

For the year ended 31 December 2021

_		Cont	inuing operation	18			
Segments	Utilities HK\$'000	Pharmaceutical HK\$'000	Hotel HK\$'000	Electrical and mechanical HK\$'000	Sub-total HK\$'000	Presses and mechanical equipment business HK\$'000	Total HK\$'000
Types of goods or services Utilities							
Water	348,774	_	_	_	348,774	_	348,774
Heat and thermal power	1,304,902	-	-	-	1,304,902	-	1,304,902
	1,653,676	-	-	-	1,653,676	-	1,653,676
Pharmaceutical Manufacture and sales of pharmaceutical products Design, manufacture and	-	1,306,698	-	-	1,306,698	-	1,306,698
printing for pharmaceutical packaging	_	157,723	-	_	157,723	_	157,723
	-	1,464,421	-	-	1,464,421	-	1,464,421
Hotel	_	-	57,224	-	57,224	-	57,224
Electrical and mechanical Manufacture and sales of presses and mechanical equipment	-	-	-	-	-	444,156	444,156
Manufacture and sales of hydroelectric equipment and							
large scale pump units	-	-	-	365,636	365,636	-	365,636
	-	-	-	365,636	365,636	444,156	809,792
	1,653,676	1,464,421	57,224	365,636	3,540,957	444,156	3,985,113
Timing of revenue recognition A point in time	1,653,676	1,464,421			3,118,097	444,156	3,562,253
Over time	- 1,000,070	-	57,224	365,636	422,860	-	422,860

1,653,676

1,464,421

57,224

365,636

3,540,957

444,156

3,985,113

4. SEGMENT INFORMATION (Continued)

Disaggregation of revenue from contracts with customers (Continued)

For the year ended 31 December 2020

_		Con	tinuing operations				
Segments	Utilities HK\$'000	Pharmaceutical HK\$'000	Hotel HK\$'000	Electrical and mechanical HK\$'000 (restated)	Sub-total HK\$'000 (restated)	Presses and mechanical equipment business HK\$'000 (restated)	Total HK\$'000
Types of goods or services							
Utilities							
Water	289,384	_	_	-	289,384	-	289,384
Heat and thermal power	975,773	_	_	-	975,773	-	975,773
	1,265,157	_	-	-	1,265,157	-	1,265,157
Pharmaceutical							
Manufacture and sales of pharmaceutical products	-	1,276,320	_	_	1,276,320	_	1,276,320
Design, manufacture and printing for							
pharmaceutical packaging	_	132,610	-	-	132,610	-	132,610
	-	1,408,930	-	-	1,408,930	-	1,408,930
Hotel	-	_	34,756	-	34,756	-	34,756
Electrical and mechanical Manufacture and sales of presses and mechanical equipment	-	-	_	_	-	785,983	785,983
Manufacture and sales of hydroelectric equipment and							
large scale pump units	_	_	_	251,344	251,344	-	251,344
	-	_	-	251,344	251,344	785,983	1,037,327
	1,265,157	1,408,930	34,756	251,344	2,960,187	785,983	3,746,170
Timing of revenue recognition							
A point in time	1,265,157	1,408,930	_	_	2,674,087	785,983	3,460,070
Over time	-	-	34,756	251,344	286,100	-	286,100
	1,265,157	1,408,930	34,756	251,344	2,960,187	785,983	3,746,170

For The Year Ended 31 December 2021

4. **SEGMENT INFORMATION** (Continued)

Performance obligations for contracts with customers

The Group recognises revenue from the following major sources:

- Revenue from sales of water, heat and thermal power are recognised at a point in time when the control of which has been transferred to customers with reference to the meter readings of actual utilisation.
- Revenue from manufacture and sales of pharmaceutical products and pharmaceutical packaging products are recognised at a point in time when the control of the goods has been transferred upon delivery.
- Revenue from hotel operation, which mainly represents room rentals and other ancillary services, is recognised as revenue over the stay of guests and upon services provided, respectively.
- Revenue from manufacture and sales of presses and mechanical equipment are recognised at a point in time when the control of the goods has been transferred to customers upon delivery.
- Manufacture and sales of hydroelectric equipment and large scale pump units are recognised as revenue over the construction period based on the progress of work that creates or enhances such equipment by using input method.

4. SEGMENT INFORMATION (Continued)

Segment revenue and results

For the year ended 31 December 2021

	Continuing operations								
	Utilities HK\$'000 (note (i))	Pharmaceutical HK\$'000	Hotel HK\$'000	Electrical and mechanical HK\$'000	Port services HK\$'000	Elevators and escalators HK\$'000	Sub-total HK\$'000	Presses and mechanical equipment business HK\$'000	Total operating segments HK\$'000
Segment revenue									
- external customers	1,653,676	1,464,421	57,224	365,636	-	-	3,540,957	444,156	3,985,113
Operating (loss) profit before interest	(4,645)	20,927	(12,209)	(58,725)	_	_	(54,652)	(59,676)	(114,328)
Interest income	31,385	140,130	(12,200)	964	_	_	172,479	5,136	177,615
Gain on disposal of subsidiaries	-	-	-	-	-	-	-	12,665	12,665
Finance costs	-	(370)	-	(14,292)	-	-	(14,662)		(14,662)
Share of net profit (loss) of associates and joint ventures accounted for									
using the equity method	42,643	(35,173)	-	-	193,656	357,134	558,260	-	558,260
Profit (loss) before tax	69,383	125,514	(12,209)	(72,053)	193,656	357,134	661,425	(41,875)	619,550
Tax (expense) credit	(3,765)	(21,371)	3,617	1,178	190,000	-	(20,341)	(4,437)	(24,778)
Tax (expense) ordan	(0,100)	(21,011)	0,011	1,170			(20,041)	(1,101)	(27,170)
Segment results									
- profit (loss) for the year	65,618	104,143	(8,592)	(70,875)	193,656	357,134	641,084	(46,312)	594,772
Non-controlling interests	(2,011)	(83,578)	-	12,232	-	(61,641)	(134,998)	19,809	(115,189)
D. C. H									
Profit (loss) attributable to	60 607	00 565	(0 500)	(E0 C40)	100 656	005 400	E06 006	(OC E00)	470 500
owners of the Company	63,607	20,565	(8,592)	(58,643)	193,656	295,493	506,086	(26,503)	479,583
Segment results									
- profit (loss) for the year includes:									
Depreciation and amortisation	47,525	82,533	15,135	29,005		-	174,198	30,950	205,148

For The Year Ended 31 December 2021

4. SEGMENT INFORMATION (Continued)

Segment revenue and result (Continued)

For the year ended 31 December 2020

	Continuing operations								
	Utilities HK\$'000 (note (i))	Pharmaceutical HK\$'000	Hotel HK\$'000	Electrical and mechanical HK\$'000 (restated)	Port services HK\$'000	Elevators and escalators HK\$'000	Sub-total HK\$'000 (restated)	Presses and mechanical equipment business HK\$'000 (restated)	Total operating segments HK\$'000
Segment revenue									
- external customers	1,265,157	1,408,930	34,756	251,344	-	-	2,960,187	785,983	3,746,170
Operating (loss) profit before interest Interest income	(9,033) 40,768	66,939 36,400	(19,682) 74	(123,059) 1,072	-	-	(84,835) 78,314	(89,081) 4,585	(173,916) 82,899
Impairment loss on property, plant and equipment	-	(62,590)	-	(11,085)	-	-	(73,675)	-	(73,675)
Impairment loss on intangible assets	-	(5,406)	-	-	-	-	(5,406)	-	(5,406)
Finance costs Share of net profit of associates and joint ventures accounted for	-	(5,368)	-	(14,115)	-	-	(19,483)	-	(19,483)
using the equity method	27,708	4,828	-	-	134,911	330,331	497,778	-	497,778
Profit (loss) before tax Tax (expense) credit	59,443 (894)	34,803 (28,476)	(19,608) 3,261	(147,187) 1,100	134,911 -	330,331 -	392,693 (25,009)	(84,496) 1,018	308,197 (23,991)
Segment results									
- profit (loss) for the year Non-controlling interests	58,549 (2,711)	6,327 (5,184)	(16,347)	(146,087) 25,214	134,911 -	330,331 (57,015)	367,684 (39,696)	(83,478) 28,601	284,206 (11,095)
Profit (loss) attributable to	EE 000	1.140	(10.047)	(400.070)	104.014	070.040	007 000	(FA 077)	070 444
owners of the Company	55,838	1,143	(16,347)	(120,873)	134,911	273,316	327,988	(54,877)	273,111
Segment results - profit (loss) for the year includes:									
Depreciation and amortisation	34,437	81,228	15,056	28,916	-	-	159,637	39,671	199,308

For the year ended 31 December 2021

4. SEGMENT INFORMATION (Continued)

Segment revenue and result (Continued)

	2021 HK\$'000	2020 HK\$'000
Reconciliation of profit for the year		
Total reportable segments	594,772	284,206
Corporate and others (note (ii))	(1,805)	17,517
Profit for the year	592,967	301,723

notes:

- (i) Revenue from supply of water, and heat and thermal power to external customers amounted to HK\$348,774,000 and HK\$1,304,902,000, respectively (2020: HK\$289,384,000 and HK\$975,773,000, respectively).
 - The above revenue included government supplemental income of HK\$341,313,000 (2020: HK\$125,595,000).
- (ii) These principally include (a) results of the Group's other non-core businesses which are not categorised as reportable segments; and (b) corporate level activities including central treasury management, administrative function and exchange gain or loss.

Segment assets and liabilities

			Continuing	operations					
	Utilities HK\$'000	Pharmaceutical HK\$'000	Hotel HK\$'000	Electrical and mechanical HK\$'000	Port services HK\$'000	Elevators and escalators HK\$'000	Total reportable segments HK\$'000	Corporate and others HK\$'000 (note)	Total HK\$'000
As at 31 December 2021 Segment assets	3,640,019	8,207,187	496,643	787,127	3,861,757	995,664	17,988,397	5,469,590	23,457,987
Segment liabilities	1,506,332	1,062,495	11,788	771,055	-		3,351,670	2,230,659	5,582,329
			Continuing	operations					
,				Electrical and		Elevators and	Total reportable	Corporate	
	Utilities	Pharmaceutical	Hotel	mechanical	Port services	escalators	segments	and others	Total
	HK\$'000	HK\$'000	HK\$'000	HK\$'000	HK\$'000	HK\$'000	HK\$'000	HK\$'000 (note)	HK\$'000
As at 31 December 2020									
Segment assets	3,592,261	7,783,359	488,016	2,586,671	3,661,120	864,221	18,975,648	4,903,760	23,879,408
Segment liabilities	1,584,073	971,092	5,269	1,979,238	-	-	4,539,672	2,298,955	6,838,627

note: The balances represent assets and liabilities relating to corporate and other non-core businesses which are not categorised as reportable segments and principally include the attributable cash and cash equivalents, time deposits with maturity over three months, entrusted deposits, financial assets at FVTPL, property, plant and equipment, investment properties, equity instruments at FVTOCI, finance lease receivables, certain investments accounted for using the equity method and bank borrowings.

For The Year Ended 31 December 2021

4. SEGMENT INFORMATION (Continued)

Other segment information

An analysis of the Group's revenue by geographical location of the operations of the relevant subsidiaries is as follows:

	2021 HK\$'000	2020 HK\$'000
		(restated)
The PRC	3,483,733	2,925,431
Hong Kong	57,224	34,756
Continuing operations	3,540,957	2,960,187
Presses and mechanical equipment business – the PRC	444,156	785,983
	3,985,113	3,746,170

The Group's non-current assets (excluding financial assets and deferred tax assets) by geographical location of the assets are detailed below:

	2021 HK\$'000	2020 HK\$'000
The PRC	10,234,570	10,153,584
Hong Kong	427,343	447,377
	10,661,913	10,600,961

5. OTHER INCOME

	2021 HK\$'000	2020 HK\$'000 (restated)
Continuing operations		
Interest income	270,346	190,430
Government grants	4,543	14,474
Dividend income from equity instruments at FVTOCI	6,136	2,103
Rental income, net of negligible outgoings	6,920	2,502
Sales of scrap materials	5,647	1,685
Finance lease interest income	8,893	5,334
Sundries	2,948	53,021
	305,433	269,549
OTHER GAINS AND LOSSES, NET		
	2021	2020

6.

	2021	2020
	HK\$'000	HK\$'000
		(restated)
Continuing operations		
Impairment loss on intangible assets (Note 18)	-	(5,406)
Impairment loss on property, plant and equipment (Note 14)	-	(73,675)
Net (loss) gain on disposal/written off of property, plant and equipment	(637)	435
Net exchange gains	22,516	45,968
(Allowance for) reversal of impairment losses (note):		
- trade receivables	(26,548)	(74,268)
- contract assets	(14,880)	18,510
- other receivables	590	13,355
Gain on disposal of a subsidiary (Note 8(b))	-	33,422
Decrease in fair value of investment properties (Note 16)	(2,422)	(12,261)
Net fair value gains on financial assets held for trading		
- listed	1,199	1,288
- unlisted	35,525	5,440
	15,343	(47,192)

note: Details of impairment assessment for the years ended 31 December 2021 and 2020 are set out in Note 43(b).

For The Year Ended 31 December 2021

7. FINANCE COSTS

	2021 HK\$'000	2020 HK\$'000
Continuing operations		
Interest expenses on bank borrowings	48,613	70,125
Interest expenses on amount due to a related company (Note 45(b))	-	363
Interest on lease liabilities	364	326
	48,977	70,814

8. DISPOSAL OF SUBSIDIARIES

(a) Disposal of subsidiaries of presses and mechanical equipment business – Tianjin Tianduan

On 26 August 2021, Tianjin Tai Kang Investment Co., Ltd. (天津泰康投資有限公司) ("Tianjin Tai Kang") entered into an equity transfer agreement with Tianjin Jinzhi State-owned Assets Capital Investment Operation Co., Ltd. (天津津智國有資本投資運營有限公司) ("Tianjin Jinzhi"), pursuant to which Tianjin Tai Kang agreed to sell and Tianjin Jinzhi agreed to acquire 78.45% equity interest in Tianjin Tianduan at a total cash consideration of RMB510,020,000 (equivalent to approximately HK\$614,482,000). As at 31 December 2021, the Group received approximately RMB153,006,000 (equivalent to approximately HK\$184,344,000) with the remainder of approximately RMB357,014,000 (equivalent to approximately HK\$430,138,000) included in the Group's other receivables (Note 26). As Tianjin Tianduan and its subsidiary represented a presses and mechanical equipment business in electrical and mechanical segment of the Group, the disposal constituted a discontinued operation of presses and mechanical equipment business. The comparative figures in the consolidated statement of profit or loss have been restated to re-present presses and mechanical equipment business as a discontinued operation.

The disposal was completed on 30 September 2021, on which date control of Tianjin Tianduan passed to Tianjin Jinzhi and the Group recognised a disposal gain of HK\$12,665,000.

8. DISPOSAL OF SUBSIDIARIES (Continued)

(a) Disposal of subsidiaries of presses and mechanical equipment business - Tianjin Tianduan (Continued)

	HK\$'000
Consideration	614,482
	· · · · · · · · · · · · · · · · · · ·
Analysis of assets and liabilities over which control was lost:	
Property, plant and equipment	273,062
Land use rights	103,650
Intangible assets	24,344
Deferred tax assets	2,921
Inventories	779,229
Contract assets	62,968
Trade receivables	228,564
Other receivables, deposits and prepayments	59,165
Restricted bank balances, bank deposits, bank balances and cash	417,999
Deferred tax liabilities	(16,268
Trade payables	(482,668
Other payables and accruals	(45,476
Contract liabilities	(730,064)
Current tax liabilities	(6,953)
Net assets disposed of	670,473
Gain on disposal of subsidiaries:	
Net assets disposed of	(670,473)
Consideration	614,482
Non-controlling interests	69,894
Transaction costs	(1,238)
Gain on disposal	12,665
3.3 3 2 2 2	.2,000
Net cash inflow arising on disposal:	
Cash and cash equivalents disposed of	(99,624)
Consideration received	184,344
	84,720

For The Year Ended 31 December 2021

8. DISPOSAL OF SUBSIDIARIES (Continued)

(a) Disposal of subsidiaries of presses and mechanical equipment business – Tianjin Tianduan (Continued)

The results from presses and mechanical equipment business, which had been presented as a discontinued operation in the consolidated statement of profit or loss, which have been restated to conform with the presentation requirements of HKFRS 5, were set out below:

	For the period	
	from 1 January	Year ended
	to 30 September	31 December
	2021	2020
	HK\$'000	HK\$'000
Revenue	444,156	785,983
Cost of sales	(380,879)	(634,940)
Cost of Sales	(360,679)	(034,940)
Gross profit	63,277	151,043
Other income	12,602	32,375
Other gains and losses, net	-	(101,744)
Selling and distribution expenses	(49,646)	(57,414)
General and administrative expenses	(42,768)	(46,644)
Other operating expenses	(38,005)	(62,112)
Loss before tax	(54,540)	(84,496)
Tax (expense) credit	(4,437)	1,018
Loss for the period/year	(58,977)	(83,478)
Attributable to:		
Owner of the Company	(36,982)	(54,877)
Non-controlling interests	(21,995)	(28,601)
	(58,977)	(83,478)
Loss for the period/year from		
presses and mechanical equipment business includes:	44=	00
Auditor's remuneration	117	92

During the nine-month period ended 30 September 2021, the presses and mechanical equipment business incurred net cash inflows of HK\$124,277,000 in operating activities, incurred net cash outflows of HK\$306,111,000 in investing activities and net cash outflows of HK\$45,783,000 in financing activities.

8. DISPOSAL OF SUBSIDIARIES (Continued)

(b) Disposal of a subsidiary - Heavenly Palace

On 18 June 2020, the Company entered into a conditional state-owned equity transfer agreement with Tianjin Food Group Co., Ltd. (天津食品集團有限公司) ("**Tianjin Food**"), a fellow subsidiary of Tsinlien, pursuant to which, the Company had conditionally agreed to sell the entire equity interest of Tianjin Heavenly Palace Winery Co., Ltd. ("**Heavenly Palace**") a direct wholly-owned subsidiary of the Company, to Tianjin Food at a cash consideration of RMB331,922,200 (equivalent to approximately HK\$389,226,000) (the "**Disposal**"). The consideration was determined with reference to the appraised net asset value of Heavenly Palace and the dividend receivable by the Company in an aggregate sum of RMB149,955,090 (equivalent to approximately HK\$172,959,000) payable by Heavenly Palace. As Heavenly Palace did not represent a major line of business or geographical area of operation, the Disposal did not constitute a discontinued operation.

The Disposal was completed on 27 October 2020 and the Group recognised a disposal gain of HK\$33,422,000 for the year ended 31 December 2020.

	HK\$'000
Consideration	389,226
Analysis of assets and liabilities over which control was lost:	
Property, plant and equipment	95
Investments accounted for using the equity method	26,696
Inventories	977
Amounts due from investments accounted for using the equity method	51,832
Trade receivables	3,850
Other receivables, deposits and prepayments	56,052
Cash and cash equivalents	227,470
Trade payables	(803)
Other payables and accruals	(11,141)
Dividend payables	(172,959)
Current tax liabilities	(27)
Net assets disposed of	182,042
Gain on disposal of a subsidiary:	(100.010)
Net assets disposed of	(182,042)
Dividend payables	(172,959)
Consideration	389,226
Transaction costs	(803)
Gain on disposal	33,422
Net cash inflow arising on Disposal:	(227,470)
Cash and cash equivalents disposed of	
Cash and cash equivalents disposed of Consideration received	389,226
·	, , ,

The impact of Heavenly Palace on the Group's results and cash flows during the year ended 31 December 2020 was not significant.

For The Year Ended 31 December 2021

9. TAX EXPENSE

	2021 HK\$'000	2020 HK\$'000 (restated)
Continuing operations Current taxation		
PRC Enterprise Income Tax ("EIT")	34,854	54,090
Under provision in prior years	22,071	31,080
Deferred taxation (Note 34)	(15,208)	(8,709)
	41,717	76,461

No provision for Hong Kong profits tax has been made as there was no estimated assessable profit derived from Hong Kong for both years.

The Group's PRC subsidiaries are subject to EIT at a rate of 25% except for certain PRC subsidiaries which are subject to a preferential EIT rate of 15% as they are qualified as High and New Technology Enterprises.

The tax expense of the Group's profit before tax differs from the theoretical amount that would arise using the applicable tax rate, being the weighted average of rates prevailing in the territories in which the Group's principal subsidiaries operate, as follows:

	2021	2020
	HK\$'000	HK\$'000
		(restated)
Continuing operations		
Profit before tax	680,996	461,662
Less: share of net profit of associates and joint ventures		
accounted for using the equity method	(555,655)	(505,760)
	125,341	(44,098)
Calculated at applicable tax rates	(1,900)	973
Income not subject to taxation	(71,573)	(45,236)
Expenses not deductible for taxation purposes	87,483	68,846
Underprovision in prior years	22,071	31,080
Tax losses not recognised	5,636	20,798
Tax expense	41,717	76,461

10. PROFIT FOR THE YEAR

	2021	2020
	HK\$'000	HK\$'000
		(restated)
Profit for the year from continuing operations is arrived at after charging:		
,		
Employees' benefits expense (including directors' emoluments) (Note 11)	576,208	510,949
Cost of inventories recognised as an expense	1,955,641	1,472,056
Depreciation		
- charged to cost of sales	128,564	116,179
 charged to administrative expenses 	55,364	53,780
- charged to selling expenses	1,128	558
 charged to other operating expenses 	560	387
Depreciation of land use rights	6,549	4,905
Amortisation of intangible assets	263	2,939
Short-term lease expenses on		
 plants, pipelines and networks 	27,187	35,480
 land and buildings 	9,903	9,793
Auditor's remuneration	10,671	11,261
Research and development costs charged to other operating expenses	157,327	106,431

Where government grants, including the Coronavirus Disease 2019 (the "Coronavirus") related grants, as part of profit or loss, presented consistently by deducting them in reporting the related expenses, rather than separately or under other income in Note 5.

For the year ended 31 December 2021, Coronavirus related government grants amounting to HK\$400,000 for subsidising the restaurant operation of the Group's hotel have been offset against administrative expenses. For the year ended 31 December 2020, Coronavirus related government grants amounted to HK\$6,925,000 have been offset against employees' benefits expense.

11. EMPLOYEES' BENEFITS EXPENSE

	2021	2020
	HK\$'000	HK\$'000
		(restated)
Wages, salaries, bonus and social security costs recognised		
under continuing operations	576,208	510,949

For The Year Ended 31 December 2021

11. EMPLOYEES' BENEFITS EXPENSE (Continued)

(a) Emoluments of directors and chief executive

The emoluments paid or payable to each of the directors (including the chief executive) disclosed pursuant to the Listing Rules and the Companies Ordinance are as follows:

For the year ended 31 December 2021

		Salaries		Retirement	Share-based	
		and other	Discretionary	scheme	payment	
Name of director	Fees	benefits (i)	bonuses	contributions	expense	Total
	HK\$'000	HK\$'000	HK\$'000	HK\$'000	HK\$'000	HK\$'000
Executive Directors:						
Zhang Bingjun	-	-	-	-	-	-
Li Xiaoguang	-	1,041	914	-	-	1,955
Zhuang Qifei (ii)	-	-	-	-	-	-
Chen Yanhua (ii), (iii)	-	-	-	-	-	-
Non-Executive Directors:						
Cui Xiaofei (ii), (iv)	_	_	_	_	_	_
Cheung Wing Yui, Edward	318	60	-	-	-	378
Independent Non-Executive Directors:						
Cheng Hon Kwan	382	60	-	-	-	442
Mak Kwai Wing, Alexander	382	60	-	-	-	442
Ng Yi Kum, Estella	382	60	-	-	-	442
Wong Shiu Hoi, Peter	382	60	-	-	-	442
Loke Yu	382	60	-	-	-	442
	2,228	1,401	914	-	-	4,543

11. EMPLOYEES' BENEFITS EXPENSE (Continued)

(a) Emoluments of directors and chief executive (Continued)

For the year ended 31 December 2020

		Salaries	D: ::	Retirement	Share-based	
	_	and other	Discretionary	scheme	payment	
Name of director	Fees	benefits ()	bonuses	contributions	expense	Total
	HK\$'000	HK\$'000	HK\$'000	HK\$'000	HK\$'000	HK\$'000
Executive Directors:						
Zhang Bingjun (1), (v)						
Chen Yanhua ®	_	-	_	_	_	_
	_	- 1 100	250	_	_	1 000
Li Xiaoguang	-	1,136	850	_	_	1,986
Zhuang Qifei (ii)	-	-	-	-	-	-
Cui Xiaofei (ii)	-	-	-	_	_	-
Wang Zhiyong (ii), (vi)	-	-	-	-	-	-
Non-Executive Directors:						
Cheung Wing Yui, Edward	318	60	_	_	_	378
Chan Ching Har, Eliza (vii)	93	-	-	-	-	93
Independent Non-Executive Directors:						
Cheng Hon Kwan	382	60	_	_	_	442
Mak Kwai Wing, Alexander	382	60	_	_	_	442
Ng Yi Kum, Estella	382	60	_	_	_	442
Wong Shiu Hoi, Peter	382	60	_	_	_	442
Loke Yu	382	60	-	-	-	442
	2,321	1,496	850	-	-	4,667

⁽i) Other benefits include allowance, insurance premium, leave pay and gratuity on retirement.

⁽ii) During the years ended 31 December 2021 and 2020, the director's emoluments were borne by respective intermediate shareholders.

⁽iii) Resigned on 22 December 2021.

⁽iv) Re-designated as non-executive director on 22 December 2021.

⁽v) Appointed on 17 October 2020.

⁽vi) Resigned on 16 October 2020.

⁽vii) Resigned on 15 April 2020.

⁽viii) The executive directors' emoluments shown above were for their services in connection with the management of the affairs of the Company.

⁽ix) The emoluments of non-executive directors and independent non-executive directors shown above were for their services as directors of the Company.

⁽x) There was no compensation for loss of office and/or inducement for joining the Group paid/payable to the directors of the Company in respect of the years ended 31 December 2021 and 2020.

⁽xi) There was no arrangement under which a director or the chief executive waived or agreed to waive any remuneration during the year.

For The Year Ended 31 December 2021

11. EMPLOYEES' BENEFITS EXPENSE (Continued)

(b) Five highest paid individuals

The five highest paid individuals of the Group include one director (2020: one director), and his emolument is shown in Note 11(a) above. The emoluments of the remaining four (2020: four) individuals with the highest emoluments were as follows:

	2021	2020
	HK\$'000	HK\$'000
Salaries and other benefits	3,495	3,812
Discretionary bonuses	679	597
Retirement scheme contributions	72	116
	4,246	4,525

The emoluments of the four (2020: four) highest paid individuals who are not the directors of the Company fell within the following bands:

	2021	2020
Emolument bands (HK\$)		
500,000 - 1,000,000	2	2
1,000,001 – 1,500,000	1	1
1,500,001 – 2,000,000	1	1
	4	4

(c) Emoluments of senior management

Other than the emoluments of directors disclosed in Note 11(a), the aggregate emoluments of senior management of the Group are as follows:

	2021	2020
	HK\$'000	HK\$'000
Salaries and other benefits	2,274	2,274
Discretionary bonuses	484	482
Retirement scheme contributions	36	36
	2,794	2,792

11. EMPLOYEES' BENEFITS EXPENSE (Continued)

(c) Emoluments of senior management (Continued)

The emoluments of the senior management fell within the following bands:

	2021	2020
Emolument bands (HK\$)		
1,000,001 – 2,000,000	2	2

12. DIVIDENDS

	2021	2020
	HK\$'000	HK\$'000
Dividends recognised as distribution during the year		
- 2021 interim dividend, paid - HK3.45 cents per ordinary share		
(2020: HK3.00 cents per ordinary share)	37,011	32,183
- 2020 final dividend, paid - HK4.78 cents per ordinary share		
(2019: HK4.78 cents per ordinary share)	51,278	51,278
	88,289	83,461

A final dividend of HK5.50 cents (2020: HK4.78 cents) per ordinary share for the year ended 31 December 2021, amounting to HK\$59,002,000 (2020: HK\$51,278,400), has been proposed by the board of directors of the Company and will be subject to the approval by the shareholders at the forthcoming annual general meeting.

13. EARNINGS PER SHARE

For continuing operations and presses and mechanical equipment business

The calculation of the basic and diluted earnings per share from continuing operations and presses and mechanical equipment business attributable to owners of the Company is based on the following data:

Earnings

	2021	2020
	HK\$'000	HK\$'000
Profit attributable to owners of the Company		
for the purpose of basic and diluted earnings per share		
- from continuing operations and		
presses and mechanical equipment business	470,379	294,478

For The Year Ended 31 December 2021

13. EARNINGS PER SHARE (Continued)

For continuing operations and presses and mechanical equipment business (Continued)

Number of shares

	2021	2020
	Thousand	Thousand
Number of ordinary shares for the purpose of		
basic and diluted earnings per share	1,072,770	1,072,770

For continuing operations

The calculation of the basic and diluted earnings per share from continuing operations attributable to owners of the Company is based on the following data:

Earnings

	2021 HK\$'000	2020 HK\$'000 (restated)
Profit attributable to owners of the Company for the purpose of basic and diluted earnings per share – from continuing operations	496,882	349,355

Number of shares

	2021	2020
	Thousand	Thousand
Number of ordinary shares for the purpose of		
basic and diluted earnings per share	1,072,770	1,072,770

For the year ended 31 December 2021

13. EARNINGS PER SHARE (Continued)

For presses and mechanical equipment business

Basic and diluted loss per share for presses and mechanical equipment business is HK2.47 cents per share (2020: HK5.12 cents per share). The calculation of the basic and diluted loss per share from presses and mechanical equipment business attributable to owners of the Company is based on the following data:

Loss

	2021 HK\$'000	2020 HK\$'000 (restated)
Loss attributable to owners of the Company for the purpose of basic and diluted loss per share – from presses and mechanical equipment business	26,503	54,877

Number of shares

	2021	2020
	Thousand	Thousand
Number of ordinary shares for the purpose of		
basic and diluted loss per share	1,072,770	1,072,770

The computation of the above diluted earnings/loss per share does not assume the exercise of the share options issued by an investment accounted for using the equity method of the Group because the exercise price of those share options were higher than the average market price of shares of an investment accounted for using the equity method of the Group for both years.

Notes to the Consolidated Financial Statements For The Year Ended 31 December 2021

14. PROPERTY, PLANT AND EQUIPMENT

	Buildings HK\$'000	Leased properties HK\$'000	Plant and machinery HK\$'000	Leasehold improvements, furniture and equipment HK\$'000	Motor vehicles HK\$'000	Construction in progress HK\$'000	Others HK\$'000	Total HK\$'000
COST								
At 1 January 2021	2,851,354	39,592	2,462,198	171,936	26,177	127,500	7,392	5,686,149
Exchange differences	71,440	346	67,245	3,853	577	4,923	253	148,637
Additions	6,578	552	69,642	4,941	38	111,338	1,050	194,139
Transfers	16,730	-	14,137	-	-	(30,867)	-	-
Disposals/write off	(3,226)	-	(32,686)	(1,998)	(4,208)	-	(84)	(42,202)
Disposal of subsidiaries (Note 8(a))	(299,996)	-	(236,343)	(229)	(601)	-	(178)	(537,347)
At 31 December 2021	2,642,880	40,490	2,344,193	178,503	21,983	212,894	8,433	5,449,376
ACCUMULATED DEPRECIATION								
AND IMPAIRMENT								
At 1 January 2021	985,850	18,698	1,619,547	135,581	20,802	24,595	1,331	2,806,404
Exchange differences	25,123	87	40,483	2,949	425	722	3,934	73,723
Charge for the year	86,221	8,590	110,474	6,691	38	-	2,538	214,552
Disposals/write off	-	-	(29,417)	(1,937)	(3,613)	-	(79)	(35,046)
Disposal of subsidiaries (Note 8(a))	(99,319)	-	(162,173)	(1,519)	(1,020)	-	(254)	(264,285)
At 31 December 2021	997,875	27,375	1,578,914	141,765	16,632	25,317	7,470	2,795,348
CARRYING VALUE At 31 December 2021	1,645,005	13,115	765,279	36,738	5,351	187,577	963	2,654,028
COST								
At 1 January 2020	2,685,739	24,367	2,272,086	159,534	26,084	77,802	5,215	5,250,827
Exchange differences	156,183	709	143,237	7,906	1,395	7,354	474	317,258
Additions	2,117	14,516	53,687	10,890	409	55,507	-	137,126
Transfers	3,187	-	6,449	639	99	(13,163)	2,789	-
Disposals/write off	_	_	(13,261)	(7,114)	(1,374)	_	(295)	(22,044)
Disposal of a subsidiary (Note 8(b))	-	_	-	_	(436)	-	(791)	(1,227)
Addition arising from capital reduction of								
an associate	-	-	-	81	-	-	-	81
Transferred from investment properties								
(Note 16)	4,128	-	_	-		-		4,128
At 31 December 2020	2,851,354	39,592	2,462,198	171,936	26,177	127,500	7,392	5,686,149
ACCUMULATED DEPRECIATION								
AND IMPAIRMENT	707.000	0.543	1 107 050	10: 075	10.000	00.110		0.004.402
At 1 January 2020	787,926	9,517	1,427,658	121,675	19,689	23,113	1,831	2,391,409
Exchange differences	51,132	133	93,874	6,052	1,056	1,482	123	153,852
Charge for the year	90,874	9,048	92,170	13,945	1,748	-	283	208,068
Impairment loss recognised (Note 6) Disposals/write off	55,918	-	17,305	452 (6.543)	/1 Q/E)	_	(120)	73,675
Disposal of a subsidiary (Note 8(b))	-	-	(11,460)	(6,543)	(1,345) (346)	-	(786)	(19,468) (1,132)
At 31 December 2020	985,850	18,698	1,619,547	135,581	20,802	24,595	1,331	2,806,404
CARRYING VALUE								
At 31 December 2020	1,865,504	20,894	842,651	36,355	5,375	102,905	6,061	2,879,745
7.K G I DOUGHIBOI EUEU	1,000,007	20,007	072,001	00,000	0,010	102,000	0,001	2,010,170

For the year ended 31 December 202

14. PROPERTY, PLANT AND EQUIPMENT (Continued)

notes:

(a) Depreciation of property, plant and equipment is calculated using the straight-line method to allocate their costs to their residual values over their estimated useful lives, as follows:

Buildings 10 – 40 years

Leased properties Over the lease term

Plant and machinery 3 – 25 years

Leasehold improvements, furniture and equipment 3 – 10 years

Motor vehicles 5 – 12 years

Others 5 – 10 years

(b) As at 31 December 2021, buildings with a carrying amount of approximately HK\$340 million (2020: HK\$338 million) have been pledged to secure banking borrowings.

(c) The Group as lessee

Right-of-use assets (included in property, plant and equipment)

		Leased properties HK\$'000
As at 31 December 2021		
Carrying amount		13,115
As at 31 December 2020		
Carrying amount		20,894
For the year ended 31 December 2021 Depreciation charged		8,590
For the year ended 31 December 2020 Depreciation charged		9,048
	2021 HK\$'000	2020 HK\$'000
Total cash outflows for leases	44,486	54,180
Additions to right-of-use-assets	552	14,516

For The Year Ended 31 December 2021

14. PROPERTY, PLANT AND EQUIPMENT (Continued)

notes: (Continued)

(c) The Group as lessee (Continued)

For both years, the Group leases various offices and a warehouse for its operations in Hong Kong and the PRC. Lease contracts are entered into for fixed term of 2 to 10 years. Lease terms are negotiated on an individual basis and contain a wide range of different terms and conditions. In determining the lease term and assessing the length of the non-cancellable period, the Group applies the definition of a contract and determines the period for which the contract is enforceable.

As at 31 December 2021, included in the leased properties of property, plant and equipment are i.) offices of HK\$4,638,000 (2020: HK\$11,482,000); and ii.) a warehouse of HK\$8,477,000 (2020: HK\$9,412,000).

In addition, lease liabilities of HK\$552,000 (2020: HK\$14,516,000) are recognised with related right-of-use assets of HK\$552,000 (2020: HK\$14,516,000) during the year ended 31 December 2021.

As at 31 December 2021, the carrying amount of right-of-use assets and lease liabilities were HK\$13,115,000 (2020: HK\$20,894,000) and HK\$13,409,000 (2020: HK\$19,644,000), respectively. The lease agreements do not impose any covenants other than the security interests in the leased assets that are held by the lessor. Leased assets may not be used as security for borrowing purposes.

- (d) As the performance of the hotel operation of the Group has been improved and is expected to cease loss-making in next few years, the directors of the Company opined that there is no indication of impairment on its non-current assets, including building and land use right set out in Notes 14 and 15, respectively.
- (e) Details of impairment assessment of certain property, plant and equipment for both years are set out in Note 21.

15. LAND USE RIGHTS

The Group's interests in land use rights represent prepaid lease payments related to leases of between 10 to 50 years in the PRC. The leasehold land of the Group is situated in Hong Kong with a long lease.

As at 31 December 2021, land use rights with a carrying amount of approximately HK\$69 million (2020: HK\$68 million) have been pledged to secure banking borrowings granted to the Group.

During the year ended 31 December 2021, the Group disposed of land use rights with a carrying value of HK\$103,650,000 upon disposal of subsidiaries. Further details are set out in Note 8(a).

The Group as lessee

Right-of-use assets (included in land use rights)

	Leasehold	Land	
	land	use rights	Total
	HK\$'000	HK\$'000	HK\$'000
As at 31 December 2021			
Carrying amount	261,024	263,312	524,336
As at 31 December 2020			
Carrying amount	261,321	366,127	627,448
For the year ended 31 December 2021			
Depreciation charged	297	8,266	8,563
For the year ended 31 December 2020			
Depreciation charged	297	7,116	7,413

16. INVESTMENT PROPERTIES

	HK\$ 000
FAIR VALUE	
At 1 January 2020	239,487
Transfer to property, plant and equipment (Note 14)	(4,128)
Decrease in fair value recognised in profit or loss (Note 6)	(12,261)
Exchange differences	14,444
At 31 December 2020	237,542
Decrease in fair value recognised in profit or loss (Note 6)	(2,422)
Exchange differences	6,934
At 31 December 2021	242,054

HK¢'000

For The Year Ended 31 December 2021

16. INVESTMENT PROPERTIES (Continued)

notes:

- (a) The investment properties represent land and buildings in the PRC.
- (b) All of the Group's property interests held to earn rentals and/or for capital appreciation purposes are measured using the fair value model and are classified and accounted for as investment properties.
- (c) During the year ended 31 December 2020, certain property in Tianjin with an aggregate fair value amount of HK\$4,128,000 were transferred from investment properties to property, plant and equipment due to the commencement of owner-occupation. There was no material difference between the carrying amount and the fair value of such property as at date of transfer.
- (d) The fair values as at 31 December 2021 and 2020 have been arrived at based on a valuation carried out by Vigers Appraisal and Consulting Limited ("Vigers"), an independent professional valuer not connected with the Group. The valuation was determined either on the basis of capitalisation of net rental income derived from existing tenancies or by reference to comparable market transactions. There has been no change from the valuation technique used in the prior year.
- (e) In estimating the fair value of the properties, the highest and best use of the properties is their current use.
- (f) Following are the key inputs used in valuing the investment properties:

Description	Fair value hierarchy	Fair va 31 Dec 2021 HK\$'000		Valuation techniques	Key unobservable inputs	Range	Relationship of unobservable input to fair value
Property 1 in Tianjin	Level 3	112,103	119,597	Income method - Direct capitalisation approach	Capitalisation rate; annual unit rent in RMB and selling price per square meter in RMB	5% – 5.5%; 331.07 and 8,108 (2020: 4.3% – 5.3%; 367.9 and 8,800)	The higher the capitalisation rate, the lower the fair value; the higher the annual unit rent, the higher the fair value; and the higher the selling price per square meter, the higher the fair value
Property 2 in Tianjin	Level 3	70,049	65,677	Market comparable approach	Selling price per square meter in RMB	5,907 - 6,126 (2020: 5,688 - 5,822)	The higher the selling price per square meter, the higher the fair value
Property 3 in Tianjin	Level 3	59,902	52,268	Income method - Direct capitalisation approach	Capitalisation rate; annual unit rent in RMB and selling price per square meter in RMB	5% – 5.5%, 246.98 and 3,235 (2020: 4% – 4.5%, 245 and 2,000)	The higher the capitalisation rate, the lower the fair value; the higher the annual unit rent, the higher the fair value; and the higher the selling price per square meter, the higher the fair value
		242,054	237,542				

There were no transfers into or out of Level 3 in both years.

17. INVESTMENTS ACCOUNTED FOR USING THE EQUITY METHOD

	2021 HK\$'000	2020 HK\$'000
The Group's interests in associates and joint ventures		
 Listed shares in Hong Kong 		
– Tianjin Port	3,861,757	3,661,120
 Unlisted shares in the PRC 		
- Otis China	995,664	864,221
- Research Institute	868,614	875,736
– TEDA Power	1,425,533	1,353,370
- Others	86,704	77,790
	7,238,272	6,832,237
Market value of listed shares		
- Tianjin Port	801,772	814,703

Share of associates' and joint ventures' taxation for the year ended 31 December 2021 of HK\$197,469,000 (2020: HK\$130,020,000) is included in the consolidated statement of profit or loss as share of net profit of associates and joint ventures accounted for using the equity method. Impairment loss of approximately HK\$300,000,000 was recognised on an investment accounted for using the equity method – Tianjin Port in prior years. Particulars regarding impairment testing on an investment accounted for using the equity method is disclosed in Note 21(a).

Details of principal associates which in the opinion of the directors of the Company materially affect the results and/ or net assets of the Group as at 31 December 2021 are set out in Note 47.

Summarised financial information of material associates

Summarised financial information in respect of each of the Group's material associates is set out below. The summarised financial information of associates are prepared in accordance with HKFRSs.

All of these associates are accounted for using the equity method in these consolidated financial statements.

	Tianjin Port		Otis China		Research Institute		TEDA Power	
	At	At	At	At	At	At	At	At
	31 December	31 December	31 December	31 December				
	2021	2020	2021	2020	2021	2020	2021	2020
	HK\$'000	HK\$'000	HK\$'000	HK\$'000	HK\$'000	HK\$'000	HK\$'000	HK\$'000
Current assets	12,268,385	12,496,876	17,692,195	20,392,212	1,226,819	1,357,514	2,334,870	2,180,978
Non-current assets	34,051,467	35,154,273	3,548,540	2,166,458	2,469,776	2,030,837	1,586,946	1,472,057
Current liabilities	(10,062,844)	(10,615,225)	(15,995,068)	(18,090,545)	(660,630)	(560,365)	(721,308)	(612,141)
Non-current liabilities	(5,721,752)	(7,959,795)	(23,764)	(22,583)	(393,748)	(210,485)	(202,100)	(195,731)

17. INVESTMENTS ACCOUNTED FOR USING THE EQUITY METHOD (Continued)

Summarised financial information of material associates (Continued)

	Tianjin Port		Otis China		Research Institute		TEDA Power	
	Year ended	Year ended	Year ended	Year ended	Year ended	Year ended	Year ended	Year ended
	31 December	31 December	31 December	31 December	31 December	31 December	31 December	31 December
	2021	2020	2021	2020	2021	2020	2021	2020
	HK\$'000	HK\$'000	HK\$'000	HK\$'000	HK\$'000	HK\$'000	HK\$'000	HK\$'000
Revenue	17,360,010	15,492,831	26,935,127	20,594,715	838,970	904,679	2,488,097	2,135,215
Profit (loss) for the year, attributable to								
owners of the associate	922,167	642,434	1,785,673	1,651,655	(146,849)	(21,209)	90,556	58,841
Other comprehensive income for the								
year, attributable to owners of the								
associate	287,541	813,759	134,450	346,748	72,053	150,963	85,320	172,750
Total comprehensive income								
(expenses) for the year, attributable								
to owners of the associate	1,209,708	1,456,193	1,920,123	1,998,403	(74,796)	129,754	175,876	231,591
Dividends received from associates								
during the year	53,402	32,584	252,582	281,865	-	-	10,657	-

Reconciliation of the above summarised financial information to the carrying amount of the investments accounted for using the equity method recognised in the consolidated financial statements:

	Tianjin Port		Otis China		Research Institute		TEDA Power	
	At	At	At	At	At	At	At	At
	31 December	31 December	31 December	31 December	31 December	31 December	31 December	31 December
	2021	2020	2021	2020	2021	2020	2021	2020
	HK\$'000	HK\$'000	HK\$'000	HK\$'000	HK\$'000	HK\$'000	HK\$'000	HK\$'000
Equity attributable to owners of								
the associate	14,444,590	13,489,177	4,975,186	4,317,973	2,481,324	2,501,674	2,998,408	2,845,163
Proportion of the Group's ownership								
interest in the associate	3,033,364	2,832,727	995,037	863,595	868,463	875,586	1,411,950	1,339,787
Goodwill	820,729	820,729	-	_	-	-	-	-
Other adjustments	7,664	7,664	627	626	151	150	13,583	13,583
Carrying amount of the Group's interest								
in the associate	3,861,757	3,661,120	995,664	864,221	868,614	875,736	1,425,533	1,353,370

For the year ended 31 December 2021

17. INVESTMENTS ACCOUNTED FOR USING THE EQUITY METHOD (Continued)

Aggregate information of associates and joint ventures that are not individually material

	Year ended 31 December 2021 HK\$'000	Year ended 31 December 2020 HK\$'000
The Group's share of profit	13,618	20,233
The Group's share of other comprehensive income	2,380	10,522
The Group's share of total comprehensive income	15,998	30,755
Aggregate carrying amount of the Group's interests in these investments	86,704	77,790
Dividends received from associates and joint ventures	7,084	8,139

The Group has discontinued recognition of its share of losses of an investment accounted for using the equity method, which was disposed of upon the disposal of Heavenly Palace in 2020 as detailed in Note 8(b). The amounts of cumulative unrecognised share of losses the period from 1 January 2020 to 27 October 2020 are as follows:

	HK\$'000
The unween wined anymous above of quality of	
The unrecognised owner's share of profit of an investment accounted for using the equity method for the period	13,633
Cumulative unrecognised owner's share of losses of	
an investment accounted for using the equity method	(262,593)

For The Year Ended 31 December 2021

18. INTANGIBLE ASSETS

	Development costs HK\$'000 (note (i))	Patents HK\$'000 (note (ii))	Technical know-how HK\$'000 (note (iii))	Total HK\$'000
COST	00.004	000.404	40.077	070 700
At 1 January 2020	32,381	226,104	12,277	270,762
Addition Transfer	_	12,373	13,903 (12,373)	13,903
Exchange differences	2,075	7,353	(12,373) 872	10,300
Exchange differences	2,013	7,000	012	10,000
At 31 December 2020	34,456	245,830	14,679	294,965
Addition	-		9,452	9,452
Exchange differences	498	13,228	213	13,939
Disposal of subsidiaries (Note 8(a))	(34,954)	(140,083)	(24,344)	(199,381)
At 31 December 2021	_	118,975		118,975
At 01 December 2021		110,373		110,373
AMORTISATION AND IMPAIRMENT				
At 1 January 2020	32,381	221,170	7,365	260,916
Transfer	_	7,424	(7,424)	_
Exchange differences	2,075	7,225	59	9,359
Charge for the year	_	2,939	_	2,939
Impairment (Note 6)		5,406	_	5,406
At 31 December 2020	24.456	044.164		070 600
Exchange differences	34,456 498	244,164 13,183	_	278,620 13,681
Charge for the year	490	263	_	263
Disposal of subsidiaries (Note 8(a))	(34,954)	(140,083)	_	(175,037)
Disposar of substatation (Note S(a))	(01,001)	(1-10,000)		(170,001)
At 31 December 2021	-	117,527	-	117,527
CARRYING VALUE				
At 31 December 2021	-	1,448	-	1,448
			,	,
At 31 December 2020	_	1,666	14,679	16,345

notes:

- (i) Development costs represented costs incurred by the Group for the design and development of new production systems under the electrical and mechanical segment.
- (ii) Patents were acquired and received by the Group through the acquisitions of subsidiaries and in the form of return of capital from an associate in prior years.
- (iii) Technical know-how of the pharmaceutical segment was acquired separately and would be amortised over their expected useful lives when it is available for use.
- (iv) Details of impairment assessment of certain intangible assets for the year ended 31 December 2020 are set out in Note 21.

The following useful lives are used in the calculation of amortisation from the date at which the asset is ready for use:

Development costs Patents 3 years 10 to 11 years

2020

17,349

1,859,691

2021

19. EQUITY INSTRUMENTS AT FAIR VALUE THROUGH OTHER COMPREHENSIVE INCOME

	notes	HK\$'000	HK\$'000
Equity securities			
Listed, at market value	(i)	108,439	87,882
Unlisted	(ii)	1,751,252	1,703,873
		1,859,691	1,791,755
			HK\$'000
At 1 January 2020			1,683,058
Addition			844
Exchange differences			103,880
Change in fair value			3,973
At 31 December 2020			1,791,755
Exchange differences			50,587

notes:

Change in fair value

At 31 December 2021

- (i) The listed securities mainly represent the Group's 4.07% (2020: 4.07%) equity interest in Binhai Investment Company Limited ("Binhai Investment") which is listed on the Main Board of the Stock Exchange.
 - As at 31 December 2021, the market value of the Group's equity interest in Binhai Investment was HK\$87,043,000 (2020: HK\$65,558,000) and the unrealised fair value gain of HK\$21,485,000 (2020: loss of HK\$14,875,000) was recognised in other comprehensive income.
- (ii) The unlisted equity securities mainly represented the Group's 12.15% (2020: 12.15%) equity interest in Tasly Holding Group Co., Ltd. (天士力控股集團有限公司) ("Tasly Holding"). Tasly Holding is a conglomerate in the PRC and is mainly holding Tasly Pharmaceutical Group Co., Ltd., which is listed on the Shanghai Stock Exchange and is principally engaged in research and development, manufacturing and distribution of pharmaceutical products in the PRC.

Other unlisted equity securities are principally equity investments in certain entities established and operated in the PRC. They are mainly denominated in Renminbi. The unlisted equity instruments are measured at FVTOCI and details of fair value measurements are disclosed in Note 43.

For The Year Ended 31 December 2021

20. FINANCE LEASE RECEIVABLES

The Group entered into finance lease arrangements as a lessor for machinery. The terms of finance leases entered into usually range from 3 to 4 years (2020: from 2 to 3 years). All interest rates inherent in the leases are fixed at the contract date over the lease terms.

The majority of lease contracts are with guaranteed residual values. There was no unguaranteed residual value of leased assets and no contingent rent arrangement that needed to be recognised in both periods.

During the year ended 31 December 2020, the Group has recognised finance lease receivables upon the completion of capital reduction of an associate and the associate became a subsidiary of the Group. As at 31 December 2021, finance lease receivables amounted to HK\$219,194,000 (2020: HK\$124,840,000), net of allowance for credit losses of HK\$855,000 (2020: HK\$457,000).

		Present value		Present value
	Minimum	of minimum	Minimum	of minimum
	lease	lease	lease	lease
	payments	payments	payments	payments
	2021	2021	2020	2020
	HK\$'000	HK\$'000	HK\$'000	HK\$'000
Finance lease receivables comprise:				
Within one year	99,051	97,372	36,445	35,567
More than one year but not more than	,,,,,,,,,,,,,,,,,,,,,,,,,,,,,,,,,,,,,,,	,	,	,
two years	_	_	95,897	89,273
More than two years	140,593	121,822	· –	
Gross investment in the lease	239,644	219,194	132,342	124,840
Less: unearned finance income	(20,450)		(7,502)	
Present value of minimum lease payment				
receivables	219,194	219,194	124,840	124,840
Analysed as:				
Current		97,372		35,567
Non-current		121,822		89,273
		219,194		124,840

Interest rates implicit in the above finance leases ranging from 4.8% to 5.5% per annum (2020: from 4.8% to 6%) per annum.

The Group is not exposed to foreign currency risk as a result of the lease arrangements, as all leases are denominated in the functional currency of the group entity.

Finance lease receivables are secured over the machinery leased and certain finance lease receivables are guaranteed by related parties of customers. As at 31 December 2021, finance lease receivables amounting to HK\$97,372,000 (2020: HK\$89,273,000) are due from related parties.

Details of impairment assessment are set out in Note 43.

For the year ended 31 December 2021

21. IMPAIRMENT TESTING ON CERTAIN PROPERTY, PLANT AND EQUIPMENT, LAND USE RIGHTS, INTANGIBLE ASSETS AND AN INVESTMENT ACCOUNTED FOR USING THE EQUITY METHOD

(a) Due to the fact that the carrying value of the Group's interest in Tianjin Port exceeded its market value of HK\$801,772,000 (2020: HK\$814,703,000) at the end of the reporting period, the management of the Group has performed an impairment testing with the basis of the recoverable amount and major underlying assumptions summarised below.

As at 31 December 2021, the recoverable amount of the interest in Tianjin Port, was determined from value in use calculation. The calculation uses discounted cash flows which require the estimation of key assumptions and inputs including discount rates, growth rate and expected dividend income. The cash flows of the expected dividend income are extrapolated using a steady 3.9% (2020: 2.9%) per annum growth rate with a discount rate of 5.5% (2020: 4.4%) per annum. Such estimation is based on the historical actual dividend received and the management's expectations of the maintainable dividend income taking into consideration of both internal factors and external market environment.

The management of the Group did not consider necessary to recognise further impairment loss on the interest in Tianjin Port based on the aforesaid assessment for both years.

(b) As at 31 December 2021, the management of the Group conducted an impairment assessment on the non-current assets (including property, plant and equipment and land use rights) of Tianjin Tianfa Heavy Machinery & Hydro Power Equipment Manufacture Co., Ltd. (天津市天發重型水電設備製造有限公司) ("Tianfa Equipment") in the electrical and mechanical segment.

As at 31 December 2021, the carrying amounts of the property, plant and equipment and land use rights of Tianfa Equipment are HK\$350,505,000 (2020: HK\$367,677,000) and HK\$68,836,000 (2020: HK\$68,455,000), respectively.

The estimated recoverable amounts of the non-current assets of Tianfa Equipment are measured at fair value less cost of disposal which is mainly based on the valuation of the building and land under Level 3 hierarchy using replacement cost approach by management of the Group. As at 31 December 2021, the estimated recoverable amounts are higher than the carrying amounts of these non-current assets, no further impairment was made. As at 31 December 2020, the recoverable amount is lower than the carrying amount of the property, plant and equipment and an impairment loss of HK\$11,085,000 was recognised.

(c) As at 31 December 2021, based on the operating results of the pharmaceutical segment, the directors of the Company considered that there is no indication of further impairment on the non-current assets of the pharmaceutical segment. As at 31 December 2020, the management of the Group conducted an impairment assessment on the non-current assets (including property, plant and equipment and intangible assets) of a loss-making subsidiary in the pharmaceutical segment.

As at 31 December 2020, the carrying amounts of the property, plant and equipment and intangible assets of the loss-making subsidiary were HK\$189,558,000 and nil, respectively.

For The Year Ended 31 December 2021

21. IMPAIRMENT TESTING ON CERTAIN PROPERTY, PLANT AND EQUIPMENT, LAND USE RIGHTS, INTANGIBLE ASSETS AND AN INVESTMENT ACCOUNTED FOR USING THE EQUITY METHOD (Continued)

(c) (Continued)

The estimated recoverable amounts of the non-current assets of the loss-making subsidiary were measured at fair value less cost of disposal which is mainly based on the valuation of the non-current assets under Level 3 hierarchy using replacement cost approach by management of the Group. As at 31 December 2020, the estimated recoverable amounts were lower than the carrying amounts of the property, plant and equipment and intangible assets, impairment losses of HK\$62,590,000 and HK\$5,406,000 were recognised for the property, plant and equipment and intangible assets, respectively.

22. INVENTORIES

	2021	2020
	HK\$'000	HK\$'000
Raw materials	191,201	195,172
Work in progress	98,595	434,103
Finished goods	149,902	398,707
Consumable stocks	4,641	3,598
	444,339	1,031,580

23. AMOUNTS DUE FROM INVESTMENTS ACCOUNTED FOR USING THE EQUITY METHOD/ULTIMATE HOLDING COMPANY

			٨٠	Maximum amount	
			At 1 January	outstanding during the year	
	2021	2020	2020	2021	2020
	HK\$'000	HK\$'000	HK\$'000	HK\$'000	HK\$'000
Amounts due from investments accounted for					
using the equity method	14,602	12,715	56,872	14,602	56,872
Amounts due from ultimate holding company	181	235	299	235	299

The balances are unsecured, interest-free and have no fixed repayment term and are mainly denominated in Renminbi.

24. AMOUNTS DUE FROM (TO) RELATED COMPANIES

				Maximum	amount
			At	outstandir	ng during
			1 January	the y	ear
	2021	2020	2020	2021	2020
	HK\$'000	HK\$'000	HK\$'000	HK\$'000	HK\$'000
Amounts due from related companies	197,433	80,530	65,788	197,433	91,813
Amounts due to related companies	167,961	236,339			

The balances are denominated in Renminbi and are unsecured, interest-free and have no fixed repayment term. Details of the relationship with related companies are set out in Note 45(b).

25. CONTRACT ASSETS

	2021	2020
	HK\$'000	HK\$'000
Machinery construction contracts	66,760	191,650

As at 1 January 2020, contract assets amounted to HK\$280,979,000.

The contract assets primarily relate to the Group's right to consideration for work completed and not billed because the rights are conditioned on the contract performance in the future. The contract assets are transferred to trade receivables when the rights become unconditional.

Relevant payment terms which impact on the amount of contract assets recognised are as follows:

Machinery construction contracts

The Group's machinery construction contracts include payment schedules which require stage payments over the construction period once certain specified milestones are reached. The Group requires certain customers to provide upfront deposits ranging from 10% to 30% of total contract sum as part of its credit risk management policies. The upfront deposits are transferred to the trade receivables when the rights become unconditional, which is typically at the time the Group achieves the contractual milestones.

The contracts also typically include a retention sum for 5% - 10% of the contract value. This amount is included in contract assets until the end of the retention period as the Group's entitlement to this final payment is conditional upon the satisfaction of the quality by the customers over a certain period as stipulated in the contract.

As at 31 December 2021, included in contract assets are retentions of HK\$8,895,000 (2020: HK\$21,025,000) which is expected to be realised beyond twelve months from the end of the reporting period. The Group classifies these contract assets as current assets because the Group expects to realise them in its normal operating cycle.

Upon disposal of Tianjin Tianduan, the Group derecognised contract assets of HK\$62,968,000.

For The Year Ended 31 December 2021

26. TRADE AND OTHER RECEIVABLES, DEPOSITS AND PREPAYMENTS

	notes	2021 HK\$'000	2020 HK\$'000
Trade receivables			
Trade receivables – exposure at default	(a), (b)	825,318	880,191
Trade receivables – gross		825,318	880,191
Less: allowance for credit losses	(b)	(137,379)	(188,032)
Trade receivables – net		687,939	692,159
Trade receivables backed by notes	(d)	435,892	594,478
Total trade receivables	(c)	1,123,831	1,286,637
Other receivables, deposits and prepayments	(f)	742,623	225,767

As at 1 January 2020, trade receivables (net of allowance) (including those backed by notes) from contracts with customers amounted to HK\$1,126,824,000.

notes:

(a) Various group companies have different credit policies which are dependent on the practice of the markets and the businesses in which they operate. In general, credit periods of (i) 30 days are granted to corporate customers of the Group's hotel business; (ii) 90 to 180 days are granted to customers in the electrical and mechanical segment; and (iii) 30 to 180 days are granted to customers in the pharmaceutical segment. No credit terms are granted to customers in the utilities segment. Receivables classified as fully performing are trade receivables (excluding those backed by notes) that are neither past due nor impaired and with no history of default payment.

Annual government supplemental income receivables do not have credit terms and the amounts are finalised by the TEDA Finance Bureau each financial year. Continuous settlements have been received by the Group over the years and the balance of which as at 31 December 2021 was HK\$406,951,000 (2020: HK\$254,055,000). The directors of the Company considered that these amounts have yet past due.

(b) As at 31 December 2021, included in the Group's trade receivables balance are debtors with aggregate net carrying amount of HK\$232,202,000 (2020: HK\$369,842,000) (excluding those backed by notes) which are past due as at the reporting date. Out of the past due balances, HK\$199,818,000 (2020: HK\$236,494,000) (excluding those backed by notes) has been past due 90 days or more and is not considered by the management of the Group as in default having considered the subsequent and historical repayment from these trade debtors. The Group does not hold any collateral over these balances.

Details of impairment assessment of trade and other receivables for the years ended 31 December 2021 and 2020 are set out in Note 43(b).

26. TRADE AND OTHER RECEIVABLES, DEPOSITS AND PREPAYMENTS

(Continued)

notes: (Continued)

(c) The ageing analysis of the Group's total trade receivables (net of allowance) is as follows:

	2021 HK\$'000	2020 HK\$'000
Within 30 days	592,400	473,975
31 to 90 days	150,210	188,934
91 to 180 days	167,691	320,062
181 to 365 days	126,081	152,751
Over 1 year	87,449	150,915
	1,123,831	1,286,637

- (d) As at 31 December 2021, total trade receivables backed by notes amounting to HK\$435,892,000 (2020: HK\$594,478,000) are with maturity period of less than one year.
 - As at 31 December 2021, trade receivables backed by notes with an aggregate carrying amount of HK\$126,615,000 (2020: HK\$75,672,000) were endorsed to suppliers on a full recourse basis. As the Group has not transferred the significant risks and rewards relating to these receivables, it continues to recognise the full carrying amount of the receivables and payables.
- (e) The carrying amounts of trade and other receivables approximate their fair values and they are mainly denominated in Renminbi. The maximum exposure to credit risk at the end of the reporting period is the carrying value of the receivables mentioned above. The Group has no significant concentration of credit risk.
- (f) Included in other receivables as at 31 December 2021 is a consideration receivable of approximately RMB357,014,000 (equivalent to approximately HK\$430,138,000) (2020: nil) payable to the Group by Tianjin Jinzhi and has been fully settled in March 2022. Details of which are set out in Note 8(a).

27. FINANCIAL ASSETS AT FAIR VALUE THROUGH PROFIT OR LOSS

	2021 HK\$'000	2020 HK\$'000
la vanta anta la la fau tra dina.		
Investments held for trading:	E 250	5 250
Listed shares in Hong Kong Listed shares in the PRC	5,359	5,359 13,081
Listed funds in the PRC	29,882 18,210	18,037
Unlisted funds in Hong Kong	39,226	237,206
Unlisted funds in the PRC	131,492	104,463
Unlisted trust funds in the PRC	176,878	216,100
	401,047	594,246
Market values of listed shares	35,241	18,440
Market values of listed funds	18,210	18,037

The above investments are denominated in Renminbi except for the listed shares in Hong Kong which are denominated in Hong Kong dollar and unlisted funds in Hong Kong which are denominated in United States dollar.

The fair values of all listed shares and listed funds are based on their current bid prices in active markets. The fair values of unlisted funds and unlisted trust funds are determined based on their redemption values quoted by the relevant investment trust or securities companies. Details of fair value measurement are referred to Note 43.

For The Year Ended 31 December 2021

28. STRUCTURED DEPOSITS

As at 31 December 2020, the Group placed with two licensed commercial banks in the PRC for principal-protected RMB-denominated structured deposits with maturity from 2 to 6 months after the end of the reporting period. The expected annual interest rate for the structured deposits was indicated from 1.6% to 4.4%, however, the actual interest to be received is uncertain until maturity. Such structured deposits were accounted for as financial assets at FVTPL under HKFRS 9. As at 31 December 2021, all structured deposits had been redeemed by the Group upon maturity.

29. ENTRUSTED DEPOSITS

As at 31 December 2021, the entrusted deposits were placed with four financial institutions (2020: seven financial institutions) in the PRC, with maturity from 2 to 17 months (2020: from 1 to 14 months) after the end of the reporting period. The deposits carry the expected rates of return ranging from 6.6% to 7.3% (2020: from 6.0% to 8.7%) per annum.

Contracts with maturity over one year confer the Group rights of early redemption at amortised cost, before the maturity date. Accordingly, those deposits were classified as current assets as at 31 December 2021 and 2020.

30. CASH AND CASH EQUIVALENTS/TIME DEPOSITS WITH MATURITY OVER THREE MONTHS/RESTRICTED BANK BALANCES

	2021 HK\$'000	2020 HK\$'000
Cook at banks and in hand	2 204 052	0.670.060
Cash at banks and in hand	3,204,953	3,673,362
Time deposits with maturity less than three months	786,632	651,440
Balances with other financial institutions	7,229	5,889
Cook and each equivalents	3,998,814	4,330,691
Cash and cash equivalents	• •	, ,
Time deposits with maturity over three months	2,844,265	2,115,271
Restricted bank balances (note)	118,993	140,570
	6,962,072	6,586,532

note: The restricted bank balances are pledged against the notes payables and short-term bank borrowings.

The carrying amounts of cash and cash equivalents, time deposits with maturity over three months and restricted bank balances approximate their fair values and they are mainly denominated in Renminbi.

31. SHARE CAPITAL

	Number of shares thousand	Value HK\$'000
Issued and fully paid ordinary shares with no par value: At 1 January 2020, 31 December 2020 and 2021	1,072,770	5,136,285

For the year ended 31 December 2021

32. RESERVES

				Share-			Fair value through other			
				based			comprehensive			
	Capital	General	Statutory	payments	Other	Exchange	income		Retained	
	reserve	reserve	reserves	reserve	reserves	reserve	reserve	Sub-total	earnings	Total
	HK\$'000	HK\$'000	HK\$'000	HK\$'000	HK\$'000	HK\$'000	HK\$'000	HK\$'000	HK\$'000	HK\$'000
		note (i)	note (i)		note (ii)		note (iii)		note (iv)	
At 1 January 2020	9.010	88,239	814,472	976	(1,531,646)	(51,982)	503,571	(167,360)	6,393,489	6,226,129
Profit for the year	-	-	-	-	-	(5./552)	-	-	294,478	294,478
Other comprehensive income (expenses)									,	,
for the year	_	_	_	_	_	692,384	(3,581)	688,803	_	688,803
Dividends (Note 12)	_	_	_	_	_	_	-	_	(83,461)	(83,461)
Disposal of a subsidiary (Note 8(b))	(9,774)	(61,715)	(92,049)	_	_	167,216	_	3,678	(3,678)	-
Transfer between reserves	-	_	31,656	_	_	_	_	31,656	(31,656)	_
Others	-	(576)	_	-	_	-	-	(576)	_	(576)
At 31 December 2020	(764)	25,948	754,079	976	(1,531,646)	807,618	499,990	556,201	6,569,172	7,125,373
Profit for the year	-	_	_	-	-	_	-	_	470,379	470,379
Other comprehensive income (expenses)										
for the year	-	-	-	-	-	244,842	(6,542)	238,300	-	238,300
Dividends (Note 12)	-	-	-	-	-	-	-	-	(88,289)	(88,289)
Disposal of subsidiaries (Note 8(a))	-	(61)	(26,478)	-	-	7,416	-	(19,123)	19,123	_
Transfer between reserves	16	297	39,600	-	-	-	-	39,913	(39,913)	-
Others (note (v))	17,159	(514)	-	-	-	-	-	16,645	-	16,645
At 31 December 2021	16,411	25,670	767,201	976	(1,531,646)	1,059,876	493,448	831,936	6,930,472	7,762,408

notes:

(i) General and statutory reserves are reserves required by the relevant PRC laws applicable to the Group's subsidiaries established in the PRC and cannot be used for distribution in the form of cash dividends.

According to the articles of association of each of the Group's subsidiaries established in the PRC, a percentage, as stated in the articles of association or as approved by the board of directors of the subsidiaries, of net profit as reported in the PRC statutory accounts must be appropriated to reserve fund and enterprise expansion reserve, both of which are classified under statutory reserves. The percentage of appropriation is determined at the discretion of the board of directors of the respective subsidiaries. The reserve fund can be used to set off accumulated losses whilst the enterprise expansion reserve can be used for expansion of production facilities or increase in capital.

- (ii) Other reserves mainly represented (a) reserves arising from reorganisation in prior years; (b) the merger reserve arising from acquisition of Thrive Leap Limited ("Thrive Leap") in 2015, being the difference between the consideration for the acquisition and the amount of share capital of Thrive Leap; and (c) reserve arising from assets restructuring of Tianjin Port in 2017.
- (iii) The FVTOCI reserve represents cumulative gains and losses arising on the revaluation of equity instruments at FVTOCI that have been recognised in other comprehensive income.
- (iv) Retained earnings arising from investments accounted for using the equity method amounted to HK\$1,694,160,000 (2020: HK\$1,462,230,000).
- (v) During the year ended 31 December 2021, the amount included in capital reserves mainly represented share of reserve of Research Institute as a result of changes in its interest in an associate.

For The Year Ended 31 December 2021

33. BANK BORROWINGS

		2021 HK\$'000	2020 HK\$'000
	-current		
	k borrowings		4 000 447
_ (Jnsecured	-	1,990,417
Curi	rent		
Bank	k borrowings		
	Secured	306,846	285,860
<u> </u>	Jnsecured	1,995,417	53,444
		2,302,263	339,304
Tota	l borrowings	2,302,263	2,329,721
notes			
a)	The maturity of bank borrowings is as follows:		
		2021 HK\$'000	2020 HK\$'000
	Bank borrowings: Within one year	2,302,263	339,304
	In the second year	-,,	1,990,417
		2,302,263	2,329,721
(b)	The carrying amounts of the borrowings are denominated in the following currencie	s:	
		2021	2020
		HK\$'000	HK\$'000
	Bank borrowings:		
	Renminbi	306,846	339,304
	Hong Kong dollar	1,995,417	1,990,417
		2,302,263	2,329,721
(c)	The range of annual interest rates is 1.72% to 5.66% (2020: 2.67% to 5.66% borrowings at the end of the reporting period are as follows:) and the annual effective in	terest rates of ban
		2021 %	2020
		,,	,,,
	Bank borrowings: Renminbi	4.61	4.83
	Hong Kong dollar	1.72	2.67

⁽d) The carrying amounts of all bank borrowings approximate their fair values.

⁽e) On 3 December 2019, the Company obtained a new term loan banking facility of HK\$2,000,000,000 for a period of 36 months commencing from the date of utilisation. On 9 December 2019, the term loan was drawn down to repay the prior term loan.

Fair value

34. DEFERRED TAXATION

	2021	2020
	HK\$'000	HK\$'000
Deferred tax assets	62,285	56,236
Deferred tax liabilities	(242,610)	(254,339)
Deferred tax liabilities, net	(180,325)	(198,103)

notes:

- (a) Under the PRC EIT Law, withholding tax is imposed on dividends declared in respect of profits earned by the subsidiaries in the PRC from 1 January 2008 onwards. Deferred taxation has not been provided in the consolidated financial statements in respect of temporary differences attributable to accumulated profits of the PRC subsidiaries amounting to HK\$1,429,198,000 (2020: HK\$1,270,055,000) as the Group is able to control the timing of the reversal of the temporary differences and it is probable that the temporary differences will not reverse in the foreseeable future.
- (b) The following are the major deferred tax (liabilities) assets recognised and movements thereon during the current and prior years:

	Accelerated depreciation HK\$'000	Revaluation of property HK\$'000	Provisions for impairment HK\$'000	Tax Iosses HK\$'000	Fair value adjustments on business combination HK\$'000	adjustment on equity instruments at fair value through other comprehensive income HK\$'000	Total HK\$'000
At 1 January 2020	(11,417)	(15,479)	7,957	50,671	(23,538)	(197,469)	(189,275)
Deferred tax (charged) credited to profit or loss	(329)	3,065	1,283	3,852	1,885	(101,400)	9,756
Deferred tax charged to other comprehensive income	(020)	-	- 1,200	- 0,002	- 1,000	(4,679)	(4,679)
Addition arising from capital reduction of an associate	_	_	3,054	_	_	(1,010)	3,054
Exchange differences	419	(3,791)	746	-	(1,407)	(12,926)	(16,959)
At 31 December 2020	(11,327)	(16,205)	13,040	54,523	(23,060)	(215,074)	(198,103)
Deferred tax (charged) credited to profit or loss	(5,067)	2,109	9,808	3,617	1,808	(1,504)	10,771
Deferred tax credited to other comprehensive income	_	_	_	-	-	775	775
Disposal of subsidiaries (Note 8(a))	(1,849)	-	(943)	-	16,139	-	13,347
Exchange differences	(29)	(994)	511	-	(283)	(6,320)	(7,115)
At 31 December 2021	(18,272)	(15,090)	22,416	58,140	(5,396)	(222,123)	(180,325)

For The Year Ended 31 December 2021

35. TRADE PAYABLES

	2021 HK\$'000	2020 HK\$'000
Trade payables Trade payables under supplier finance arrangements (note)	534,750 35,076	1,123,730 282,810
	569,826	1,406,540

note: These relate to trade payables in which the Group has issued notes to the relevant suppliers for future settlement trade payables. The Group continues to recognise these trade payables as the relevant banks are obliged to make payments only on due dates of the notes, under the same conditions as agreed with the suppliers without further extension.

The ageing analysis of the Group's trade and notes payables, based on invoice date, is as follows:

	2021 HK\$'000	2020 HK\$'000
Within 30 days	99,858	315,778
31 to 90 days	113,659	319,078
91 to 180 days	139,718	173,337
Over 180 days	216,591	598,347
	569,826	1,406,540

The carrying amounts of trade and notes payables approximate their fair values and are mainly denominated in Renminbi.

36. OTHER PAYABLES AND ACCRUALS

	2021	2020
	HK\$'000	HK\$'000
Accruals	727,682	520,871
Other payables	575,364	537,708
	1,303,046	1,058,579

37. CONTRACT LIABILITIES

	2021 HK\$'000	2020 HK\$'000
Provision of utilities and other related supporting facilities	749,842	800,138
Machinery construction contracts	129,349	591,804
Sale of pharmaceutical products	12,978	18,649
Others	5,015	416
	897,184	1,411,007

As at 1 January 2020, contract liabilities amounted to HK\$1,341,568,000.

The amounts recognised related to carried-forward contract liabilities are as follows:

	Provision of utilities and other supporting facilities		Machinery construction contracts		Sale of pharmaceutical products	
	2021	2020	2021	2020	2021	2020
	HK\$'000	HK\$'000	HK\$'000	HK\$'000	HK\$'000	HK\$'000
Amount recognised that was included in the contract liability balance at the beginning of						
the year	133,893	310,248	411,961	388,800	18,649	24,219

No revenue recognised in the current year was related to performance obligations that were satisfied in prior years.

Provision of utilities and other related supporting facilities

The Group requests the customers an upfront payment before supply of heat and thermal power which will give rise to contract liabilities at the beginning of each heating period. The contract balances relate to instances where the utilities are prepaid and will be consumed over the heating period by the customers. The Group expects to realise them within three months from the end of the reporting period.

As at 31 December 2021, included in the contract liabilities are receipt in advance of HK\$749,842,000 (2020: HK\$800,138,000) from provision of utilities and other related supporting facilities. The Group receives a lump sum payment before providing other related supporting facilities including maintenance of pipelines and network to residential customers. This would give rise to contract liabilities that would be amortised over their estimated useful life of 20 years.

For The Year Ended 31 December 2021

37. CONTRACT LIABILITIES (Continued)

Machinery construction contracts

When the Group receives a deposit before the production activity commences, this will give rise to contract liabilities at the start of a contract, until the revenue recognised on the relevant contract exceeds the amount of the deposit. The Group typically receives a 10% to 30% deposit on acceptance of manufacturing orders. The Group classifies these contract liabilities as current because the Group expects to realise them in its normal operating cycle.

Sale of pharmaceutical products

The Group requests certain customers an advance payment before the delivery of pharmaceutical products. The Group expects to realise them within one year from the end of the reporting period.

38. LEASE LIABILITIES

Lease liabilities payables:

	2021	2020
	HK\$'000	HK\$'000
Within one year	4,500	7,258
Within a period of more than one year but not more than two years	2,381	4,224
Within a period of more than two years but not more than five years	3,748	4,194
Within a period of more than five years	2,780	3,968
	13,409	19,644
Less: Amount due for settlement with 12 months shown		
under current liabilities	(4,500)	(7,258)
Amount due for settlement after 12 months shown under		
non-current liabilities	8,909	12,386

The lease liabilities were measured at the present value of the lease payments that are not yet paid at a discount rate of 4.35% (2020: 4.35%) per annum.

39. OPERATING LEASES

The Group as lessors

As at 31 December 2021, all of the properties held for rental purposes have committed lessees for 1 to 7 years (2020: 1 to 8 years) respectively.

Undiscounted lease payments receivables on leases are as follows:

	2021	2020
	HK\$'000	HK\$'000
Within one year	5,677	8,405
In the second year	5,677	5,515
In the third year	5,677	5,515
In the fourth year	5,677	5,515
In the fifth year	5,677	5,515
After five years	11,355	16,546
	39,740	47,011

40. CAPITAL COMMITMENTS

	2021	2020
	HK\$'000	HK\$'000
Contracted but not provided for in respect of		
- Additions to property, plant and equipment	141,517	146,381

41. PLEDGE OF ASSETS

At the end of the reporting period, restricted bank balances, land use rights and buildings of HK\$118,993,000, HK\$68,836,000 and HK\$339,875,000 (2020: HK\$140,570,000, HK\$68,455,000 and HK\$338,067,000), respectively, were pledged to financial institutions by the Group to secure general banking facilities.

42. NOTES TO THE CONSOLIDATED STATEMENT OF CASH FLOWS

Reconciliation of profit before tax to net cash (used in) generated from operations:

	2021 HK\$'000	2020 HK\$'000
	000 000	404.000
Profit before tax from continuing operations Loss before tax from presses and mechanical equipment business	680,996 (54,540)	461,662 (84,496)
A discontinuo and a figure	626,456	377,166
Adjustments for: Share of net profit of associates and joint ventures accounted for		
using the equity method	(555,655)	(505,760)
Finance costs	48,977	70,814
Finance lease interest income	(8,893)	(5,334)
Interest income	(261,453)	(195,015)
Depreciation	223,115	215,481
Amortisation	263	2,939
Gain on disposal of a subsidiary (Note 8(b))	_	(33,422)
Gain on capital reduction of an associate	-	(15,708)
Impairment losses on intangible assets	-	5,406
Impairment losses on property, plant and equipment	-	73,675
Allowance for (reversal of) impairment losses		
- Trade receivables	26,548	132,342
- Contract assets	14,880	17,022
- Other receivables	(590)	(13,355)
Net exchange gains	(22,516)	(44,758)
Dividend income from equity instruments at fair value through other		
comprehensive income	(6,136)	(2,103)
Net loss (gain) on disposal/written off of property, plant and equipment	637	(435)
Unrealised gain on financial assets at fair value through profit or loss	(36,724)	(6,728)
Decrease in fair value of investment properties	2,422	12,261
Operating cash flows before movements in working capital	51,331	84,488
Changes in working capital:		
Inventories	(170,649)	136,292
Finance lease receivables	(80,394)	325,521
Trade receivables	(57,456)	(219,205)
Other receivables, deposits and prepayments	(123,748)	239,696
Financial assets at fair value through profit or loss	240,161	(117,697)
Trade payables	(382,620)	238,505
Other payables and accruals	218,820	(217,644)
Amount due from/to related companies	(187,047)	(158,300)
Contract assets	50,778	84,652
Contract liabilities	182,870	(15,722)
Cash (used in) generated from operations	(257,954)	380,586

43. FINANCIAL RISK MANAGEMENT

The categories of financial instruments of the Group are as follows:

	2021 HK\$'000	2020 HK\$'000
Financial assets		
Financial assets mandatorily required to be measured at FVTPL		
 Held-for-trading 	401,047	594,246
- Others	702,016	1,295,724
	1,103,063	1,889,970
Financial assets at amortised cost	9,107,670	8,161,290
Equity instruments designated at FVTOCI	1,859,691	1,791,755
Financial liabilities		
Amortised cost	3,587,269	4,408,711

Financial risk factors

The Group's activities expose it to a variety of financial risks: market risk (including foreign exchange risk, price risk and interest rate risk), credit and counterparty risk and liquidity risk. The Group's financial risk management focuses on the unpredictability of financial markets and seeks to minimise potential adverse effects on the Group's financial performance by actively managing debt level and cash flow in order to maintain a strong financial position and minimising refinancing and liquidity risks by attaining healthy debt repayment capacity, appropriate maturity profile and availability of banking facilities. The Group adheres to a policy of financial prudence and did not use any derivative financial instruments during the year.

(a) Market risk

(i) Foreign exchange risk

The actual foreign exchange risk faced by the Group is primarily with respect to bank balances and deposits, financial assets at FVTPL and borrowings made by the Group which are denominated in currencies (mainly Hong Kong dollar) other than the functional currency of the relevant group entities (collectively the "Non-Functional Currency Items").

The Group has foreign currency sales in its electrical and mechanical business segment and foreign currency investments in funds, which have exposure to foreign exchange risk. Other than that, the principal subsidiaries of the Group operate in the PRC with almost all of their transactions settled in Renminbi and did not have significant exposure to foreign exchange risk during both years.

At 31 December 2021, with all other variables held constant, if Hong Kong dollar had weakened/ strengthened against Renminbi by 5% (2020: 5%), the Group's profit for the year would have been favourably/unfavourably impacted by HK\$42,545,000 (2020: HK\$46,827,000) as a result of the translation of the Non-Functional Currency Items. The sensitivity analysis includes only external outstanding relevant foreign currency denominated monetary items, and except for US\$ as the directors of the Company consider that the Group's exposure to US\$ is insignificant on the ground that HK\$ is pegged to US\$.

For The Year Ended 31 December 2021

43. FINANCIAL RISK MANAGEMENT (Continued)

Financial risk factors (Continued)

(a) Market risk (Continued)

(ii) Price risk

The Group is exposed to equity securities price risk because the Group's investments in listed shares, listed funds, unlisted trust funds and unlisted funds are classified on the consolidated statement of financial position as equity instruments at FVTOCI and financial assets at FVTPL specified in Notes 19 and 27, respectively. The Group is not exposed to commodity price risk.

To manage its price risk arising from investments in equity securities, the Group diversifies its portfolio and invests in relatively low-risk funds. If the prices of the respective equity securities had been 10% (2020: 10%) higher/lower, the Group's profit and other comprehensive income for the year would increase/decrease by HK\$26,735,000 (2020: HK\$26,376,000) and HK\$138,698,000 (2020: HK\$132,736,000), respectively.

(iii) Interest rate risk

Other than the structured deposits, entrusted deposits and bank balances and deposits specified in Notes 28, 29 and 30, respectively, the Group has no other significant assets bearing interest.

The Group is exposed to cash flow interest rate risk due to the fluctuation of the prevailing market interest rates on its bank balances and deposits.

The Group's interest rate risk is mainly arising from bank borrowings (the "Interest Bearing Liabilities") set out in Note 33. Borrowings issued at variable rates expose the Group to cash flow interest rate risk. Borrowings at fixed rates expose the Group to fair value interest rate risk. The Group's policy is to maintain a balanced portfolio of borrowings subject to variable and fixed interest rates. The Group also analyses its interest rate exposure periodically by considering refinancing, renewal of existing positions and alternative financing. The Group's Interest Bearing Liabilities include bank borrowings of HK\$1,995,417,000 (2020: HK\$1,990,417,000) at variable rates and HK\$306,846,000 (2020: HK\$339,304,000) at fixed rates.

If interest rates had been 50 basis points (2020: 50 basis points) higher/lower for Hong Kong dollar-denominated borrowings at variable rates and with all other variables held constant, the Group's profit for the year ended 31 December 2021 would decrease/increase by HK\$8,331,000 (2020: HK\$8,310,000).

If interest rates had been 25 basis points (2020: 25 basis points) higher/lower for Hong Kong dollar-denominated bank balances and deposits and with all other variables held constant, the Group's profit for the year would increase/decrease by HK\$1,601,000 (2020: HK\$1,841,000); if interest rates had been 25 basis points (2020: 25 basis points) higher/lower for Renminbi-denominated bank balances and deposits and with all other variables held constant, the Group's profit for the year would increase/decrease by HK\$12,778,000 (2020: HK\$12,065,000).

The Group has not used any interest rate swaps to hedge its exposure to interest rate risk.

For the year ended 31 December 2021

43. FINANCIAL RISK MANAGEMENT (Continued)

Financial risk factors (Continued)

(b) Credit and counterparty risk and impairment assessment

Credit risk refers to the risk that the Group's counterparties default on their contractual obligations resulting in financial losses to the Group. The Group's credit risk exposures are primarily attributable to amounts due from investments accounted for using the equity method, amount due from ultimate holding company, amounts due from related companies, contract assets, finance lease receivables, trade and other receivables, restricted bank balances, time deposits with maturity over three months and bank balances. The Group does not hold any collateral or other credit enhancements to cover its credit risks associated with its financial assets and contract assets, except that the credit risks associated with finance lease receivables is mitigated because they are secured over machinery leased and are guaranteed by the related parties of the debtors as set out in Note 20 and settlement of certain trade receivables are backed by notes issued by reputable financial institutions.

Trade receivables and contract assets arising from contracts with customers

In order to minimise the credit risk in relation to trade receivables and contract assets, the management has delegated a team responsible for determination of credit limits, credit approvals and other monitoring procedures to ensure that follow-up action is taken to recover overdue debts. Before accepting any new customer, the Group uses an internal credit analysis to assess the potential customer's credit quality and defines credit limits by customer. In addition, the Group performs impairment assessment under ECL model on balances of trade receivables (excluding those backed by notes) and contract assets collectively based on provision matrix. Besides, a significant portion of the Group's trade receivables backed by notes are arranged with state-owned banks in the PRC. The credit risks on these notes are limited because the counterparties are banks with high credit ratings assigned by international credit-rating agencies.

Finance lease receivables, other receivables and amounts due from investments accounted for using the equity method/ultimate holding company/related companies

The Group assessed the ECL for its finance lease receivables, other receivables and amounts due from investments accounted for using the equity method/ultimate holding company/related companies individually based on past due information which, in the opinion of the directors of the Company, have no significant increase in credit risk since initial recognition. ECL is estimated based on historical observed default rates over the expected life of receivables and is adjusted for forward-looking estimates.

The Group reviews the recoverable amount of each individual receivable at the end of each reporting period to ensure that adequate impairment losses are made for irrecoverable amounts. As at 31 December 2021, the amounts of impairment losses made for these balances were insignificant and a reversal of impairment losses of HK\$590,000 (2020: a reversal of ECL of HK\$13,355,000) on other receivables was recognised upon settlement in full of the relevant other receivables.

For The Year Ended 31 December 2021

43. FINANCIAL RISK MANAGEMENT (Continued)

Financial risk factors (Continued)

(b) Credit and counterparty risk and impairment assessment (Continued)

Restricted bank balances, time deposits with maturity over three months and bank balances

A significant portion of the Group's bank balances and time deposits are placed with state-owned banks in the PRC. The credit risks on these bank balances and time deposits are limited because the counterparties are banks with high credit ratings assigned by international credit-rating agencies.

The Group's internal credit risk grading assessment comprises the following categories:

Internal credit rating	Description	Trade receivables/ contract assets	Other financial assets
Low risk	The counterparty has a low risk of default and does not have any past-due amounts	Lifetime ECL – not credit-impaired	12-month ECL
Watch list	Debtor frequently repays after due dates but usually settle in full	Lifetime ECL – not credit-impaired	12-month ECL
Doubtful	There have been significant increases in credit risk since initial recognition through information developed internally or external resources	Lifetime ECL – not credit-impaired	Lifetime ECL – not credit-impaired
Loss	There is evidence indicating the asset is credit-impaired	Lifetime ECL – credit-impaired	Lifetime ECL – credit-impaired
Write-off	There is evidence indicating that the debtor is in severe financial difficulty and the Group has no realistic prospect of recovery	Amount is written off	Amount is written off

43. FINANCIAL RISK MANAGEMENT (Continued)

Financial risk factors (Continued)

(b) Credit and counterparty risk and impairment assessment (Continued)

The tables below detail the credit risk exposures of the Group's financial assets at amortised cost and contract assets which are subject to ECL assessment:

2021	Notes	External credit rating	Internal credit rating	12-month or lifetime expected credit losses	Gross carrying amount HK\$'000
Financial assets at amortised cost					
Amounts due from investments accounted for using the equity method	23	N/A	(note a)	12-month ECL	14,602
Amount due from ultimate holding company	23	N/A	(note a)	12-month ECL	181
Amounts due from related companies	24	N/A	(note a)	12-month ECL	197,433
Restricted bank balances	30	AA+ to AAA	N/A	12-month ECL	118,993
Time deposits with maturity over three months	30	AA+ to AAA	N/A	12-month ECL	2,844,265
Bank balances	30	AA+ to AAA	N/A	12-month ECL	3,998,814
Finance lease receivables	20	N/A	(note a)	12-month ECL	220,049
Other receivables	26	N/A	(note a)	12-month ECL	233,343
Trade receivables backed by notes	26	A to AAA	N/A	12-month ECL	435,892
Trade receivables excluding those backed by notes	26	N/A	(note b)	Lifetime ECL (provision matrix)	690,342
				Credit-impaired	134,976
Other item					
Contract assets	25	N/A	(note b)	Lifetime ECL (provision matrix)	67,422 77,954
				Credit-impaired	

For The Year Ended 31 December 2021

43. FINANCIAL RISK MANAGEMENT (Continued)

Financial risk factors (Continued)

(b) Credit and counterparty risk and impairment assessment (Continued)

The tables below detail the credit risk exposures of the Group's financial assets at amortised cost and contract assets which are subject to ECL assessment: - continued

		External		12-month or	Gross
		credit	Internal	lifetime expected	carrying
2020	Notes	rating	credit rating	credit losses	amount
					HK\$'000
Financial assets at amortised cost					
Amounts due from investments accounted for using the equity method	23	N/A	(note a)	12-month ECL	12,715
Amount due from ultimate holding company	23	N/A	(note a)	12-month ECL	235
Amounts due from related companies	24	N/A	(note a)	12-month ECL	80,530
Restricted bank balances	30	AA+ to AAA	N/A	12-month ECL	140,570
Time deposits with maturity over three months	30	AA+ to AAA	N/A	12-month ECL	2,115,271
Bank balances	30	AA+ to AAA	N/A	12-month ECL	4,330,691
Finance lease receivables	20	N/A	(note a)	12-month ECL	125,297
Other receivables	26	N/A	(note a)	12-month ECL	44,695
Trade receivables backed by notes	26	A to AAA	N/A	12-month ECL	594,478
Trade receivables excluding those backed	26	N/A	(note b)	Lifetime ECL	701,740
by notes				(provision matrix)	
				Credit-impaired	178,451
Other item					
Contract assets	25	N/A	(note b)	Lifetime ECL (provision matrix)	195,079
				Credit-impaired	99,122

notes:

⁽a) For the purposes of internal credit risk management, the Group uses past due information to assess whether credit risk has increased significantly since initial recognition. As at 31 December 2021 and 2020, the Group considers that the ECL for these balances are not significant since these balances are either not past due or without fixed repayment terms.

⁽b) For trade receivables (excluding those backed by notes) and contract assets, the Group has applied the simplified approach in HKFRS 9 to measure the loss allowance at lifetime ECL. Except for credit-impaired balances, the Group determines the ECL on these items by using a provision matrix, grouped by past due status.

43. FINANCIAL RISK MANAGEMENT (Continued)

Financial risk factors (Continued)

(b) Credit and counterparty risk and impairment assessment (Continued)

As part of the Group's credit risk management, the Group uses provision matrix to calculate ECL for trade receivables (excluding those backed by notes) and contract assets collectively. The provision rates are based on the comparable default and recovery data from international credit-rating agencies and adjusted for forward-looking estimates that is reasonable and supportable without undue costs or effort. The following table provides information about the exposure to credit risk for trade receivables (excluding those backed by notes) and contract assets which are assessed based on provision matrix as at 31 December 2021 within lifetime ECL (not credit-impaired). Debtors of trade receivables (excluding those backed by notes) and contract assets are credit-impaired with gross carrying amounts of HK\$212,930,000 (2020: HK\$277,573,000) as at 31 December 2021 were assessed individually. No debtors with significant long outstanding balances are noted as at 31 December 2021 and 2020.

Gross carrying amount

	At 31 December 2021			
	Average	Trade receivables (excluding those	Contract	
	loss rate	backed by notes)	assets	
		HK\$'000	HK\$'000	
Operating segment				
Utilities – water and heat and thermal power	0.02% - 0.04%	488,605	_	
Pharmaceutical	0.60% - 4.93%	174,087	_	
Hotel	6.78%	2,259	_	
Electrical and mechanical	1.13%	25,391	67,422	
	111070		01,122	
		690,342	67,422	
		At 31 December 2020		
		Trade receivables		
	Average	(excluding those	Contract	
	loss rate	backed by notes)	assets	
		HK\$'000	HK\$'000	
On susting a sum out				
Operating segment	0.100/ 0.070/	070 705		
Utilities – water and heat and thermal power	0.16% - 0.67%	378,785	_	
Pharmaceutical	2.20% - 5.93%	161,962	_	
Hotel	13.48%	2,283	-	
Electrical and mechanical	2.20% - 5.93%	158,710	195,079	
		701,740	195,079	

The grouping is regularly reviewed by management to ensure relevant information about specific debtors is updated.

For The Year Ended 31 December 2021

43. FINANCIAL RISK MANAGEMENT (Continued)

Financial risk factors (Continued)

(b) Credit and counterparty risk and impairment assessment (Continued)

Gross carrying amount (Continued)

The following table shows the movement in lifetime ECL that has been recognised for trade receivables (excluding those backed by notes) under the simplified approach.

	Lifetime ECL (not credit- impaired) HK\$'000	Lifetime ECL (credit- impaired) HK\$'000	Total HK\$'000
As at 1 January 2020	9,953	22,575	32,528
Impairment losses (reversed) recognised	(809)	133,151	132,342
- Others	_	13,130	13,130
- Exchange adjustments	437	9,595	10,032
As at 31 December 2020	9,581	178,451	188,032
- Impairment losses (reversed) recognised	(3,661)	30,209	26,548
- Disposal of subsidiaries	(3,170)	(76,400)	(79,570)
- Exchange adjustments	(347)	2,716	2,369
As at 31 December 2021	2,403	134,976	137,379

43. FINANCIAL RISK MANAGEMENT (Continued)

Financial risk factors (Continued)

(b) Credit and counterparty risk and impairment assessment (Continued)

Gross carrying amount (Continued)

The following table shows the movement in lifetime ECL that has been recognised for contract assets under the simplified approach.

	Lifetime ECL (not credit- impaired) HK\$'000	Lifetime ECL (credit- impaired) HK\$'000	Total HK\$'000
As at 1 January 2020	7,931	71,550	79,481
 Impairment losses (reversed) recognised 	(4,744)	21,766	17,022
- Exchange adjustments	242	5,806	6,048
As at 31 December 2020	3,429	99,122	102,551
- Impairment losses (reversed) recognised	(1,812)	16,692	14,880
- Disposal of subsidiaries	(2,365)	(39,230)	(41,595)
- Exchange adjustments	1,410	1,370	2,780
As at 31 December 2021	662	77,954	78,616

The Group writes off a trade receivable (excluding those backed by notes) when there is information indicating that the debtor is in severe financial difficulty and there is no realistic prospect of recovery, e.g. when the debtor has been placed under liquidation or has entered into bankruptcy proceedings, or when the trade receivables (excluding those backed by notes) are over two years past due, whichever occurs earlier.

The Group has policies in place to ensure that provision of services are made to customers with an appropriate credit history and the Group performs periodic credit evaluations of its customers. According to the Group's historical experience, the irrecoverable trade receivables (excluding those backed by notes) do not exceed the recorded allowances and the directors of the Company are of the opinion that adequate ECL provision for trade receivables (excluding those backed by notes) has been made in the consolidated financial statements.

For The Year Ended 31 December 2021

43. FINANCIAL RISK MANAGEMENT (Continued)

Financial risk factors (Continued)

(b) Credit and counterparty risk and impairment assessment (Continued)

Gross carrying amount (Continued)

For the Group's electrical and mechanical business which involves a long production cycle, there are policies in place to ensure the production process is consistent with the contracted schedule. The provisions of services are made to customers with appropriate credit history and periodic credit evaluations of customers are performed. The aggregate net carrying amount of the relevant trade receivables (excluding those backed by notes) and contract assets of electrical and mechanical business that are subject to credit risk amounting to HK\$25,138,000 and HK\$66,760,000 respectively (2020: HK\$156,018,000 and HK\$191,650,000, respectively) as at 31 December 2021. The directors of the Company are of the opinion that adequate ECL provision for uncollectible trade receivables (excluding those backed by notes) and contract assets have been made in the consolidated financial statements.

As at 31 December 2021, 64% (2020: 67%) of the Group's financial assets were bank deposits and entrusted deposits (2020: bank deposits, structured deposits and entrusted deposits), which were placed with state-owned banks and other financial institutions in the PRC. For utilities business, except for an amount of HK\$407 million (2020: HK\$254 million), all government supplemental income from the TEDA Finance Bureau had been received as at 31 December 2021 and 2020 respectively. The residential, commercial and industrial customers in utilities segment demonstrated good credit quality in general as residential customers settled in cash while there are established relationships with key commercial and industrial customers with long business track record. For trade receivables (excluding those backed by notes) arising from Tianfa Equipment, a subsidiary in the electrical and mechanical segment, around 28% (2020: 23%) are receivable from top 5 customers. In view that the management of electrical and mechanical business has established relationships with a wide base of customers, the directors of the Company consider that the concentration risk is not significant.

(c) Liquidity risk

The Group adopts prudent liquidity risk management which includes maintaining sufficient bank balances and cash and having funding through an adequate amount of committed credit facilities. The Group aims to maintain flexibility in funding by keeping committed credit lines available.

Management monitors rolling forecasts of the Group's liquidity reserve comprising undrawn borrowing facility and cash and cash equivalents on the basis of expected cash flows.

As at 31 December 2021, the Group had cash and cash equivalents of approximately HK\$3,999 million (2020: HK\$4,331 million), bank borrowings of approximately HK\$2,302 million (2020: HK\$2,330 million) and lease liabilities of approximately HK\$13 million (2020: HK\$20 million), respectively.

43. FINANCIAL RISK MANAGEMENT (Continued)

Financial risk factors (Continued)

(c) Liquidity risk (Continued)

The table below analyses the Group's financial liabilities that will be settled in relevant time bands based on the remaining period at the end of the reporting period to the contractual maturity date. The amounts disclosed in the table are the contractual undiscounted cash flows which include principal and interest. To the extent that interest rates are floating rate, the undiscounted amount is derived from interest rate at the end of the reporting period.

	On demand	Between	Between		Total	
	or less than	1 and 2	3 and 5		undiscounted	Carrying
	1 year	years	years	5 years	cash flows	amounts
	HK\$'000	HK\$'000	HK\$'000	HK\$'000	HK\$'000	HK\$'000
At 31 December 2021						
Bank borrowings	2,341,807	_	_	_	2,341,807	2,302,263
Amounts due to related companies	167,961	_	-	-	167,961	167,961
Trade payables and other payables	1,117,045	-	-	-	1,117,045	1,117,045
	3,626,813	-	-	-	3,626,813	3,587,269
Lease liabilities	4,500	3,072	4,400	2,934	14,906	13,409
At 31 December 2020						
Bank borrowings	400,389	2,040,213	_	-	2,440,602	2,329,721
Amounts due to related companies	236,339	-	_	-	236,339	236,339
Trade payables and other payables	1,842,651	_	-	_	1,842,651	1,842,651
	2,479,379	2,040,213	_	_	4,519,592	4,408,711
Lease liabilities	7,258	5,649	4,274	4,276	21,457	19,644

Capital risk management

The Group's objectives when managing capital are to safeguard the Group's ability to continue as a going concern in order to provide returns for stakeholders and benefits for other stakeholders and to maintain an optimal capital structure to reduce the cost of capital. Total capital is calculated as equity attributable to the owners of the Company as shown in the consolidated statement of financial position.

In order to maintain or adjust the capital structure, the Group may adjust the amount of dividends paid to shareholders, return capital to shareholders, issue new shares or sell assets to reduce debt.

The Group monitors capital on the basis of the net gearing ratio. Net gearing ratio is calculated as net debt divided by equity attributable to the owners of the Company. Net debt is calculated as bank borrowings and lease liabilities (including current and non-current portions as shown in the consolidated statement of financial position) less total cash and bank deposits. During the current year, the Group's policy, which was unchanged from prior year, was to maintain a net gearing ratio of not more than 40%.

For The Year Ended 31 December 2021

43. FINANCIAL RISK MANAGEMENT (Continued)

Capital risk management (Continued)

At the end of the reporting period, the Group had a net cash position.

	2021	2020
	HK\$'000	HK\$'000
Total cash and bank deposits	6,962,072	6,586,532
Less: bank borrowings	(2,302,263)	(2,329,721)
Less: Lease liabilities	(13,409)	(19,644)
Net cash	4,646,400	4,237,167
Shareholders' funds	12,898,693	12,261,658
Net gearing position	Net cash	Net cash

Fair value measurements of financial instruments

For financial reporting purposes, fair value measurements are categorised into Level 1, 2 or 3 based on the degree to which the inputs to the fair value measurements are observable and the significance of the inputs to the fair value measurement in its entirety, which are described as follows:

- Level 1 inputs are quoted prices (unadjusted) in active markets for identical assets or liabilities that the entity can access at the measurement date;
- Level 2 inputs are inputs, other than quoted prices included within Level 1, that are observable for the asset or liability, either directly (i.e. as prices) or indirectly (i.e. derived from prices); and
- Level 3 inputs are unobservable inputs for the asset or liability that are not based on observable market data (i.e. unobservable inputs).

In estimating the fair value of an asset or a liability, the Group uses market-observable data to the extent they are available. Where Level 1 inputs are not available, the Group engages third party qualified valuers to perform the valuation. Management of the Group works closely with the qualified external valuers to establish the appropriate valuation techniques and inputs to perform the valuation.

43. FINANCIAL RISK MANAGEMENT (Continued)

Fair value measurements of financial instruments (Continued)

Fair value of the Group's financial assets that are measured at fair value on a recurring basis

Some of the Group's financial assets are measured at fair value at the end of each reporting period. The following table gives information about how the fair values of these financial assets are determined (in particular, the valuation technique(s) and inputs used), as well as the level of the fair value hierarchy into which the fair value measurements are categorised (Levels 1 to 3) based on the degree to which the inputs to the fair value measurements is observable.

Financial assets	Fair val 31 December 2021 HK\$'000	lue as at 31 December 2020 HK\$'000	Fair value hierarchy	Valuation technique(s) and key inputs	Significant unobservable input(s)	Relationship of unobservable inputs to fair value
Equity instruments at fair value through other comprehensive income						
listed equity securitiesunlisted equity securities	108,439	87,882	Level 1	Quoted bid price in active markets	N/A	N/A
– a private company in the PRC	1,632,378	1,577,191	Level 3	Dividend yield model which uses expected maintainable dividend income and market dividend yield	Dividend yield of 1.03% (2020: 0.93%) (note (i))	An increase in the dividend yield would result in a decrease in fair value, and vice versa
- other unlisted equity securities	118,874	126,682	Level 3	Market approach which uses enterprise multiples of comparable companies and a marketability discount	Marketability discount of 6.94% – 13.47% (2020: 8.97% – 9.74%) (note (ii))	An increase in the marketability discount would result in a decrease in fair value, and vice versa
	1,859,691	1,791,755				
Financial assets at fair value through profit or loss						
- listed equity securities	35,241	18,440	Level 1	Quoted bid price in active markets	N/A	N/A
- listed funds	18,210	18,037	Level 1	Quoted bid price in active markets	N/A	N/A
- unlisted funds	170,718	341,669	Level 2	Redemption value quoted by the relevant investment fund with reference to the underlying assets (mainly listed securities) of the fund	N/A	N/A
- unlisted trust funds	176,878	216,100	Level 2	Redemption value quoted by banks or financial institutions with reference to the underlying assets (mainly listed securities and government bonds) of the trust fund	N/A	N/A
- structured deposits	-	119,952	Level 2	Redemption value quoted by banks with reference to the expected return of the underlying assets	N/A	N/A
- entrusted deposits	702,016	1,175,772	Level 2	Redemption value quoted by financial institutions with reference to the expected return of the underlying assets	N/A	N/A
	1,103,063	1,889,970				

For The Year Ended 31 December 2021

43. FINANCIAL RISK MANAGEMENT (Continued)

Fair value measurements of financial instruments (Continued)

Fair value of the Group's financial assets that are measured at fair value on a recurring basis (Continued)

- (i) As at 31 December 2021, a 1% increase in the dividend yield holding all other variables constant would decrease the carrying amount of the unlisted equity securities by HK\$15,928,000 (2020: HK\$14,790,000) and a 1% decrease in the dividend yield holding all other variables constant would increase the carrying amount of the unlisted equity securities by HK\$16,251,000 (2020: HK\$15,089,000).
- (ii) As at 31 December 2021, a 5% increase/decrease in the marketability discount holding all other variables constant would decrease/increase the carrying amount of the unlisted equity securities by HK\$458,000 (2020: HK\$530,000).

Reconciliation of Level 3 fair value measurements of financial assets

	Unlisted equity securities HK\$'000
At 1 January 2020	1,584,923
Addition	844
Fair value change recognised as other comprehensive income (note)	15,546
Exchange differences	102,560
At 31 December 2020	1,703,873
Fair value change recognised as other comprehensive expenses (note)	(901)
Exchange differences	48,280
At 31 December 2021	1,751,252

note: Included in other comprehensive income for the year ended 31 December 2021 is an other comprehensive expense of HK\$901,000 (other comprehensive income in 2020: HK\$15,546,000) relating to unlisted equity securities classified as equity instruments at FVTOCI held at the end of the current reporting period and is reported as changes of "FVTOCI reserve".

There were no transfers among Levels 1, 2 and 3 in both years.

Fair value of the Group's financial assets and financial liabilities that are measured at fair value on a non-recurring basis

The directors of the Company consider that the carrying amounts of trade and other receivables, finance lease receivables, restricted bank balances, time deposits with maturity over three months, cash and cash equivalents, trade and other payables, short-term bank borrowings and balances with investments accounted for using the equity method, ultimate holding company and related companies that are recorded at amortised cost in the consolidated financial statements approximate their fair values due to the short-term maturities of these assets and liabilities.

The fair values of the financial assets and financial liabilities recorded at amortised cost have been determined in accordance with generally accepted pricing models based on a discounted cash flow analysis.

The fair values of long-term bank borrowings are estimated using the expected future contractual payments discounted at current market interest rates available to similar financial instruments and approximate their carrying amounts.

44. RECONCILIATION OF LIABILITIES ARISING FROM FINANCING ACTIVITIES

The table below details changes in the Group's liabilities arising from financing activities, including both cash and non-cash changes. Liabilities arising from financing activities are those for which cash flows were, or future cash flows will be, classified in the Group's consolidated statement of cash flows as cash flows from financing activities.

	Lease liabilities HK\$'000	Dividend payables HK\$'000	Bank borrowings HK\$'000	Total HK\$'000
At 1 January 2020	12,248	_	2,356,644	2,368,892
Financing cash flows	(8,581)	(134,902)	(52,784)	(196,267)
Inception of leases	14,516	_	_	14,516
Interest expenses recognised	326	_	_	326
Dividend declared	_	134,902	_	134,902
Foreign exchange translation	1,135	_	25,861	26,996
At 31 December 2020	19,644	-	2,329,721	2,349,365
Financing cash flows	(7,396)	(108,707)	(41,800)	(157,903)
Inception of leases	552	-	-	552
Interest expenses recognised	364	-	-	364
Dividend declared	_	108,707	-	108,707
Foreign exchange translation	245	_	14,342	14,587
At 31 December 2021	13,409	-	2,302,263	2,315,672

45. RELATED PARTY TRANSACTIONS

(a) Connected persons

On 14 March 2016, the Company entered into a master sales agreement (the "Master Sales Agreement") with Tianjin Pharmaceutical in relation to the sales of various chemical drug products and pharmaceutical printing and packaging products by the Group to the Tianjin Pharmaceutical and its subsidiaries (the "Tianjin Pharmaceutical Group") for a term commencing from 1 May 2016 and up to 31 December 2018. On 6 December 2018, the Master Sales Agreement is renewed from 1 January 2019 up to 31 December 2021. As Tianjin Pharmaceutical is an associate of an intermediate controlling shareholder of the Company and hence a connected person of the Company under the Listing Rules, therefore the entering into of the Master Sales Agreement and the transactions contemplated thereunder constituted continuing connected transactions of the Company under the Listing Rules.

For the year ended 31 December 2021, the total sales amount by the Group to the Tianjin Pharmaceutical Group under the Master Sales Agreement was RMB58,916,000 (equivalent to HK\$70,984,000) (2020: RMB62,946,000 (equivalent to HK\$70,805,000)).

For The Year Ended 31 December 2021

45. RELATED PARTY TRANSACTIONS (Continued)

(a) Connected persons (Continued)

On 19 January 2021, the Company and Tianjin Pharmaceutical entered into an entrusted manufacturing and processing master agreement ("**Entrusted Processing Master Agreement**"), pursuant to which members of the Tianjin Pharmaceutical Group may entrust members of the Group with the manufacturing, processing and carrying out of other related work of certain drugs under the Drug Marketing Authorisation Holder System (藥品上市許可持有人制度). The Entrusted Processing Master Agreement is for a term commencing from 19 January 2021 to 31 December 2021.

For the year ended 31 December 2021, the total sales amount by the Group to the Tianjin Pharmaceutical Group under the Entrusted Processing Master Agreement was RMB11,784,000 (equivalent to HK\$14,198,000) (2020: nil).

(b) Related parties

The Group is controlled by Tsinlien, which owned 62.81% (2020: 62.81%) of the Company's ordinary shares as at 31 December 2021. The remaining 37.19% (2020: 37.19%) of the Company's ordinary shares are widely held.

Tsinlien is a state-owned enterprise and ultimately controlled by the Tianjin Municipal People's Government of the PRC. In accordance with HKAS 24 (Revised) "Related Party Disclosures", entities directly or indirectly controlled, jointly controlled or significantly influenced by the PRC government are defined as related parties of the Group. On that basis, related parties include Tsinlien, its subsidiaries and associates, other state-owned enterprises and their subsidiaries directly or indirectly controlled by the PRC government, and other entities and corporations in which the Company is able to exercise joint control or significant influence, and key management personnel of the Company and Tsinlien as well as their close family members.

For the years ended 31 December 2021 and 2020, except for the government supplemental income granted by the TEDA Finance Bureau to the utilities business (Note 4), the Group's significant transactions with other entities that are controlled, jointly controlled or significantly influenced by the PRC government (the "Other Government-Related Entities") mainly include majority of its cash at banks and time deposits in banks and the corresponding interest income and part of sales and purchases of goods and services (such as purchase of utilities including electricity and water and sales of pharmaceutical products which constituted the majority of the Group's purchases and sales). The price and other terms of such transactions are set out in the agreements governing these transactions or as mutually agreed, as appropriate.

45. RELATED PARTY TRANSACTIONS (Continued)

(b) Related parties (Continued)

Apart from the above-mentioned transactions with the Other Government-Related Entities, the connected transactions and the related party transactions and balances during the year ended 31 December 2021 set out in Notes 20, 23, 24 and 26, the following is a summary of the significant related party transactions carried out in the normal course of the Group's business:

(i) Transactions with related companies of the Group

		2021	2020
	notes	HK\$'000	HK\$'000
Interest expense (Note 7)	(i)	-	363
Short-term lease expenses for plants, pipelines			
and networks	(ii)	26,393	31,529
Purchase of goods	(i)	7,156	6,229
Provision of services	(i)	14,198	_
Purchase of steam and thermal power	(iii)	1,132,541	831,248
Sales of goods	(i)	155,386	94,751
Finance lease interest income	(i)	4,746	3,337

notes:

- (i) The related parties are entities controlled by Tianjin Pharmaceutical, entities controlled by non-controlling interests of the Company's non-wholly owned subsidiaries and an investment accounted for using the equity method. Balances with related companies are set out in Notes 20, 23 and 24.
- (ii) The amount mainly represents the leasing fees paid by the Group to Tianjin TEDA Water Industry Co. Ltd. (天津泰達水業有限公司) and Tianjin TEDA Heat & Power Energy Management Co. Ltd. (天津泰達熱電能源管理有限公司) for leasing of water transmission pipelines as well as heat and power networks and related facilities for utilities supply business in TEDA, respectively. Both companies are the wholly-owned subsidiaries of Tianjin TEDA Investment Holding Co., Ltd. (天津泰達投資控股有限公司) ("TEDA Holding"), which subsequently become an intermediate shareholder in April 2021, and therefore is a connected person of the Group. The total amount of these pre-existing continuing transactions subsequently become connected was HK\$16,559,000.
- (iii) This mainly represents the purchase of steam and thermal power from Tianjin TEDA Energy Development Co., Ltd. (天津泰達能源發展有限公司) and Guohua Energy Development (Tianjin) Co., Ltd. (國華能源發展(天津)有限公司) for heat and thermal power supply business in TEDA. Both companies are the wholly-owned subsidiaries of TEDA Holding, which subsequently become an intermediate shareholder in April 2021, and therefore is a connected person of the Group. The total amount of these pre-existing continuing transactions subsequently become connected was HK\$563,266,000.

(ii) Key management compensation

	2021	2020
	HK\$'000	HK\$'000
Fees	-	_
Salaries, share-based payment expense and other emoluments	4,713	4,742
Retirement benefits scheme contribution	36	36
	4,749	4,778

The emoluments of certain executive directors and senior management were borne by respective intermediate shareholders for both years.

For The Year Ended 31 December 2021

46. PRINCIPAL SUBSIDIARIES

Details of the principal subsidiaries as at 31 December 2021 and 2020 are set out below:

			Percentage							
Name	Principal activities	Registered capital/issued and paid up capital	Effective interest attributable to the Group %	2021 Held by the Company %	Held by subsidiaries %	Effective interest attributable to the Group %	2020 Held by the Company %	Held by subsidiaries %		
Established and operating in the PRC Tianjin Lisheng Pharmaceutical Co., Ltd. ("Lisheng") 天津力生製藥股份有限公司	Investment holding and manufacture and sale of chemical drugs	RMB182,454,992	34.41	-	51.36	34.41	-	51.36		
Tianjin Yiyao Printing Co., Ltd. ^{^^} 天津宜藥印務有限公司	Investment holding and design, manufacture and printing for pharmaceutical packaging and sale of other paper-based packaging materials	RMB39,450,000	43.55	-	65	43.55	-	65		
Tianjin Tai Kang Investment Co., Ltd. ("Tianjin Tai Kang") [*]) 天津泰康投資有限公司	Investment holding	RMB1,030,269,383	82.74	82.74	-	82.74	82.74	-		
Tianjin Development Assets Management Co., Ltd.* 天津發展資產管理有限公司	Investment holding	RMB838,239,651	100	100	-	100	100	-		
Tianjin TEDA Tsinlien Water Supply Co., Ltd.^ 天津泰達津聯自來水有限公司	Supply of water	RMB163,512,339	91.41	-	91.41	91.41	-	91.41		
Tianjin TEDA Tsinlien Heat & Power Co., Ltd.^ 天津泰達津聯熱電有限公司	Supply of steam and thermal power	RMB262,948,258	90.94	-	90.94	90.94	-	90.94		
Tianjin Tianduan Press Co., Ltd. (" Tianjin Tianduan ")\" (Note 8(a)) 天津市天銀壓力機有限公司	Manufacture and sale of presses and mechanical equipment	RMB50,776,070	N/A	N/A	N/A	64.91	-	78.45		
Tianjin Tianfa Heavy Machinery & Hydro Power Equipment Manufacture Co., Ltd. (" Tianfa Equipment ") ^(^) 天津市天發重型水電設備製造有限公司	Manufacture and sale of hydroelectric equipment and large scale pump unit	RMB838,405,377	82.74	-	100	82.74	-	100		
Benefo Financial Leasing Co., Ltd. (" Benefo Financial ") [®] 百利融資租賃有限公司	Operation of finance leasing business	RMB200,000,000	82.74	-	100	N/A	N/A	N/A		
Incorporated in the Cayman Islands and operating in Hong Kong										
Thrive Leap Limited ("Thrive Leap")	Investment holding	US\$10,000	67	-	67	67	-	67		
Incorporated in the British Virgin Islands and operating in Hong Kong										
Dynamic Infrastructure Limited Leadport Holdings Limited	Investment holding Investment holding	US\$5 US\$1	100 100	100 100	-	100 100	100 100	-		
Incorporated and operating in Hong Kong Tsinlien Reality Limited	Operation of Countries hu Marriott	HK\$200,000	100		100	100		100		
津聯置業有限公司	Operation of Courtyard by Marriott Hong Kong	HV9500'000	100		100	100		100		
Godia Holdings Limited 富聰控股有限公司	Investment holding	HK\$15	100	-	100	100	-	100		

For the year ended 31 December 202

46. PRINCIPAL SUBSIDIARIES (Continued)

note: None of the subsidiaries had issued any debt securities at the end of the year or at any time during the year.

- * Wholly-foreign owned enterprise
- ^ Sino-foreign equity joint venture
- Listed on the Shenzhen Stock Exchange with limited liability
- ^^ Limited liability company
- On 14 October 2020, a capital reduction was conducted by the other shareholder within Benefo Financial that made it became a subsidiary of the Group since then. At the date of the capital reduction, Benefo Financial's net asset position was approximately RMB249 million, which mainly represented finance lease receivables of RMB385 million, bank balances and cash of RMB248 million and capital reduction payable of RMB339 million. Included in the profit for the year ended 31 December 2020 was approximately HK\$6 million attributable to the additional business generated by Benefo Financial. Had the capital reduction of Benefo Financial been completed on 1 January 2020, the profit for the year ended 31 December 2020 would have been approximately HK\$354 million. The proforma information is for illustrative purposes only and is not necessarily an indication of the results of operations of the Group that actually would have been achieved had the capital reduction been completed on 1 January 2020, nor is it intended to be a projection of future results.

Composition of the Group

At the end of the reporting period, the Company has 28 (2020: 30) other subsidiaries that are not material to the Group. To give details of other subsidiaries would, in the opinion of the directors, result in particulars of excessive length. A majority of these subsidiaries operate in Hong Kong.

Details of non-wholly owned subsidiaries that have material non-controlling interests

The table below shows details of non-wholly owned subsidiaries of the Group that have material non-controlling interests:

Name of subsidiary	Proportion of ownership interest and voting rights he Place of establishment and principal place of business interests			Profit alloc non-cont intere	rolling	Accumulated non-controlling interests	
		2021 %	2020 %	2021 HK\$'000	2020 HK\$'000	2021 HK\$'000	2020 HK\$'000
Tianjin Tai Kang Thrive Leap Group (as defined below)	The PRC Cayman Islands/Hong Kong	17.26 33	17.26 33	35,282 85,295	11,713 (7,178)	718,102 4,199,871	746,015 3,974,775
Other individual immaterial subsidiaries with non-controlling interests				2,011	2,710	58,992	58,333
				122,588	7,245	4,976,965	4,779,123

Summarised financial information in respect of Tianjin Tai Kang and Thrive Leap and its subsidiaries ("Thrive Leap Group") is set out below. The summarised financial information below represents amounts before intragroup eliminations.

For The Year Ended 31 December 2021

46. PRINCIPAL SUBSIDIARIES (Continued)

Details of non-wholly owned subsidiaries that have material non-controlling interests (Continued)

Tianjin Tai Kang

	At 31 December 2021 HK\$'000	At 31 December 2020 HK\$'000
Current assets	2,602,109	3,383,266
Non-current assets	1,602,012	1,925,845
Current liabilities	(842,313)	(2,154,343)
Non-current liabilities	(8,133)	(28,145)
Equity attributable to owners of the Company	2,635,574	2,380,608
Non-controlling interests	718,101	746,015
	Year ended 31 December 2021 HK\$'000	Year ended 31 December 2020 HK\$'000
Revenue	809,792	1,037,327
Share of net profit of associates and joint ventures accounted for using the equity method	354,530	341,635
Profit for the year Other comprehensive income for the year	223,772 28,256	150,087 176,572
Total comprehensive income for the year	252,028	326,659
Profit for the year attributable to non-controlling interests	35,282	11,713
Total comprehensive (expense) income for the year attributable to non-controlling interests	(16,369)	56,334
Net cash (outflow) inflow from operating activities Net cash inflow from investing activities Net cash (outflow) inflow from financing activities	(234,124) 212,526 (51,666)	28,133 194,498 17,534
Net cash (outflow) inflow	(73,264)	240,165

46. PRINCIPAL SUBSIDIARIES (Continued)

Details of non-wholly owned subsidiaries that have material non-controlling interests (Continued)

Thrive Leap Group

	At 31 December 2021 HK\$'000	At 31 December 2020 HK\$'000
Current assets	3,818,933	3,567,707
Non-current assets	4,387,525	4,214,923
Current liabilities	(831,388)	(750,052)
Non-current liabilities	(231,245)	(221,152)
Equity attributable to owners of the Company	2,957,763	2,836,651
Non-controlling interests	4,186,062	3,974,775
	Year ended 31 December 2021 HK\$'000	Year ended 31 December 2020 HK\$'000
Revenue	1,464,421	1,408,930
Share of net (loss) profit of associates and joint ventures accounted for using the equity method	(35,173)	4,828
Profit (loss) for the year Other comprehensive income for the year	109,343 209,995	(31,135) 414,803
Total comprehensive income for the year	319,338	383,668
Profit (loss) for the year attributable to non-controlling interests of Thrive Leap Group	85,295	(7,178)
Total comprehensive income for the year attributable to non-controlling interests	214,047	233,823
Dividends paid to non-controlling interests	10,552	29,948
Net cash inflow from operating activities Net cash outflow from investing activities Net cash outflow from financing activities	48,667 (428,026) (10,552)	112,835 (123,268) (144,255)
Net cash outflow	(389,911)	(154,688)

For The Year Ended 31 December 2021

47. PRINCIPAL ASSOCIATES

Associates

		Percentage						
			2021				2020	
			Effective			Effective		
		Registered capital/	interest			interest		
		issued and	attributable	Held by the	Held by	attributable	Held by the	Held by
Name	Principal activities	paid up capital	to the Group	Company	subsidiaries	to the Group	Company	subsidiaries
			%	%	%	%	%	%
Established and operating in the PRC								
Otis Elevator (China) Investment Company Limited (" Otis China ") 奥的斯電梯(中國)投資有限公司	Manufacturing and selling of elevators and escalators	US\$79,625,000	16.55	-	20	16.55	-	20
Tianjin Institute of Pharmaceutical Research Co. Ltd. ("Research Institute") 天津藥物研究院有限公司	Investment holding and research and development of new medicine technology and new products	RMB72,881,000	23.45	-	35	23.45	-	35
Tianjin TEDA Electric Power Co., Ltd. (" TEDA Power")^ 天津泰達電力有限公司	Supply of electricity	RMB1,100,164,686	47.09	-	47.09	47.09	-	47.09
Incorporated in the Cayman Islands, operating in and listed in Hong Kong Tianjin Port Development Holdings Limited ("Tianjin Port") 于 天津港發展控股有限公司	Provision of port services	HK\$615,800,000	21	-	21	21	-	21

note: All English names of associates established in the PRC are included for identification purpose only.

48. APPROVAL OF THE CONSOLIDATED FINANCIAL STATEMENTS

The consolidated financial statements were approved by the board of directors of the Company on 30 March 2022.

[^] Sino-foreign equity joint venture

Listed on the Main Board of the Stock Exchange

49. STATEMENT OF FINANCIAL POSITION OF THE COMPANY

	Note	2021 HK\$'000	2020 HK\$'000
			<u> </u>
ASSETS			
Non-current assets			
Property, plant and equipment		4,695	11,335
Investment properties		112,103	119,596
Interests in subsidiaries		3,973,174	3,859,924
Advances to subsidiaries		6,353,033	6,221,846
		10,443,005	10,212,701
Current assets			
Amount due from ultimate holding company		481	235
Other receivables, deposits and prepayments		2,926	2,712
Cash and cash equivalents		718,637	821,310
		722,044	824,257
Total assets		11,165,049	11,036,958
		11,100,010	, 0 0 0 , 0 0 0
EQUITY			
Owners of the Company			
Share capital		5,136,285	5,136,285
Reserves	50	1,797,756	1,708,262
Total equity		6,934,041	6,844,547

For The Year Ended 31 December 2021

49. STATEMENT OF FINANCIAL POSITION OF THE COMPANY (Continued)

	2021 HK\$'000	2020 HK\$'000
LIABILITIES		
Non-current liabilities		
Bank borrowings	-	1,990,417
Amounts due to subsidiaries	2,199,569	2,159,842
Deferred tax liabilities	3,519	3,419
Lease liability	138	4,162
	2,203,226	4,157,840
Current liabilities		
Bank borrowings	1,995,417	-
Accruals	27,926	27,435
Lease liability	4,439	7,136
	2,027,782	34,571
Total liabilities	4,231,008	4,192,411
Total equity and liabilities	11,165,049	11,036,958
Net current (liabilities) assets	(1,305,738)	789,686
Total assets less current liabilities	9,137,267	11,002,387

The Company's statement of financial position was approved and authorised for issue by the board of directors of the Company on 30 March 2022 and are signed on its behalf by:

Wang Gang
DIRECTOR

Li Xiaoguang *DIRECTOR*

50. RESERVES OF THE COMPANY

	Exchange reserve HK\$'000	Retained earnings HK\$'000	Total HK\$'000
	004.004	050 507	4 500 404
At 1 January 2020	861,924	658,507	1,520,431
Loss for the year	_	(142,983)	(142,983)
Other comprehensive income for the year	414,275	-	414,275
Dividends		(83,461)	(83,461)
At 01 December 2000	4 070 400	400.000	4 700 000
At 31 December 2020	1,276,199	432,063	1,708,262
Loss for the year	-	(21,425)	(21,425)
Other comprehensive income for the year	199,208	-	199,208
Dividends	-	(88,289)	(88,289)
At 31 December 2021	1,475,407	322,349	1,797,756

At 31 December 2021, the aggregate amount of reserves available for distribution to shareholders of the Company was HK\$322,349,000 (2020: HK\$432,063,000).

Financial Summary

	2017 HK\$'000	2018 HK\$'000	2019 HK\$'000	2020 HK\$'000	2021 HK\$'000
Results Revenue	4,517,607	5,391,500	4,549,058	2,960,187	3,540,957
rievende	4,017,007	0,091,000	4,043,000	2,300,107	0,040,001
Operating profit (loss) less finance costs Share of net profit of associates and joint ventures	108,209	557,227	207,615	(44,098)	125,341
accounted for using the equity method	425,060	318,872	363,420	505,760	555,655
Profit before tax	533,269	876,099	571,035	461,662	680,996
Tax expense	(32,219)	(86,630)	(61,891)	(76,461)	(41,717)
Profit for the year from continuing operations Profit for the year from electricity business	501,050 77,441	789,469 84,179	509,144 134,646	385,201 -	639,279 -
Loss for the year from presses and mechanical equipment business	_	_	_	(83,478)	(46,312)
Profit for the year	578,491	873,648	643,790	301,723	592,967
Attributable to:					
Owners of the Company	488,837	471,931	461,441	294,478	470,379
Non-controlling interests	89,654	401,717	182,349	7,245	122,588
	578,491	873,648	643,790	301,723	592,967
Dividends	98,373	83,783	86,250	83,461	88,289
Assets and liabilities					
Total assets	22,605,644	23,001,454	22,556,153	23,879,408	23,457,987
Total liabilities	7,858,454	6,900,621	6,664,341	6,838,627	5,582,329
Total equity	14,747,190	16,100,833	15,891,812	17,040,781	17,875,658

note: The results of presses and mechanical equipment business prior to 2020 have not been reclassified.